# Transport Topics

For-Hire Carriers 2005

# Accelerate Profits.

We aren't suggesting speeding on the road.

However, optimizing business processes will make a major impact to your bottom line.

Knowing which freight is the most profitable for your company, knowing the going market rates, matching drivers best-fitted to each assignment, maximizing asset utilization, taking the best routes, and minimizing cost on fuel are all proven ways to increase revenue and decrease cost.

The faster and more efficient the load moves through the system, the higher the margin per day.

The faster and more efficient you deliver, the faster you profit.


IDSC specializes in planning and execution software solutions to accelerate business.

#### **Accelerate Profits.**

To find out how to accelerate your company's profits, call us at 877-671-0045 or visit idscnet.com.



# EXTRA! EXTRA!



America's 100 Largest

For-Hire Carriers & Private Carriers

For additional copies, call: **1-800-517-7370** 

# Congratulations to this year's TT100.



# BNSF Railway is pulling for the TT100 and the many other large and small motor carriers that deliver America's goods.

We're proud to partner with such fine companies – delivering the capacity, consistency and overall value that enables them to meet their customers' needs. By partnering with BNSF, motor carriers can maximize their resources, putting less wear and tear on equipment, keeping drivers closer to home and giving customers seamless supply chain solutions – the kind of solutions that lift carriers into the TT100.





# Largest For-Hire Carriers Expand and Diversify

By Daniel P. Bearth Senior Features Writer

٦ tymied by a shortage of drivers and seeing strong demand for freight shipping, the nation's largest for-hire carriers found new ways to expand and diversify their businesses over the past year.

A number of longhaul truckload carriers shifted their focus to shorter lanes and beefed up driver-friendly dedicated contract carriage operations.

"Shorthaul is a bigger market and it's growing faster," said John Smith, president of CRST International, Cedar Rapids, Iowa, which launched a regional truckload operation out of Indianapolis in June called CRST Premier Transport.

Similarly, U.S. Xpress Enterprises, a longhaul truckload carrier in Chattanooga, Tenn., switched 1,300 tractors, nearly a fourth of its fleet, to dedicated routes. The contract carriage business generated \$135 million or about 13% of total 2004 revenue.

Regional truckload carriers also found new markets for their services. Phoenixbased Knight Transportation, for instance, started a refrigerated division, while refrigerated carrier Marten Transport set up an intermodal service, each with the idea of doing more business with existing cus-



Old Dominion Freight Line added 429 tractors and 1,638 trailers to its fleet, made a corporate acquisition and increased its revenue by 23.4%.



Driving team Ed and Betty Ewing drive through Iowa for CRST International. The truckload carrier expanded its work in regional lanes in June.

tomers by expanding their portfolio of

Mergers and acquisitions continued to reshape the industry's landscape and the withdrawal of capacity in some markets the Northeast in particular — created

growth opportunities for some carriers. Yellow Roadway wasted no time putting its stamp on its newly acquired regional LTL operations after completing the purchase of Chicago-based USF Corp. in

The company closed USF Dugan on July 8 and divided up its territory among

(See CARRIERS, p. 4)

# Shippers Opting for Dedicated Service During Tight Capacity

tions provide.

product and their employees."

Industry officials said dedicated

trucking grew dramatically in the

early 1990s when shippers sought

the service that dedicated opera-

Ryder System, J.B. Hunt Trans-

port Services and Schneider

National long have had dedicated

operations, and carrier executives

said smaller fleets have copied

their success, devising efficient,

continuous-move networks craft-

By John D. Schulz Special to Transport Topics

edicated contract carriage is hot. Shippers said they want it to get reliability and assurances during a tight-capacity

Drivers prefer dedicated because their schedules are more predictable, their miles are virtually guaranteed and they are home on a regular basis.

And motor carriers like it because it improves equipment utilization and helps alleviate the chronic driver shortage that

Whether you are talking about drivers, equipment, payroll every aspect of managing trucking operations — is what [our] Special Services Division does," said Overnite Corp. spokesman Ira Rosenfeld, adding that the use of dedicated carriage "gives shippers the time and money to concentrate on their

plagues the industry.

ed to reduce empty "deadhead" Retailers, especially big-box stores, have always been active in dedicated trucking, which also appeals to any operation requiring specialized equipment, such as refrigerated or flatbed trailers, offi-

A potential customer for dedicated is one that is currently paying minimum charges in a shorthaul environment, fleet representatives said. If a shipper is paying a oneway fee, carriers say often that minimum charge is enough to pay for a truck's roundtrip.

"Our bread and butter in dedicated always has been retail and consumer products, paper products and inbound to manufacturing, says Gordon Hale, vice president of dedicated operations for Schneider

But Hale said there are other factors contributing to the growth of dedicated, which is the fastestgrowing sector at Schneider. Those major factors are:

■ Capacity shortage. Dedicated locks in capacity and has competitive or lower costs in many instances. Folks who haven't been involved in dedicated are interested in it because of capacity

 $\blacksquare$  Customer growth. When shippers grow to have enough lane

(See SHIPPERS, p.6)

**TRANSPORT TOPICS 100** 

The 2005 listing of the largest for-hire carriers has some important additions, reflecting the growing size and diversity of freight transportation suppliers.

hook up with motor carriers

for truckload and 7.8% for

**New Approach on Drivers** Hispanic workers seeking better jobs are starting to

in need of drivers.

**TT 100 Sector Report** Business boomed across all for-hire sectors in 2004, ranging from 15.7%

refrigerated carriers.

**25 Alphabetical Index** 

#### **Acknowledgements** and Sources

The 2005 TRANSPORT TOPICS 100 is a special project of TT Publishing Group that features financial and operating information on the largest for-hire freight carriers in the United States and Canada. Information was compiled from annual reports of publicly owned companies and from telephone interviews with executives of privately owned carriers.

Senior Features Writer Daniel P. Bearth was the project coordinator with assistance from research intern Sam Antony and editorial assistant Artelia Covington. The design is by Patrick Donlon, assistant director of art and production.



A J.B. Hunt tractor makes a dedicated run for PPG Industries. Hunt's contract carriage unit grew 13.2% in 2004 to \$760 million.

## Largest Carriers Grew in '04 By Adapting to Market Challenges

(Continued from p. 3)

other former USF regional carriers, a move that Yellow Roadway Chairman Bill Zollars said would "provide improved service to customers while increasing network efficiencies among the regional companies."

USF had shut down its Northeast regional LTL unit, USF Red Star, during 2004, a move that went a long way toward eliminating excess capacity in the Northeast. It also bolstered the business of regional competitors, such as New England Motor Freight and Pitt Ohio Express.

"I have been in this industry my entire professional life and have never seen such an outstanding operating environment."

> Russ Gerdin Heartland Express

Estes Express Lines, Richmond, Va., broke the billion-dollar revenue mark and Old Dominion Freight Line, Thomasville, N.C., saw its revenue climb 23.4% in 2004 as both carriers expanded their geographic reach and added density to existing freight networks.

Tank truck carriers experienced a dramatic turnaround in 2004 after years of stiff competition and retrenchment by fleets.

"Business is strong," said an executive for Groendyke Transport in Enid, Okla. "We've added 202 trucks since last year and this year we'll add 50 more."

Bulk Transporter magazine, which reviewed results for 96 bulk carriers, said revenue and operating ratios improved significantly in 2004.

"This was the first time in two decades that no tank truck carrier reported an operating ratio in excess of 99%," the magazine reported in its May 1 edition.

Even so, the magazine said, "it will take a few more years like 2004 to fully restore the economic health of the industry."

Operating ratio, trucking's standard for measuring profitability, means expenses as a percentage of revenue.

Household goods carriers also experienced exceptionally strong demand for their services because of a boom in residential and commercial construction.

Atlas World Group saw its revenue jump 12.3% to \$860 million in 2004, with much of the increase coming in its specialized transportation unit that

hauls store fixtures, trade show exhibits, furniture and other high-value cargoes, said a spokesman for Atlas in Evansville, Ind.

Demand for moving services started to pick up in 2003 after several slow years and surged last year, partly because of pentup demand, said Carl Walter, vice president of marketing for UniGroup Inc., Fenton, Mo., the parent of United Van Lines and Mayflower Transit.

"We expect it to be very good this summer as well," Walter said.

Revenue for Cardinal Logistics Management, a dedicated contract carrier specializing in store delivery, grew by 32.3% — the highest rate among all TT 100 for-hire carriers — largely because of additional contracts with kitchen cabinet makers KraftMaid and Mill's Pride.

Despite sharply higher prices for fuel, nearly all for-hire carriers reported stronger earnings in 2004 and many executives said

# At Whiting, are developed into



It just makes good sense to buy quality.

And when you specify Whiting...you buy quality.

#### For-Hire Carriers

they were taking advantage of current market conditions to boost spending on equipment and technology. They said they were laying the groundwork for future growth by expanding their service areas and adding new services, such as freight brokerage and warehousing.

"I have been in this industry my entire professional life and have never seen such an outstanding operating environment," said Russ Gerdin, chairman of Heartland Express, according to stock analyst John Larkin of Legg Mason Wood Walker.

Several companies took steps to combine trucking and logistics activities to better satisfy specialized shipper requirements.

Executives at CNF Inc., for instance, combined services of Con-Way Transportation Services with Menlo Worldwide, the company's third-party logistics subsidiary, in an effort to eliminate duplication and share expertise.

CNF President Douglas Stotlar said the realignment, along with recent executive appointments, was intended to move the company from its traditional holding company model to an operating

organization.
"It's important that our strategic direction be focused on providing our customers with great service and innovative products in freight transportation, logistics and supply-chain management," he said.

A new division called Menlo Automotive Group, for instance, would focus on supply chain and logistics needs of the global automotive industry, Stotlar said.

John Ross, president of general freight carrier Milan Express, said he sees a new market for local pickup and delivery for

retailers, such as Lowe's Home Improvement Warehouse, and in providing crossdocking and product storage services for manufacturers and distributors.

There's a whole market out there of less than 200 miles," he said. "For drivers, it's a cross between truckload and LTL and they are home every night. We think we can grow that business as much as we want. It's huge,' said Ross.

Another expansion came at Averitt Express, which launched a marketing campaign to demonstrate its capabilities that go beyond LTL work and include material sequencing and inventory management.

Ground-based expedited carriage grew as air freight carriers beefed up their capabilities for

Industry consultant Satish Jindel said expedited is becoming more commonplace and probably would grow faster than overall transportation.

More than half of U.S. domestic overnight air shipments moved less than 350 miles to market, while 36% of all volume moved within a 150-mile radius, according to a survey by the Colography Group of Atlanta. As for ground parcel deliveries, more than 58% were made within 350 miles.

The Colography survey was based on interviews with 41,000 transport and logistics decisionmakers who control more than 75% of U.S. expedited cargo shipping activity.

The trend towards shorter lengths of haul continues apace, with even air freight services traditionally used to move products over long distances being affected," said Ted Sherck, Colography's president. "The large percentage of overnight deliveries made before noon shows the 'need for speed,' or faster transit times, is more critical than ever.

"Buyers of overnight air services find compelling value in enhanced delivery velocity, and they will pay a premium to have goods in hand as quickly as possible.

Given the challenges of recruiting and retaining drivers, many fleets have focused on expanding capacity by using more independent drivers, or owner-operators.

Landstar System is a prominent player in what is becoming known as "asset-light" transportation services.


Bruce Mills, president of Dallas & Mavis Specialized Carrier, said the number of tractors supplied by owner-operators has increased to 1,225 from 825 when he joined the company in

"We have three kinds of drivers," Mills said. About onethird are solo operators, onethird are leased to independent agents and the remaining drivers are employees of small fleets.

"Our role is to be a good business partner," Mills said. "We're the back room. We provide a platform for truck operators to work. The driver shortage is out there all the time.

"It's a long-term challenge to our industry. With this model, if we make owner-operators successful, we can be successful."

# **Good Ideas** Quality Products.



### Whiting #77 Lock

Heavy-duty cam lock allows one hand operation. Easily accommodates padlock or car seal. E-Coated in our own manufacturing facility, the largest of its kind, devoted exclusively to the manufacture of Whiting Quality Doors for the transportation industry.





**GENERAL OFFICES:** 113 Cedar Street Akron, New York 14001 Phone: (716) 542-5427 Fax: (716) 542-5947

311 W. Valley Blvd. Phone: (909) 877-0120 Fax: (909) 877-9180

Web site: Visit the most informative site In the trucking industry at www.whitingdoor.com E-mail address: Info@whitingdoor.com

QUALITY DOORS FOR THE TRANSPORTATION INDUSTRY

- CargoSaver
- ColdSaver
- Sea-Lok® Swing Doors Hingeless Truss



 CargoGuard Single Wall Aluminum





# Shippers Investigate Dedicated Carriage to Guarantee Transport

(Continued from p. 3)

density to support a continuousmove fleet, dedicated can provide better service, guaranteed capacity and lower cost.

■ Bundling. Dedicated is often bundled with other services that bring it into new markets. Those services include third-party operations, intermodal and crossdocking. What bundling does is make dedicated part of a total transport

"My personal view is, in order to be effective, a dedicated provider needs to talk about entire supply chain management and how product moves from raw materials to final distribution," said David Bouchard, senior vice president of high tech and consumer industries for Ryder System. "Dedicated is a tool, a subset of a greater transportation application. It's that holistic view that brings about that most cost-effective value.

"We don't sell dedicated for the sake of dedicated," Bouchard said. "We sell it as part of the total transportation solution."

As an example of how integrated bundling can offer savings, Hale

said Schneider recently hauled freight for a customer a short distance to Atlanta and then used intermodal to ship it to the West Coast. When the customer had a service issue out of Memphis, Tenn., and into the Carolinas, Schneider shifted the initial movement to Memphis and then went on the rail westbound.

"We shifted their outbound to



A Cardinal Logistics driver does dedicated contract carriage work for KraftMaid Cabinetry.

the West Coast and intermodal through Memphis," Hale explained. "Because we could offer dedicated and intermodal, we were able to solve their service problem on the Memphis-to-Carolinas lane. Because Schneider National could offer both, we could solve the problem. We're seeing the marrying up of that with each of the services to benefit customers."

Helping to promote growth of dedicated carriage is a trend toward collaboration among shippers, that link with one another to create a joint dedicated fleet. Those collaborations are more common as fuel prices reach new records and carriers increase their minimum charges for one-way services, especially on shorthaul lanes.

Dedicated carriage from ocean ports to inland transloading facilities or crossdocks is another growing trend. Such dedicated operation was once concentrated at Los Angeles and Long Beach, Calif., but as congestion grows along the West Coast, dedicated has spread nationwide to Texas Gulf Ports and the East Coast, Hale said.

Ryder reported dedicated contract carriage revenue of \$506.2 million in 2004 out of total annual corporate revenue of \$5.15 billion. Although Ryder's dedicated revenue contracted by 1.7% from 2003, managers said they expect growth this year. Furthermore, Ryder officials said some of its dedicated carriage is reported under supply chain solutions for accounting purposes.

"Certainly capacity in truckload business has dried up as the economy has gotten better," Bouchard said. "There are a lot of lucrative lanes opening up. Dedicated contract carriage is a sweet spot for companies needing special handling. At the end of the day, service is still a critical element."

Schneider's Hale said large dedicated operations work well when shippers use national fleets making deliveries on ad-hoc basis with no set pattern.

For example, he said Schneider recently set up a large 200-driver dedicated operation east of the Mississippi River for a large consumer products company that recently made a number of acquisitions. Although Hale would not identify the customer, he said that company is now enjoying a 5% cost reduction and an increase in on-time performance to 99.3% from 98.3%.

# "Thanks to Eaton® VORAD® Our Accident Liability Is Down About 50%."




Sensors, positioned at the front and side of the vehicle, warn against potential hazards.

### Eaton VORAD Collision Warning System.

Today, all 1,000 of Maverick's power units are equipped with the VORAD Collision Warning System. As a three-time winner of the Liberty Mutual Gold Award for safety, the company is a firm believer in the value of VORAD. Because VORAD not only helps you avoid accidents, it helps you reduce liability if they do occur. Says Maverick's Dean Newell: "VORAD's accident reconstruction feature has likely saved us many thousands of dollars based on the evidence provided."

Calculate how much VORAD could save you at www.vorad.com/bottomline20 or call 866/76-VORAD.





# TRAILER TRACKING IT'S NOT ABOUT THE

TransCore's unrelenting tenacity makes GlobalWave' the best choice for trailer tracking.

OF THE DOG IN THE FIGHT

Whether tethered or untethered, TransCare's Global Waye allsatellite trailer tracking solution will be your new best friend. Giving you complete fleet control from your desktop, Global Waye delivers the right information, when you need it, every time.

- Fast satellite polling
- Can be installed in as little as 15 minutes
- Extended battery life
- Seamless integration with leading TMS software systems

Call the company that has both the bark and the bite to get the job done every time. Choose TransCare's Global Wave as your trailer tracking partner.



www.tronscore.com

1.800.923.4824 • 972.387.8197

III 2005 TC IP, Ud. All eights reserved. TRANSCORE is a registered trademark of TC IP, Ud. and is used under loanes. GLOBALIYAVE is a registered trademark of TransCore Unit Logistics Corporation.

#### **TRANSPORT TOPICS TOP 100 For-Hire Carriers**

- UPS Inc.
- FedEx Corp.
- Yellow Roadway Corp.
- **DHL** Americas
- Ryder System
- Penske Truck Leasing Co.
- Exel Americas
- Schneider National
- 10 Swift Transportation Co.
- J.B. Hunt Transport Services
- 12 EGL Inc.
- BAX Global
- Landstar System
- 15 UniGroup Inc.
- Pacer International
- Arkansas Best Corn 18 Sirva Inc.
- Werner Enterprises
- Overnite Corp.
- Watkins Associated Industries
- U.S. Xpress Enterprises
- Estes Express Lines
- SCS Transportation
- Allied Holdings
- TransForce Income Fund
- Atlas World Group Old Dominion Freight Line
- Crete Carrier Corp.
- TNT Logistics North America
- Averitt Express Southeastern Freight Lines
- Quality Distribution Inc. 33
- Ruan Transport Corp.
- 35 **CRST International**
- 36 Covenant Transport
- NFI Industries
- JHT Holdings
- Transport Industries Holdings
- Trimac Transportation System
- C.R. England Inc.
- 43 Comcar Industries
- Frozen Food Express Industries 45 Kenan Advantage Group
- Heartland Express
- 47 Lvnden Inc.
- 48 AAA Cooper Transportation 49 Knight Transportation
- Interstate Distributor Co.
- Anderson Trucking Service Shevell Group
- Dart Transit Co.
- Contract Freighters Inc.
- Celadon Group
- Central Freight Lines
- Marten Transport
- Vitran Corp.
- Stevens Transport 60 Day & Ross Transportation Group
- 61 Gainey Corp. USA Truck 62
- Mullen Transportation
- Universal Truckload Services Inc.
- Performance Transportation Services Roadrunner-Dawes
- P.A.M. Transportation Services Graebel Cos.
- Mercer Transportation
- Velocity Express
- Dynamex Inc. Forward Air Corp.
- Contrans Income Fund
- KLLM Transport Services
- Cardinal Logistics Management
- Transport Corp. of America
- 77 Priority America
- Bridge Terminal Transport
- Ace Transportation
- The Bekins Co.
- United Road Services Central Refrigerated Service
- Pitt Ohio Express Western Express
- Jack Cooper Transport Co.
- G.I. Trucking Suddath Cos.
- Paschall Truck Lines
- Roehl Transport 90 Epes Carriers
- Superior Bulk Logistics
- Cassens Transport
- 93 The Waggoners Trucking Arnold Transportation Services
- 95 CD&L Inc.
- Smithway Motor Xpress Corp. RoadLink USA
- Arrow Trucking Co.
- A. Duie Pyle Cos.
- 100 Navajo Shippers

# Transport Topics

RANK 2004	RANK 2003	COMPANY	REVENUE (000)	% CHANGE	NET INCOME (000)	% Change	EMPLOYEES	EQUIPMENT
U	ps	UPS Inc. Atlanta NYSE: UPS Michael Eskew, Chairman and CEO John Beystehner, Chief Operating Officer www.ups.com	<b>36,582,000</b> 33,485,000		<b>3,333,000</b> 2,898,000	15.0	<b>384,000</b> 357,000	10,534 company tractors 69,059 straight trucks and delivery vans 60,580 trailers 564 aircraft
2 Fe	2 edEx.	FedEx Corp.¹ Memphis, Tenn. NYSE: FDX Frederick Smith, Chairman and CEO www.fedex.com	<b>29,363,000</b> 24,710,000		<b>1,449,000</b> 838,000	72.9	<b>250,000</b> 245,000	10,000 company tractors 70,000 total motorized vehicles 670 aircraft
3	8	Yellow Roadway Corp. <sup>2</sup> Overland Park, Kan. Nasdaq: YELL William Zollars, Chairman and CEO  www.yellowroadway.com	<b>9,162,064</b> 8,412,974	8.9	194,936 N/A	N/A	<b>70,000</b> 71,000	27,048 company tractors and straight trucks 88,655 trailers
4	Not Ranked	DHL Americas <sup>3</sup> Plantation, Fla. (Deutsche Post World Net, Germany) John Mullen, CEO  www.dhl-usa.com	<b>8,600,000</b> 7,000,000	22.9	N/A N/A	N/A	<b>25,000</b> 20,935	18,000 company vehicles
5	5 <b>Ryder</b>	Ryder System Miami NYSE: R Gregory Swienton, Chairman and CEO www.ryder.com	<b>5,150,278</b> 4,802,294	7.2	<b>215,609</b> 131,436	64.0	<b>26,300</b> 26,700	51,700 company tractors 63,700 straight trucks 43,100 trailers
6	4 <b>TIF</b>	CNF Inc. <sup>4</sup> Palo Alto, Calif. NYSE: CNF W. Keith Kennedy, Chairman Douglas Stotlar, CEO www.cnf.com	3,712,379 3,226,966	15.0	<b>142,206</b> 112,246	26.7	<b>24,100</b> 26,000	7,189 company tractors 17,644 trailers
7 Press	6	Penske Truck Leasing Co. Reading, Pa. (Penske Corp./General Electric Co.) Roger Penske, Chairman Brian Hard, President  www.pensketruckleasing.com	<b>3,700,000</b> <b>3,459,000</b>	7.0	<b>N/A</b> N/A	N/A	<b>21,000</b> 20,000	74,000 company tractors 71,000 straight trucks 52,500 trailers
8 EX	8 El 2	Exel Americas <sup>5</sup> Westerville, Ohio (Exel PLC, London) Bruce Edwards, CEO, Americas Patrick Moebel, CEO, Freight Management Bill Meahl, CEO, Contract Logistics  www.exel.com	<b>3,403,800</b> 2,671,400	27.4	N/A N/A	N/A	<b>27,000</b> 20,200	1,109 company tractors and straight trucks 797 owner-operator tractors and straight trucks 3,164 trailers
9	7	Schneider National Green Bay, Wis. Donald Schneider, Chairman Christopher Lofgren, CEO Scott Arves, President of Transportation  www.schneider.com	<b>3,200,000</b> 2,900,000	10.3	N/A N/A	N/A	<b>21,900</b> 20,733	10,900 company tractors 3,500 owner-operator tractors 48,000 trailers 3,700 containers

All numbers for 2003 are printed in gray.

# For-Hire **Carriers**

**OPERATING UNITS** (DESCRIPTION OF SERVICES)

**UPS Package Operations** (air and ground package delivery)

UPS Supply Chain Solutions (transportation management, air, ocean and ground freight forwarding, customs brokerage, supply chain design, contract carriage, refrigerated intermodal, service parts distribution and repair, returns management, assembly and distribution, vehicle routing, dispatch and tracking systems — operations of Menlo Worldwide Forwarding acquired December 2004) UPS Capital Corp. (equipment leasing, trade finance, freight payment and insurance)

**UPS Consulting** (supply chain consulting)

**UPS Mail Innovations** (mailing services)

UPS Stores (franchisor of 5,300 retail shipping, postal and business service stores, some also known as Mail Boxes Etc.)

**UPS Professional Services** (management consulting)

UPS Air Cargo (air freight)

FedEx Express (air and ground package and freight delivery)

FedEx Ground (commercial and residential ground package delivery)

FedEx Freight (regional and interregional LTL)

FedEx Custom Critical (air and ground expedited)

FedEx Trade Networks (air and ocean freight forwarding, customs brokerage, trade and technology consulting)

FedEx Services (sales and marketing, information technology support)

FedEx Kinko's Office and Print Services (copying, printing, packing, Internet, sign and banner services)

Yellow Transportation, Roadway Express, Reimer Express Lines (national and international LTL)

New Penn Motor Express, USF Holland, USF Bestway, USF Reddaway, USF Dugan (regional LTL — LTL operations of USF Corp. acquired May 24; operations of USF Dugan shut down July 15)

**USF Glen Moore** (dry van TL — truckload operations of USF Corp. acquired May 24)

Meridian IQ (transportation management and technology services, air and ocean freight forwarding, freight brokerage — operations of USF Logistics and Asian operations of GPS Logistics Group acquired February and March, respectively)

JHJ International Transportation Co. (Chinese air and ocean freight forwarding, warehousing, 50% ownership acquired in June)

**DHL Express** (air and ground package and freight delivery)

DHL Danzas Air & Ocean (air and ocean freight forwarding)

DHL Solutions (supply chain consulting, warehousing and distribution, packaging, returns management, order fulfillment)

Ryder Fleet Management Solutions (truck and trailer leasing, commercial truck rental, contract maintenance, emergency roadside assistance, used truck sales — assets of 4 G's Truck Renting Co. acquired March 2005)

Ryder Supply Chain Solutions (supply chain consulting, transportation management, border trade processing)

Ryder Dedicated Contract Carriage (transportation management, contract carriage)

Con-Way Central Express, Con-Way Western Express, Con-Way Southern Express, Con-Way Canada Express, Con-Way Mexico

Express (regional LTL)

Con-Way NOW (air and ground expedited)

Con-Way Air Express (air freight forwarding)

Con-Way Truckload (dry van TL)

Menlo Worldwide Logistics (supply chain consulting, transportation management, contract carriage, intermodal, freight brokerage, returns management, warehousing and distribution)

**Vector SCM** (supply chain management — joint venture with General Motors Corp.)

Road Systems (trailer manufacturing)

Penske Truck Leasing (truck leasing, commercial and consumer truck rental, contract maintenance, used truck sales — includes operations of Auto Rental Corp. acquired August 2004)

Penske Logistics LLC (supply chain consulting, transportation management, contract carriage, warehousing)

**Exel** (supply chain consulting and transportation management, intermodal, contract carriage, refrigerated and dry van TL and LTL, service parts delivery, warehousing and distribution, contract manufacturing and packaging, returns management, commercial and residential delivery, customs brokerage, air and ocean freight forwarding — includes operations of Tibbett & Britten Group acquired

Schneider National Carriers (dry van TL, expedited, contract carriage, intermodal, freight brokerage)

**Schneider National Bulk Carriers** (liquid and chemical bulk, hazard

Schneider Specialized (glass hauling, flatbed and heavy specialized TL)

**Schneider Finance** (equipment leasing and financing, freight payment)

**Schneider Logistics** (supply chain consulting, transportation management, freight brokerage)

# **Big Firms Reshape Transport Market**

DHL, Two Freight Forwarders Join List of For-Hire Carriers

> By Daniel P. Bearth Senior Features Writer

The 2005 Transport Topics 100 list of the largest U.S. and Canadian for-hire carriers has some important additions this year, reflecting some of the significant changes in freight transportation.

Topping the list are some familiar names and a newcomer, as DHL Americas makes its initial appearance on the list at No. 4 with gross revenue of \$8.6 billion.

DHL is a worldwide express carrier and third-party logistics provider based in Amsterdam, Netherlands, and owned by Germany's Deutsche Post World Net.

In 2003, DHL acquired the U.S. ground transportation assets of Airborne Inc. and last year announced plans to invest \$1.2 billion in a ground parcel and freight delivery network to compete directly with UPS Inc. and FedEx Corp.,

still the two largest companies on the list.

In addition to DHL, the list this year includes freight forwarders EGL Inc. and BAX Global — Nos. 12 and 13,

These companies deserve to be represented on a listing of the largest for-hire freight carriers because they not only operate extensive ground-based transportation networks to complement their forwarding activities, but they also present real transportation alternatives for shippers.

Nowadays it does not matter whether goods are shipped by air or ground, truck or rail; it matters only that goods are moved on time and arrive undamaged at a price that is mutu-

ally acceptable to shipper and carrier. It is no secret that a lot of air freight actually moves by truck because it is cheaper and often just as fast for shorter hauls.

EGL uses a network of owner-operators to haul freight between airports and for pickup and delivery. BAX has, for years, advertised its expedited less-than-truckload freight service, using a large color photo of a tractor-trailer rig to drive home the point.

Also new to the TT 100 For-Hire list this year is Transport Industries Holdings, a contract grocery hauler that added a warehousing and dry van truckload carrier to its holdings in

2004. It ranks No. 40.

Universal Truckload Services also joins the list at No. 64. The dry van truckload and drayage carrier was spun off in February with a public stock offering by CenTra Inc., Warren, Mich., the holding company that owns less-than-truckload carrier Central Transport International and the Ambassador Bridge connecting Detroit and Windsor, Ontario. Forbes magazine has estimated CenTra's total annual revenue at \$1 billion.

Information for the TT 100 rankings this year came from public company annual reports and directly from management. In the past, we have used motor carrier annual reports filed with the Department of Transportation, but this year DOT officials delayed the public release of these reports while the agency seeks funding from Congress to process the information.

As usual, some carriers could not be ranked because management declined to provide revenue. This list includes R&L Carriers, Wilmington, Ohio; Annett Holdings, Des Moines,

Iowa; and Arpin Group, East Greenwich, R.I. Coming in just under the revenue threshold this year were notable carriers, such as steel hauler Maverick Transportation, \$166 million; automotive truckload specialist Falcon Transport, \$164.5 million; tank carriers Groendyke Transport, \$157 million, and Enterprise Transportation, \$144.4 million; flatbed carrier Boyd Bros. Transportation, \$154.3 million; and regional LTL Milan Express, \$141 million.


Canada's Clarke Inc., which sold off its logistics and expedit-

ed truckload units, fell off the list. It ranked No. 65 last year. Also, Roberson Transportation Cos., No. 98 last year, exited the industry after selling off its dry van and flatbed businesses to Celadon Group and Annett Holdings, respectively. USF Corp., No. 12 last year, was purchased by Yellow Roadway. Shareholders of Overnite Corp. are slated to vote Aug. 4 on

a buyout by UPS Inc.

RANK 2004	RANK 2003	COMPANY	REVENUE (000)	% Change	NET INCOME (000)		EMPLOYEES	EQUIPMENT	OPERATING UNITS (DESCRIPTION OF SERVICES)
10	10	Swift Transportation Co. Phoenix Nasdaq: SWFT Jerry Moyes, Chairman and CEO Robert Cunningham, Chief Operating Officer  www.swifttrans.com	<b>2,826,201</b> 2,397,655	17.9	<b>103,482</b> 79,371	30.4	<b>23,000</b> 21,000	14,898 company tractors 3,647 owner-operator tractors 51,773 trailers	Swift Transportation Co. (dry van and refrigerated TL, heavy specialized, contract carriage, intermodal, trade show exhibits — assets of vehicle hauling business sold in April)  Transplace Inc. (supply chain consulting and transportation management, 29% ownership)
11 18 H	9	J.B. Hunt Transport Services Lowell, Ark. Nasdaq: JBHT Wayne Garrison, Chairman Kirk Thompson, CEO Craig Harper, Chief Operating Officer www.jbhunt.com	<b>2,786,200</b> 2,433,500	14.5	<b>146,300</b> 95,500	53.2	<b>15,850</b> 15,700	10,151 company tractors 1,301 owner-operator tractors 48,317 trailers and containers	J.B. Hunt Intermodal (intermodal and drayage) J.B. Hunt Truckload (dry van TL) J.B. Hunt Dedicated Contract Services (contract carriage) Transplace Inc. (supply chain consulting and transportation management, 37% ownership)
12 <b>=</b> C	N/A	EGL Inc. Houston Nasdaq: EAGL James Crane, Chairman and CEO Ronald Talley, Chief Operating Officer www.eaglegl.com	<b>2,743,360</b> 2,143,419	28.0	<b>50,897</b> 23,945	112.6	<b>10,200</b> 9,000	169 company tractors and straight trucks 1,434 owner-operator tractors and straight trucks 1,600 trailers	<b>Eagle Global Logistics</b> (air and ocean freight forwarding, expedited LTL and TL, customs brokerage, warehousing and distribution)
13 BAX	N/A	BAX Global Irvine, Calif. (The Brinks Co.) Joseph Carnes, President  www.baxglobal.com	<b>2,440,600</b> 1,999,200	22.1	N/A N/A	N/A	<b>12,000</b> 10,400	N/A	<b>BAX Global</b> (air, ground and ocean freight forwarding, customs brokerage, air cargo, expedited LTL, supply chain consulting)
14	15	Landstar System Jacksonville, Fla. Nasdaq: LSTR Jeffrey Crowe, Chairman Henry Gerkens, CEO  www.landstar.com	<b>2,019,936</b> 1,596,571	26.5	<b>71,872</b> 50,700	41.8	<b>1,251</b> 1,230	8,291 owner-operator tractors 386 owner-operator straight trucks and vans 14,220 trailers	Landstar Ranger, Landstar Inway, Landstar Ligon, Landstar Gemini (dry van and flatbed TL, intermodal, heavy specialized) Landstar Logistics, Landstar Express America (transportation management, expedited, intermodal, freight brokerage) Signature Insurance Co. (insurance, claims management)
15 UniGr	13	UniGroup Inc. Fenton, Mo. Gerald Stadler, Chairman and CEO Richard McClure, Chief Operating Officer  www.unigroupinc.com	<b>1,994,783</b> 1,808,694	10.3	<b>20,507</b> 16,687	22.9	<b>1,350</b> 1,350	N/A	United Van Lines, Mayflower Transit (household goods, commercial and industrial moving and storage, motor vehicle delivery, high-value products, trade show exhibits, warehousing) UniGroup Worldwide (international household goods moving) Vanliner Group (insurance) Total Transportation Services (equipment sales and rental, service parts, apparel) InSite Logistics (supply chain consulting) Trans Advantage (equipment sales and service) Allegiant Move Management (transportation management)
16	14	Pacer International Concord, Calif. Nasdaq: PACR Donald Orris, Chairman and CEO Michael Uremovich, Vice Chairman Alex Munn, Chief Operating Officer www.pacer-international.com	<b>1,808,100</b> 1,668,600	8.4	<b>47,200</b> 31,300	50.8	<b>1,752</b> 1,668	1,413 owner-operator tractors 25,915 containers 25,877 chassis 1,847 rail cars	Pacer Global Logistics (rail intermodal, freight brokerage, supply chain consulting, transportation management and freight payment)  Pacer Distribution Services (warehousing, assembly and distribution)  Pacer Transport (flatbed LTL and TL, vehicle transport, heavy specialized)  Ocean World Lines/RF International (ocean freight forwarding, customs brokerage)  Pacer Cartage (intermodal drayage, regional LTL)  Pacer Stacktrain (rail intermodal)
17 <b>A</b> B	16	Arkansas Best Corp. Fort Smith, Ark. Nasdaq: ABFS Robert Young III, Chairman and CEO Robert Davidson, Chief Operating Officer  www.arkbest.com	<b>1,715,763</b> 1,555,044	10.3	<b>75,529</b> 46,110	63.8	<b>12,000</b> 11,500	4,092 company tractors 81 straight trucks 20,287 trailers	ABF Freight System (national LTL) Clipper Group (domestic freight forwarding) FleetNet America (vehicle maintenance, emergency breakdown services) Data-Tronics (computer information services)
18 SIR	11 VA	Sirva Inc. <sup>6</sup> Westmont, III. NYSE: SIR James Rogers, Chairman Brian Kelley, CEO  www.sirva.com	<b>1,710,401</b> 1,491,185	14.7	<b>33,060</b> 30,910	N/A	<b>N/A</b> 18,950	N/A	Allied Van Lines, North American Van Lines, Global Van Lines (household goods, commercial and industrial moving and storage — specialized transportation operations in North America sold in October 2004)  ADAM, Allied Arthur Pierre, Allied Pickfords, Allied Varekamp, GB Nationwide, Hoults Group, Huet International, Kungsholms, Majortrans, Pickfords, Rettenmayer, Sirva Canada, Trans International (international household goods, commercial and industrial moving and storage — specialized transportation operations in Europe sold in December 2004)  Sirva Relocation (relocation-management support services — operations of D.J. Knight & Co. acquired September 2004 and Executive Relocation Corp. acquired December 2004)  TransGuard Group, National Association of Independent Truckers (insurance)
19	18	Werner Enterprises Omaha, Neb. Nasdaq: WERN Clarence Werner, Chairman and CEO Gary Werner, Vice Chairman Gregory Werner, Chief Operating Officer  www.werner.com	<b>1,678,043</b> 1,457,766	15.1	<b>87,310</b> 73,727	18.4	<b>13,722</b> 13,627	7,675 company tractors 925 owner-operator tractors 23,540 trailers	Werner Enterprises (dry van, flatbed and refrigerated TL, expedited, contract carriage, intermodal, freight brokerage, equipment sales)  Transplace Inc. (supply chain consulting and transportation management, 5% ownership)

# AND YOU THOUGHT WE WERE JUST THE INDUSTRY STANDARD FOR MILEAGE.



If you think PC\*MILER is the industry standard for routing, mileage and mapping, you're only partially correct.

Because when it comes to getting the most out of your operations, and your bottom line, PC\*MILER puts profitability on the road with you every mile of the way.

Across the globe, on the highways and streets, PC\*M LER puts you in control of rating, driver pay, hazardous materials routing, fuel tax reporting and fleet tracking. Not to mention giving you penny perfect precision managing toll costs and providing the first truck-specific GPS navigation solution for mobile devices. And ALK's business solutions seamlessly interface with all leading transportation management systems.

95 of the Top 100 motor carriers, the U.S. Department of Defense, the General Services Administration, and the Federal Motor Carrier Safety Administration rely on PC\*MILER. In fact, over the past 25 years, more than 20,000 companies have trusted PC\*MILER Solutions.

To find out more about the Technology That Drives Transportation, visit www.pcmiler.com or call 800.377.MILE.





RANK 2004	RANK 2003	COMPANY	REVENUE (000)	% CHANGE	NET INCOME (000)		EMPLOYEES	EQUIPMENT	OPERATING UNITS (DESCRIPTION OF SERVICES)
20	17	Overnite Corp. Richmond, Va. Nasdaq: OVNT Leo Suggs, Chairman and CEO Gordon Mackenzie, Chief Operating Officer	<b>1,647,461</b> 1,475,463	11.7	<b>63,328</b> 46,859	35.1	<b>14,199</b> 13,627	6,731 company tractors 22,156 trailers	<b>Overnite Transportation Co., Motor Cargo Industries</b> (regional, interregional and national LTL and TL, expedited assembly and distribution, trade show exhibits, contract carriage, warehousing and transportation management)
		www.overnite.com							
21 /////	19	Watkins Associated Industries Atlanta John Watkins, Chairman Michael Watkins, President  www.watkins.com	1,162,990 1,017,571	14.3	N/A N/A	N/A	<b>8,990</b> 8,217	1,983 company tractors 2,005 owner-operator tractors 153 straight trucks 11,690 trailers	Watkins Motor Lines, Watkins Canada Express (national LTL) Highway Transport (liquid bulk, transportation management, tank cleaning) Sunco Carriers (refrigerated LTL and TL) Land Span (dry van TL)
22	21	U.S. Xpress Enterprises Chattanooga, Tenn. Nasdaq: XPRSA Patrick Quinn, Co-Chairman and President Max Fuller, Co-Chairman and CEO www.usxpress.com	<b>1,105,656</b> 930,509	18.8	<b>16,426</b> 7,643	114.9	<b>8,478</b> 7,842	5,434 company tractors 800 owner-operator tractors 16,437 trailers	U.S. Xpress (dry van TL and expedited, intermodal, contract carriage) Xpress Global Systems (warehousing and distribution of floor coverings, freight brokerage — air freight business sold in May 2005) C.W. Johnson Xpress (minority certified company) Arnold Transportation Services (dry van TL, contract carriage — 49% ownership acquired December 2004) Total Transportation of Mississippi (dry van TL, contract carriage — 41% ownership acquired April 2005) Transplace Inc. (supply chain consulting and transportation management — 13% ownership)
23	23	Estes Express Lines Richmond, Va. Robey Estes Sr., Chairman Robey Estes Jr., President  www.estes-express.com	1,003,651 864,813	16.1	<b>72,942</b> 54,165	34.7	<b>9,488</b> 8,734	4,768 company tractors 167 straight trucks 18,133 trailers	Estes Express Lines (regional and interregional LTL and TL, air freight forwarding, warehousing, expedited, assembly and distribution, intermodal) Estes Leasing (truck leasing and commercial truck rental) G.I. Trucking (regional LTL, equity interest)
24	24 <b>S</b>	SCS Transportation Kansas City, Mo. Nasdaq: SCST Herbert Trucksess III, Chairman and CEO	<b>982,270</b> 827,359	18.7	<b>19,259</b> 14,933	29.0	<b>8,900</b> 7,700	3,926 company tractors 11,117 trailers	Saia Motor Freight Line (regional and interregional LTL, expedited) Jevic Transportation (regional and interregional LTL and TL)
		www.scstransportation.com							
<b>25</b>	22	Allied Holdings Decatur, Ga. AMEX: AHI Robert Rutland, Chairman Hugh Sawyer, CEO	895,213 865,463	3.4	(53,883) (8,604)	N/A	<b>6,400</b> 6,200	4,153 company tractor-trailer rigs 690 owner-operator tractor-trailer rigs	Allied Automotive Group (motor vehicle delivery) Axis Group (transportation management)
		www.alliedholdings.com							
26	35	TransForce Income Fund Saint-Laurent, Quebec TSE: TFI Alain Bedard, Chairman and CEO www.transforce.ca	<b>861,322</b> 753,674	14.3	<b>49,635</b> 34,009	45.9	<b>7,640</b> 5,400	3,350 company tractors 1,540 owner-operator tractors 8,820 trailers	TST Overland Express, Kingsway Transport, Select Daily Transport, Canadian Freightways, Epic Express, Click Express (national and international LTL) Canpar (ground package delivery) Highland Transport, Transport J.C. Germain, Papineau International, Besner, TST Truckload Express, Lacaille International, Montkar, InterForce International, UTL Transportation Services, Ganeca, SAS International, A&M International (dry van TL) TST Expedited Services, Transpel, Nordique, Mondor, TST Air, Highland Intermodal, Mirald, Kingsway Bulk Division, Transless International, McGill Air, P&W Intermodal, April (flatbed TL and heavy specialized, curtain van, liquid and dry bulk, chemical and petroleum tank, dump, explosives, air and ground expedited) Trans4Logistics, CK Logistics, Universal Contract Logistics, TST Automotive Services, St-Lambert, M&C International Trade, Transterm, TST Load Brokerage Services, Location Mirabel (warehousing and distribution, freight forwarding, customs brokerage, transportation and inventory management, intermodal)
27	34	Atlas World Group Evansville, Ind. Michael Shaffer, Chairman and CEO James Stamm, Chief Operating Officer www.atlasworldgroup.com	<b>860,000</b> 766,000	12.3	<b>N/A</b> N/A	N/A	<b>700</b> 700	N/A	Atlas Van Lines (household goods, commercial and industrial moving and storage) Atlas Van Lines Canada (household goods moving and storage) Atlas Van Lines International (freight forwarding) Avail Resource Management (transportation management) BDS Worldwide (warehousing and distribution of high-value products, trade show exhibits, store fixtures, electronics and fine arts) Cornerstone Relocation Group (relocation services) Atlas World-Class Travel (travel and lodging services) Atlas Terminal Co. (equipment sales and repair, financial services)
28	27	Old Dominion Freight Line Thomasville, N.C. Nasdaq: ODFL Earl Congdon, Chairman and CEO David Congdon, Chief Operating Officer	<b>824,051</b> 667,531	23.4	<b>38,992</b> 27,600	41.3	<b>8,497</b> 7,513	3,430 company tractors 41 straight trucks 13,081 trailers	OD Domestic (regional and interregional LTL, assembly and distribution — assets of Wichita Southeast Kansas Transit acquired January 2005) OD Expedited (air and ground expedited) OD Global (air and ocean freight forwarding, package consolidation, drayage) OD Technology (information services)
29	25	www.odfl.com  Crete Carrier Corp. Lincoln, Neb. Duane Acklie, Chairman Tonn Ostergard, CEO  www.cretecarrier.com	<b>820,636</b> 745,000	10.2	N/A N/A	N/A	<b>5,387</b> 5,466	5,425 company tractors 520 owner-operator tractors 12,761 trailers	Crete Carrier Corp. (dry van TL, contract carriage) Shaffer Trucking (refrigerated TL, contract carriage) Hunt Transportation (flatbed TL, heavy specialized) Transportation Claims Inc. (insurance claims and employee benefits administration) Capital Casualty (insurance)





# A New Name. A Clear Vision. An Insightful World of Solutions.

First Advantage Transportation Services. CompuNet Credit Services is proud to announce we are now First Advantage. Our industry leading broker/shipper credit reporting services are now part of a comprehensive product line designed to meet the information and compliance needs of trucking companies nationwide. First Advantage is a leading risk mitigation and business solutions provider — all from one single source. We deliver the *facts first* to help you make smarter business decisions every day. To find out more, visit us at www.FADV.com or call 888.269.2237.

#### FIRST ADVANTAGE SCOPE OF SERVICES:

- Employment Screening Services
- > Government Services
- Intelligence and Technology Services\*\*
- Investigative Services\*

- SafeRent Services
- Supply Chain Security Services
- > Tax Consulting Services
- Transportation Services



RANK 2004	RANK 2003	COMPANY	REVENUE (000)	% CHANGE	NET INCOMI (000)	- ,-	EMPLOYEES	EQUIPMENT	OPERATING UNITS (DESCRIPTION OF SERVICES)
30 TN	26	TNT Logistics North America Jacksonville, Fla. (TPG N.V., Amsterdam) David Kulik, CEO	<b>739,000</b> 703,000	5.1	N/A N/A	N/A	<b>6,150</b> 6,100	830 company tractors 3,325 trailers	<b>TNT Logistics North America</b> (supply chain consulting, transportation management and technology services, contract carriage, warehousing, assembly and distribution, returns management — includes operations of Wilson Logistics acquired August 2004)
31 <i>AVE</i>	28	Averitt Express Cookeville, Tenn. Gary Sasser, President and CEO Wayne Spain, Chief Operating Officer	<b>704,233</b> 625,948	12.5	<b>28,536</b> 18,921	50.8	<b>N/A</b> 6,417	3,419 company tractors 39 straight trucks 10,079 trailers	Averitt Express (regional and interregional LTL and TL, contract carriage, expedited, air and ocean freight forwarding, freight brokerage, intermodal, warehousing and distribution, port management, assembly, transportation management, returns management, network design and supply chain consulting)
32	33	Southeastern Freight Lines Lexington, S.C. W.T. Cassels Jr., Chairman and CEO W.T. Cassels III, President	<b>642,077</b> 559,146	14.8	N/A N/A	N/A	<b>6,399</b> 6,106	2,509 company tractors 228 owner-operator tractors 8,586 trailers	Southeastern Freight Lines (regional LTL) G&P Trucking (dry van TL)
33 Q	****	Quality Distribution Inc. Tampa, Fla. Nasdaq: QLTY Gerald Detter, Chairman and CEO Gary Enzor, Chief Operating Officer  www.qualitydistribution.com	<b>622,015</b> 565,440	10.0	(10,702) (71,642)	N/A	<b>1,119</b> 891	1,957 company tractors 1,593 owner-operator tractors 7,377 trailers	Quality Carriers (chemical tank, liquid bulk) QualaSystems Inc. (tank cleaning) TransPlastics (dry bulk, intermodal, warehousing and rail-to-truck transfer) Quality Transload, Quality Terminals (intermodal liquid and dry bulk, warehousing and packaging) Levy Transport (Canadian chemical and petroleum tank, liquid bulk and glass) Power Purchasing Inc. (insurance, fuel and equipment buying services)
34 RUAN	30	Ruan Transport Corp.  Des Moines, Iowa John Ruan III, Chairman and CEO Mike Kandris, Chief Operating Officer	<b>620,000</b> 580,000	6.9	N/A N/A	N/A	<b>3,500</b> 3,400	2,800 company tractors 150 owner-operator tractors 3,000 trailers	Ruan Transport Corp. (contract carriage, liquid and dry bulk, chemical tank, transportation management, freight brokerage, freight forwarding, warehousing, intermodal — assets of Arbor Freight Services acquired December 2004)
35 CR	36	CRST International Cedar Rapids, Iowa John Smith, CEO David Rusch, Carrier Group President  www.crst.com	<b>617,627</b> 525,362	17.6	N/A N/A	N/A	<b>3,176</b> 3,278	1,315 company tractors 1,720 owner-operator tractors 4,287 trailers	CRST Van Expedited (dry van TL, expedited, contract carriage) CRST Malone (flatbed TL) CRST Premier Transport (dry van TL — established June 2005) CRST Logistics (transportation management, freight payment, warehousing, contract carriage)
36	29	Covenant Transport Chattanooga, Tenn. Nasdaq: CVTI David Parker, Chairman and CEO www.covenanttransport.com	<b>603,622</b> 582,457	3.6	<b>3,376</b> 12,156	-72.2	<b>5,863</b> 6,090	3,259 company tractors 217 owner-operator tractors 8,867 trailers	Covenant Transport (dry van and refrigerated TL) Transplace Inc. (supply chain consulting and transportation management, 12% ownership)
<b>37</b>	39	NFI Industries Vineland, N.J. Bernard Brown, Chairman Irwin Brown, Vice Chairman Sidney Brown, CEO Jeffrey Brown, President	<b>603,307</b> 477,600	26.3	N/A N/A	N/A	<b>3,692</b> 3,160	1,917 company tractors 97 owner-operator tractors 27 straight trucks 6,585 trailers	National Freight (dry van TL — includes operations of Campo's Express acquired November 2004)  National Distribution Centers (warehousing and distribution)  NFI Interactive Logistics (supply chain consulting, transportation management, contract carriage, order fulfillment, returns management)  NFI Real Estate (commercial and industrial real estate development and construction)
38 RRIM	32	Prime Inc. <sup>7</sup> Springfield, Mo. Robert Low, President  www.primeinc.com	<b>587,208</b> 559,153	5.0	<b>62,076</b> 49,653	25.0	<b>983</b> 836	2,340 company tractors 207 owner-operator tractors 30 straight trucks 4,046 trailers	Prime Inc. (refrigerated, dry van and flatbed TL, liquid bulk, transportation management, contract carriage) LHP Transportation Services (freight brokerage, intermodal)
39	41 1T	JHT Holdings Kenosha, Wis. (American Industrial Partners) T. Michael Riggs, President  www.jhtholdings.com	569,310 443,830	28.3	N/A N/A	N/A	3,100 N/A	500 company tractor-trailer rigs 100 owner-operator tractor-trailer rigs 1,222 owner-operator tractors 1,650 trailers	Active Transportation Co., Auto Truck Transport, Unimark Services (vehicle hauling, truck haul-away)  Dallas & Mavis Specialized Carriers (flatbed, dry van and refrigerated TL, heavy specialized, intermodal, freight brokerage)  ATC Leasing (equipment leasing, real estate, administrative services)
40	N/A	Transport Industries Holdings Dallas (Fenway Partners) John Anderson, Chairman Raymond Greer, CEO  no Web site	560,000 N/A	N/A	N/A N/A	N/A	600 N/A	375 company tractors 8,650 owner-operator tractors 6,500 trailers	Transport Industries (contract carriage — includes operations of May Trucking and NFC Transportation acquired in 2003 and 2004, respectively)  Total Distribution (warehousing and distribution — acquired June 2004)  American Trans-Freight (dry van, refrigerated TL, flatbed and intermodal — acquired September 2004)
41	40	Trimac Transportation System Calgary, Alberta Jeff McCaig, Chairman Terry Owen, CEO  www.trimac.com	<b>515,563</b> 464,000	11.1	N/A N/A	N/A	<b>3,249</b> 3,214	2,612 company tractors 2,018 owner-operator tractors 5,991 trailers	Trimac Transportation System (chemical and petroleum tank, liquid and dry bulk, wood chips, pressurized gases, hazardous materials, tank cleaning)  Bulk Plus Logistics (supply chain consulting, transportation management, contract carriage, freight brokerage, bulk transfer and storage, inventory management)  Cage Transportation (heavy specialized)

# "FLEETVIEW" TRAILER TRACKING has delivered SIGNIFICANT OPERATIONAL IMPROVEMENTS

to J.B. Hunt and allowed us to improve our service to our customers and our drivers."

-Kirk Thompson, J.B. Hunt, President & CEO



The Terion FleetView trailer tracking system was installed on over 20,000 of J.B. Hunt's dry van trailers along with Terion's patented Cargo Sensor.

The benefits of this investment include:

- » Better overall trailer utilization resulted from FleetView's ability to pinpoint the location of J.B. Hunt's trailers, as well as identify their loaded status.
- Increased trailer revenue miles are achieved as J.B. Hunt is now better able to determine if a trailer is empty and available to load, or loaded and ready to be booked.
- » Better customer service is achieved as FleetView serves as a powerful yard management tool, which allows for more efficient usage of trailers and yard space.
- » FleetView delivers increased security with its geo-fencing capability that has resulted in several stolen cargo recoveries.





RANK 2004	RANK 2003	COMPANY	REVENUE (000)	% CHANGE	NET INCOME (000)		EMPLOYEES	EQUIPMENT	OPERATING UNITS (DESCRIPTION OF SERVICES)
<b>42</b>	37	C.R. England Inc. Salt Lake City Daniel England, CEO Eugene England, President Dean England, Chief Operating Officer	<b>508,659</b> 499,881	1.8	<b>29,065</b> 21,296	36.5	<b>3,435</b> 3,220	1,443 company tractors 1,208 owner-operator tractors 3,978 trailers	C.R. England Inc. (refrigerated and dry van TL, intermodal, contract carriage, warehousing, financial services, equipment sales and leasing) England Logistics (freight brokerage — Carson Transport acquired June 2005) Premier Truck Driving Schools (driver training)
43	38	www.crengland.com  Comcar Industries Auburndale, Fla. Guy Bostick, CEO Mark Bostick, President Milton Jacobs, Chief Operating Officer  www.comcar.com	<b>476,300</b> 477,600	-0.3	N/A N/A	N/A	<b>4,383</b> 4,222	2,666 company tractors 1,109 owner-operator tractors 6,201 trailers	Commercial Carrier Corp. (refrigerated and dry van TL, liquid and dry bulk, transportation management) Midwest Coast Transport (refrigerated and dry van TL, freight brokerage) Willis Shaw Express (refrigerated TL, freight brokerage) Coastal Transport (flatbed TL) CTL Distribution (chemical tank and dry bulk) Commercial Truck & Trailer Sales (truck, trailer and parts sales) Commercial Warehousing (warehousing)
44	44	Frozen Food Express Industries Dallas Nasdaq: FFEX Stoney Stubbs Jr., Chairman and CEO www.ffex.net	<b>474,430</b> 421,974	12.4	<b>10,754</b> 4,270	151.9	<b>2,856</b> 2,811	1,573 company tractors 716 owner-operator tractors 4,147 trailers	FFE Transportation Services, Lisa Motor Lines (refrigerated LTL and TL) American Eagle Lines (dry van TL) AirPro Holdings (refrigeration equipment sales and repair)
45 Keyn	50	Kenan Advantage Group Canton, Ohio Lee Shaffer, Chairman Dennis Nash, CEO  www.thekag.com	<b>459,036</b> 364,910	25.8	N/A N/A	N/A	<b>4,500</b> 4,153	1,594 company tractors 436 owner-operator tractors 2,505 trailers	Petro-Chemical Transport, McDaniel Transportation, North Canton Transfer, Beneto Bulk Transport (petroleum tank) Kenan Transport, Advantage Tank Lines, Klemm Tank Lines (petroleum and chemical tank) KAG Logistics (transportation management)
46 HE	43	Heartland Express Coralville, Iowa Nasdaq: HTLD Russell Gerdin, Chairman and CEO  www.heartlandexpress.com	<b>457,086</b> 405,116	12.8	<b>62,447</b> 57,221	9.1	<b>2,850</b> 2,805	1,700 company tractors 2,500 trailers	Heartland Express, A&M Express (dry van TL, contract carriage)
47	45 <b>IDEN</b>	Lynden Inc. Anchorage, Alaska Paul Steere, Chairman Jim Jansen, CEO  www.lynden.com	<b>450,000</b> 400,000	12.5	N/A N/A	N/A	<b>1,600</b> 1,500	384 company tractors 2,322 trailers	Lynden Transport (dry van, flatbed and refrigerated TL and LTL) LTI Inc. (liquid and dry bulk) Alaska West Express (chemical and petroleum tank, intermodal, dry bulk, flatbed TL, heavy specialized) Lynden Air Freight (air and ocean freight forwarding, customs brokerage) Alaska Marine Lines (barge) Lynden Air Cargo (cargo airline) Lynden Logistics (transportation management, contract carriage)
48	42	AAA Cooper Transportation Dothan, Ala. G. Mack Dove, Chairman and CEO Reid Dove, Chief Operating Officer  www.aaacooper.com	447,136 408,000	9.6	<b>32,457</b> 12,400	161.8	<b>4,291</b> 4,273	1,861 company tractors 40 straight trucks 4,674 trailers	AAA Cooper Transportation (regional and interregional LTL, dry van TL, contract carriage)
49	57	Knight Transportation Phoenix NYSE: KNX Kevin Knight, Chairman and CEO Timothy Kohl, President  www.knighttrans.com	<b>442,288</b> 340,069	30.1	<b>47,860</b> 35,458	35.0	<b>3,465</b> 3,005	2,574 company tractors 244 owner-operator tractors 7,126 trailers	Knight Transportation (dry van, refrigerated TL, contract carriage) Concentrek Inc. (supply chain consulting, 17% ownership)
50	48	Interstate Distributor Co. Tacoma, Wash. Gary McLean, President  www.intd.com	<b>433,505</b> 368,592	17.6	N/A N/A	N/A	<b>3,425</b> 3,030	1,960 company tractors 200 owner-operator tractors 6,250 trailers	Interstate Distributor Co. (dry van and refrigerated TL, contract carriage, intermodal, expedited, warehousing and distribution, freight brokerage and transportation management)
51	52 <b>TS</b>	Anderson Trucking Service St. Cloud, Minn. Rollie Anderson, CEO www.ats-inc.com	<b>422,718</b> 359,931	17.4	N/A N/A	N/A	<b>1,300</b> 1,265	540 company tractors 1,455 owner-operator tractors 5,165 trailers	ATS Specialized (flatbed TL, heavy specialized) ATS Inc. (dry van TL) ATS Logistics Services (freight brokerage and transportation management) Intermodal Caribbean Express (barge) ATS Maritime Services (barge) Warren Transport (heavy specialized) SunBelt Furniture Xpress (furniture transportation)
52 	46 <b>=///</b> >	Shevell Group Elizabeth, N.J. Myron Shevell, Chairman and CEO Jon Shevell, Vice-Chairman John Karlberg, Chief Operating Officer  www.nemf.com	<b>410,500</b> 399,200	2.8	N/A N/A	N/A	<b>5,000</b> 4,950	2,860 company tractors 6,850 trailers	New England Motor Freight (regional LTL) Eastern Freight Ways (dry van TL) Carrier Industries (contract carriage, transportation management) Apex Logistics (freight brokerage) NEMF Today (expedited) NEMF World Transport (ocean freight forwarding)
53 DA	53	Dart Transit Co. Eagan, Minn. Donald Oren, President  www.dart.net	<b>404,159</b> 351,345	15.0	N/A N/A	N/A	<b>336</b> 313	2,206 owner-operator tractors 7,300 trailers	<b>Dart Transit Co.</b> (dry van TL, intermodal, contract carriage, freight brokerage, warehousing, equipment leasing)

### For-Hire Carriers

RANK 2004	RANK 2003	COMPANY	REVENUE (000)	% CHANGE	NET INCOME (000)		EMPLOYEES	EQUIPMENT	OPERATING UNITS (DESCRIPTION OF SERVICES)
54 <b>C</b>	51 <b>- I</b>	Contract Freighters Inc. Joplin, Mo. Glenn Brown, Chairman and CEO Herbert Schmidt, President  www.cfi-us.com	<b>400,400</b> 362,100	10.6	N/A N/A	N/A	<b>2,631</b> 2,503	2,443 company and owner- operator tractors 7,424 trailers	Contract Freighters Inc. (dry van TL, contract carriage) CFI Logistics (transportation management) CFI de Mexico (sales and marketing, administrative services)
55 <i>Ce</i>	49	Celadon Group <sup>8</sup> Indianapolis Nasdaq: CLDN Stephen Russell, Chairman and CEO www.celadontrucking.com	<b>397,923</b> 367,105	8.4	(275) 3,588	N/A	<b>3,091</b> 2,968	2,079 company tractors 452 owner-operator tractors 6,966 trailers	Celadon Trucking Service (dry van TL, contract carriage — assets of CX Roberson acquired January 2005) Celadon Canada (dry van TL) Servicios de Transportacion Jaguar (dry van TL) Zipp Logistics (warehousing) Truckers B2B (Internet buying cooperative) Celadon East Transport Co. (transportation management — joint venture with investors in Kuwait, established February 2004)
56 CENT	47 RAL	Central Freight Lines Waco, Texas Nasdaq: CENF Robert Fasso, CEO  www.centralfreight.com	<b>386,601</b> 389,696	-0.8	(22,848) (5,905)	N/A	<b>3,593</b> 3,859	1,993 company tractors 8,624 trailers	Central Freight Lines (regional and interregional LTL)
57	55	Marten Transport Mondovi, Wis. Nasdaq: MRTN Randolph Marten, Chairman and CEO www.marten.com	<b>380,048</b> 334,667	13.6	<b>17,536</b> 11,842	48.1	<b>2,179</b> 2,087	1,726 company tractors 557 owner-operator tractors 3,152 trailers	Marten Transport (refrigerated TL, freight brokerage, intermodal)
58	57	Vitran Corp. Toronto AMEX: VVN, TSE: VTN.A Richard McGraw, Chairman Rick Gaetz, CEO  www.vitran.com	<b>374,595</b> 331,826	12.9	14,943 10,336	44.6	<b>2,498</b> 2,299	880 company tractors 441 owner-operator tractors 5,512 trailers 369 chassis	Vitran Express (regional and interregional LTL — assets of Chris Truck Line acquired May 2005) Vitran Express Canada (regional LTL) Frontier Transport Corp. (dry van and refrigerated TL) Vitran Logistics (transportation management, warehousing, consolidation and distribution, freight brokerage, intermodal)
59 stevens	62	Stevens Transport  Dallas Steven Aaron, Chairman and CEO Todd Aaron, Vice Chairman Clay Aaron, President	<b>371,000</b> 303,000	22.4	<b>50,410</b> 31,543	59.8	<b>2,470</b> 1,865	1,792 company tractors 280 owner-operator tractors 2,970 trailers	Stevens Transport (refrigerated TL, intermodal, transportation management)
<b>60</b>	59	Day & Ross Transportation Group Hartland, New Brunswick (McCain Foods Limited) John Doucet, President and CEO  www.dayross.ca	<b>365,216</b> 307,297	18.8	N/A N/A	N/A	<b>1,680</b> 1,700	1,734 company tractors 1,257 owner-operator tractors 2,500 trailers	Day & Ross Inc. (refrigerated and dry van LTL and TL, intermodal) Sameday Right-O-Way (expedited, air and ground courier) McCain Transport (refrigerated TL) Fastrax Transportation (flatbed, dry van and refrigerated TL, intermodal) Dedicated Contract Logistics (contract carriage)
61 Gai	56 <b>ney</b>	Gainey Corp. Grand Rapids, Mich. Harvey Gainey, Chairman and CEO www.gaineycorp.com	<b>365,000</b> 315,856	15.6	<b>N/A</b> 8,801	N/A	<b>3,400</b> 3,100	2,200 company tractors 130 owner-operator tractors 5,000 trailers	Gainey Transportation Services, Super Service (dry van TL — assets of North American Van Lines Blanket-Wrap Division acquired May 2005)  Aero Bulk Carrier (chemical and pressurized gases)  Freight Brokers of America (freight brokerage)  LCT Transportation Services (refrigerated TL and LTL)
62 USA TR	64	USA Truck Van Buren, Ark. Nasdaq: USAK Robert Powell, Chairman and CEO Jerry Orler, President  www.usa-truck.com	<b>363,105</b> 298,663	21.6	<b>7,432</b> 3,355	121.5	<b>2,925</b> 2,776	2,186 company tractors 45 owner-operator tractors 5,682 trailers	USA Truck (dry van TL) USA Logistics (contract carriage, transportation management)
63 <b>≤</b> Mu		Mullen Group Income Fund <sup>9</sup> Aldersyde, Alberta TSF: MTI -IIN	<b>362,064</b> 324,081	11.7	<b>35,753</b> 24,912	43.5	<b>2,300</b> 2,500	750 company tractors 500 owner-operator tractors 2,600 trailers	Mullen Trucking (dry van and flatbed TL, heavy specialized — assets of Tenold Transportation and Payne Transportation acquired May and June 2005, respectively)  Cascade Carriers (dry bulk)  Grimshaw Trucking (regional LTL)  Mill Creek Equipment (dry van TL and LTL)  Oilfield Services (oil and gas rigging and hauling)
		Universal Truckload Services Inc. Warren, Mich. Nasdaq: UACL Matthew Moroun, Chairman Donald Cochran, CEO  www.uacl.com	<b>362,000</b> 277,700	30.4	<b>11,100</b> 8,700	27.6	<b>N/A</b> N/A	48 company tractors 2,600 owner-operator tractors 3,208 trailers	Universal Am-Can Ltd., Mason and Dixon Lines, Louisiana Transportation, Economy Transportation (dry van and flatbed TL, heavy specialized, freight brokerage) Mason Dixon Intermodal (intermodal drayage) Great American Lines (flatbed, dry van TL — acquired August 2004) CrossRoad Carriers (intermodal — acquired November 2004)
65	54	Performance Transportation Services Wayne, Mich. (Onex Corp./Norwest Equity Partners/Penske Truck Leasing Co.) John Barr, Chairman Rick Roger, CEO www.pts-inc.biz	<b>345,000</b> 350,000	-1.4	N/A N/A	N/A	<b>2,352</b> 2,850	1,660 company tractor-trailer rigs	Hadley Auto Transport, E&L Transport Co., Leaseway Auto Carriers (vehicle hauling) Transportation Releasing LLC (transportation management)

RANK 2004	RANK 2003	COMPANY	REVENUE (000)	% CHANGE	NET INCOME (000)		EMPLOYEES	EQUIPMENT	OPERATING UNITS (DESCRIPTION OF SERVICES)
66 ROADR Dawes		<b>Roadrunner-Dawes</b> Milwaukee Alan McBride, CEO Barry Turner, Chief Operating Officer	<b>335,971</b> 301,307	11.5	N/A N/A	N/A	<b>887</b> 900	682 owner-operator tractors 20 straight trucks 712 trailers	Roadrunner-Dawes (expedited LTL and TL)
		www.rdfs.com www.dawestransport.com							
67 PA	65	P.A.M. Transportation Services Tontitown, Ark. Nasdaq: PTSI Robert Weaver, CEO W. Clif Lawson, COO	<b>325,066</b> 301,038	8.0	<b>10,588</b> 11,490	-7.9	<b>2,736</b> 2,765	1,772 company tractors 85 owner-operator tractors 4,257 trailers	P.A.M. Transport, Allen Freight Services, Choctaw Express, Decker Transport, McNeill Express, East Coast Transport & Logistics (dry van TL, contract carriage) Transcend Logistics (transportation management)
		www.pamt.com							
GRA	61 ANIES	Graebel Cos. Aurora, Colo. David Graebel, Chairman and CEO William Graebel, COO	<b>323,723</b> 303,443	6.7	(1,868) (6,526)	N/A	<b>1,440</b> 1,441	169 company tractors 660 owner-operator tractors 412 straight trucks 924 trailers	Graebel Van Lines, Graebel Movers (household goods, commercial and industrial moving and storage) Graebel Relocation Services Worldwide (international relocation services) Graebel Movers International (household goods forwarding)
69	73	Mercer Transportation Louisville, Ky. James Stone, President	293,660 230,498	27.4	17,319 11,665	48.5	<b>230</b> 245	1,700 owner-operator tractors and trailers	Mercer Transportation (flatbed, dry van TL)
70 <i>Velo</i>	60	Www.mercer-trans.com  Velocity Express <sup>19</sup> Westport, Conn. Nasdaq: VEXP Vincent Wasik, Chairman Jeff Hendrickson, Chief Operating Officer  www.velocityexp.com	<b>287,918</b> 307,138	-6.3	(47,836) (12,259)	N/A	<b>1,721</b> 1,553	750 company trucks 4,000 owner-operator trucks and vans	Velocity Express (air and ground package delivery, transportation management, warehousing and distribution, supply chain consulting)
71 D <u>yna</u>	69	Dynamex Inc. <sup>11</sup> Dallas AMEX: DDN Richard McClelland, Chairman and CEO	<b>287,856</b> 250,801	14.8	<b>12,833</b> 7,578	69.3	<b>2,300</b> 2,150	3,500 owner-operator trucks and vans	<b>Dynamex Inc.</b> (air and ground package delivery, expedited, facilities management, contract carriage, inventory management, call centers)
<b>72</b>	70 curd An Inc	Forward Air Corp. 12 Greeneville, Tenn.  Nasdaq: FWRD Bruce Campbell, CEO	<b>282,197</b> 241,517	16.8	<b>34,421</b> 25,815	33.3	<b>1,623</b> 1,555	560 owner-operator tractors 1,490 trailers	Forward Air Corp. (air cargo, dry van TL and LTL — assets of airport-to-airport express business acquired from U.S. Xpress Enterprises in June 2005)
73	76 NS CORP	Contrans Income Fund Woodstock, Ontario TSE: CSS.UN Stan Dunford, Chairman and CEO Gregory Rumble, Chief Operating Officer  www.contrans.ca	<b>267,463</b> 209,305	27.8	<b>18,837</b> 12,650	48.9	N/A N/A	511 company tractors 801 owner-operator tractors 2,129 trailers 717 school buses	Laidlaw Carriers, ECL Carriers, Glen Tay Transportation (liquid and dry bulk, chemical tank, pneumatic, dump, flatbed and dry van TL, hazardous materials) Brookville Carriers, Tri-Line Freight Systems (flatbed and dry van TL) Fillion Transport (flatbed TL) Firm Transportation (air and ocean freight forwarding, freight brokerage — acquired November 2004) Clark Transportation (dry van and refrigerated TL) Northstar Passenger Services (school bus transportation services — includes operations of Walsh Transportation acquired October 2004; assets of Healey Bus Lines acquired April 2005) Contrans Logistics, Brookville Logistics (warehousing and distribution, transportation management, freight brokerage)
74 (KL	68 •M	KLLM Transport Services Richland, Miss. Bill Grothe, CEO Jim Richards, Chief Operating Officer  www.kllm.com	<b>264,727</b> 251,889	5.1	<b>N/A</b> 3,923	N/A	<b>1,800</b> 1,633	1,493 company tractors 153 owner-operator tractors 2,737 trailers	KLLM Inc. (refrigerated and dry van TL, contract carriage)
<b>75</b>	80 ARDINAL	Cardinal Logistics Management Concord, N.C. Vin McLoughlin, Chairman	<b>264,694</b> 200,033	32.3	<b>1,874</b> 5,910	-68.3	<b>1,703</b> 1,368	1,542 company tractors 732 owner-operator tractors 242 straight trucks 4,462 trailers	Cardinal Logistics Management Corp. (contract carriage, residential and commercial delivery, LTL, warehouse and inventory management, supply chain consulting)
		www.cardlog.com							
76	67 SPORT RICA	Transport Corp. of America Eagan, Minn. Nasdaq: TCAM Michael Paxton, Chairman and CEO	<b>258,408</b> 258,859	-0.2	<b>2,037</b> (1,079)	N/A	<b>1,370</b> 1,352	1,003 company tractors 551 owner-operator tractors 4,897 trailers	Transport America (dry van TL, contract carriage) TA Logistics (freight brokerage)
77 PRIOR	72	Priority America Orlando, Fla. Jim Salmon, CEO  www.priority-trans.com	<b>252,000</b> 232,000	8.6	N/A N/A	N/A	<b>1,290</b> 1,125	790 company tractors 470 owner-operator tractors 2,325 trailers	Priority Transportation (dry van TL) Land Transportation (intermodal, dry van and refrigerated TL, freight brokerage)

### For-Hire Carriers

RANK 2004	RANK 2003	COMPANY	REVENUE (000)	% CHANGE	NET INCOME (000)		EMPLOYEES	EQUIPMENT	OPERATING UNITS (DESCRIPTION OF SERVICES)
<b>78</b>	71	Bridge Terminal Transport Charlotte, N.C. (Maersk Inc.) Clark Brown, President  www.bttinc.com	<b>250,000</b> 235,000	6.4	N/A N/A	N/A	<b>350</b> 330	2,331 owner-operator tractors 717 container chassis	Bridge Terminal Transport (intermodal drayage)
79 	83	Ace Transportation Broussard, La. James Glasgow, Co-owner Bill Busbice Jr., Co-owner	<b>237,380</b> 197,120	20.4	<b>17,266</b> 13,529	27.6	<b>2,501</b> 2,320	1,332 owner-operator tractors 489 straight trucks 1,332 trailers	Ace Transportation, Dynasty Transportation, Lesco Transportation, Lesco Trucking Co. (flatbed TL, heavy specialized, freight brokerage)
80 BEX	82	The Bekins Co. Hillside, III. George Gilbert, Chairman Larry Marzullo, CEO  www.bekins.com	<b>232,230</b> 197,803	17.4	N/A N/A	N/A	<b>375</b> 354	734 agent-owned tractors 277 owner-operator tractors 757 agent-owned straight trucks 1,624 trailers	Bekins Worldwide Solutions (high-value product distribution, home delivery, trade show exhibits, warehousing) Bekins Van Lines (household goods, commercial and industrial moving and storage)
81	74	United Road Services Romulus, Mich. Michael Wysocki, CEO www.unitedroad.com	<b>230,744</b> 230,004	0.3	<b>7,550</b> 2,434	210.2	<b>1,780</b> 1,800	869 company tractor-trailer rigs 184 owner-operator tractor- trailer rigs 397 tow trucks	United Road Services (vehicle hauling and towing)
82	79	Central Refrigerated Services West Valley City, Utah Jon Isaacson, CEO www.centralref.com	<b>228,978</b> 204,321	12.1	N/A N/A	N/A	<b>N/A</b> 1,391	862 company tractors 533 owner-operator tractors 2,070 trailers	Central Refrigerated Service (refrigerated TL, contract carriage, intermodal, freight brokerage)
83	78 <b>- 1</b>	Pitt Ohio Express Pittsburgh Charles Hammel III, CEO  www.pittohio.com	<b>221,752</b> 205,470	7.9	<b>21,193</b> 13,480	57.2	<b>2,454</b> 2,450	612 company tractors 307 straight trucks 1,570 trailers	Pitt Ohio Express (regional LTL)
84	75	Western Express Nashville, Tenn. Wayne Wise, Chairman and CEO  www.westernexp.com	<b>220,000</b> 212,000	3.8	N/A N/A	N/A	N/A N/A	1,600 company tractors 3,050 trailers	Western Express (dry van and flatbed TL, contract carriage)
85	77	Jack Cooper Transport Co. Kansas City, Mo. Thom Cooper Jr., Chairman Greg May, President	<b>218,728</b> 208,400	5.0	<b>2,270</b> 2,000	13.5	<b>1,423</b> 1,400	1,108 company tractor-trailer rigs	Jack Cooper Transportation Co., Pacific Motor Trucking (vehicle hauling)
86	84	G.I. Trucking La Mirada, Calif. William Reid, President  www.gi-trucking.com	<b>215,000</b> 194,699	10.4	<b>N/A</b> 797	N/A	<b>2,110</b> 2,118	687 company tractors 4,890 trailers	G.I. Trucking (regional and interregional LTL)
87 (*) See	86	Suddath Cos. Jacksonville, Fla. Barry Vaughn, CEO www.suddath.com	211,473 185,000	14.3	<b>8,442</b> 4,112	105.3	<b>1,102</b> 760	300 company tractors 350 owner-operator tractors 200 moving vans 454 trailers	Suddath Relocation Systems (household goods, military, commercial and industrial moving and storage, temporary lodging) Suddath International (international household goods moving and storage, transportation management) Lexicon Relocation (relocation-management support services) Suddath Transportation Services (freight brokerage, warehousing and distribution of trade show exhibits, store fixtures, high-value products) Centra Worldwide (air and ocean freight forwarding, warehousing and distribution, aerospace electronics and horticulture transport, order fulfillment, product testing, returns management, call center, packaging and assembly, billing and collections, warranty and repair services) Suddath Logistics Group (warehousing and distribution, inventory management, asset management, transportation management) AirLand Forwarders (military freight forwarding)
88	N/A	Paschall Truck Lines Murray, Ky. Randall Waller, President www.ptl-inc.com	208,615 187,733	11.1	N/A N/A	N/A	<b>1,274</b> 1,081	792 company tractors 526 owner-operator tractors 3,150 trailers	Paschall Truck Lines (dry van TL) Paschall Logistics (freight brokerage)
89	87	Roehl Transport Marshfield, Wis. Everett Roehl, Chairman Richard Roehl, CEO  www.roehltransport.com	<b>206,900</b> 184,649	12.1	<b>7,900</b> 4,160	89.9	<b>1,800</b> 1,836	1,500 company tractors 6 straight trucks 3,537 trailers	Roehl Transport (flatbed and dry van TL, heavy specialized, dry bulk)
90	99	Epes Carriers Greensboro, N.C. Al Bodford, Chairman and CEO Bill Fobert, Chief Operating Officer www.epescarriers.com	<b>205,307</b> 175,217	17.2	<b>13,600</b> 5,245	159.3	<b>1,100</b> 818	705 company tractors 370 owner-operator tractors 24 straight trucks 2,875 trailers	Epes Transport System (dry van TL, contract carriage) Texas Star Express (regional dry van TL) Epes Logistics Services (expedited, supply chain consulting, transportation management, freight brokerage, freight payment)

RANK RANK 2004 2003		REVENUE (000)	% CHANGE	NET INCOM (000)		EMPLOYEES	EQUIPMENT	OPERATING UNITS (DESCRIPTION OF SERVICES)
<b>91</b> 81	Superior Bulk Logistics Oak Brook, III. Richard Lewis, Chairman and CEO  www.superiorbulklogistics.com	<b>204,626</b> 199,887	2.4	N/A N/A	N/A	<b>1,600</b> 1,560	850 company tractors 330 owner-operator tractors 5 straight trucks 2,400 trailers	Superior Carriers, Carry Transit (liquid and dry bulk, rail transfer and storage) Sani-Care Wash Systems (tank cleaning) Superflo Inc (rail transfer and storage) Milestone (intermodal container maintenance, leasing and management)
92 <sup>89</sup>	Cassens Transport Edwardsville, III. Allen Cassens, Chairman Richard Suhre, CEO	203,792 181,484	12.3	<b>3,429</b> 3,264	5.1	<b>1,251</b> 1,217	1,210 company tractor-trailer rigs	Cassens Transport Co. (vehicle hauling)
93 85	The Waggoners Trucking Billings, Mont. Wayne Waggoner, Chairman David Waggoner, President  www.waggonerstrucking.com	<b>201,576</b> 186,380	8.2	<b>N/A</b> 6,577	N/A	<b>1,259</b> 1,441	1,080 company tractor-trailer rigs	The Waggoners Trucking (vehicle hauling, flatbed LTL)
<b>94</b> 91	Arnold Transportation Services Jacksonville, Fla. Michael Walters, CEO  www.arnoldtransportation.com	199,400 175,816	13.4	N/A N/A	N/A	<b>1,372</b> 1,106	974 company tractors 512 owner-operator tractors 4,350 trailers	Arnold Transportation (dry van TL, contract carriage)
95 <sup>93</sup> CD&∠	CD&L Inc. South Hackensack, N.J.  AMEX: CDV Albert Van Ness Jr., Chairman and CEO William Brannan, Chief Operating Officer	<b>197,724</b> 166,083	19.1	<b>1,583</b> 1,683	-5.9	<b>1,495</b> 1,433	113 company trucks and vans 2,817 owner-operator trucks and vans	CD&L Inc. (air and ground package delivery, contract carriage, facilities management)
96 94 SMX	Smithway Motor Xpress Corp. Fort Dodge, Iowa Nasdaq: SMXC G. Larry Owens, CEO  www.smxc.com	<b>189,001</b> 165,329	14.3	2,241 (2,588)	N/A	<b>998</b> 1,396	794 company tractors 445 owner-operator tractors 2,101 trailers	Smithway Motor Xpress Corp., East West Motor Express (flatbed and dry van TL) New Horizons Leasing (equipment leasing)
97 90 ReadLink US	RoadLink USA Jacksonville, Fla.  James Nettles, Chairman Ronald Sorrow, CEO	<b>186,510</b> 178,816	4.3	N/A N/A	N/A	<b>850</b> 1,000	300 company tractors 1,200 owner-operator tractors 650 trailers	RoadLink USA Midwest, RoadLink USA East, RoadLink USA New England, RoadLink USA Pacific, RoadLink USA South (intermodal drayage and regional dry van TL)
<b>98</b> 97	Arrow Trucking Co. Tulsa, Okla. Douglas Pielsticker, CEO Bob Fitzgerald, Chief Operating Officer  www.arrowtrucking.com	<b>182,600</b> 150,438	21.4	N/A N/A	N/A	<b>1,663</b> 1,614	1,285 company tractors 2,393 trailers	Arrow Trucking (flatbed, dry van TL and LTL, heavy specialized) Arrow Logistics (contract carriage, freight brokerage, warehousing)
99 Not Ranked	A. Duie Pyle Cos.	168,062 143,000	17.5	N/A N/A	N/A	<b>1,850</b> 1,692	540 company tractors 200 owner-operator tractors 22 straight trucks 1,500 trailers	A. Duie Pyle Inc. (regional LTL) A. Duie Pyle Warehousing & Distribution (warehousing and distribution, assembly) Pyle Transport Services (dry van flatbed TL) ADP Logistics (freight bill auditing and payment, contract carriage, inventory management) Pyle Leasing (equipment rental and leasing, driver leasing)
100 <sup>92</sup>	Navajo Shippers Commerce City, Colo. Donald Digby, President	168,000 168,000	0.0	5,500 N/A	N/A	1,130 N/A	559 company tractors 357 owner-operator tractors 1,750 trailers	Navajo Express (refrigerated TL)  Digby Van (dry van TL — includes assets of Transportation Management Services)  Navajo Logistics (freight brokerage)

#### **TT For-Hire 100 Footnotes:**

www.navajo.com

- **1.** FedEx Corp. revenue and net income are for 12 months ended May 31, 2005, and May 31, 2004. Employee number includes owner-operators. Company tractors are for FedEx Freight only.
- **2.** Yellow Roadway revenue and net income are pro forma results as if acquisition of USF Corp. had occurred on Jan. 1, 2003.
- **3.** DHL revenue is gross revenue for operations in North and South America. Equipment and employee numbers do not include owner-operators or employees of subcontractors that provide pickup and delivery services and staff for some of DHL's freight terminal facilities.
- **4.** CNF net income is for continuing operations. Equipment numbers are for Con-Way Transportation Services only.
- **5.** Exel Americas revenue includes gross revenue for contract logistics and transportation management.
- **6.** Sirva Inc. revenue and net income is for nine months ended Sept. 30, 2004, and Sept. 30, 2003.
- 7. Prime Inc. revenue and net income are for 12 months ended April 1, 2005, and March 31, 2004.
- **8.** Celadon Group revenue and net income are for 12 months ended June 30, 2004, and June 30, 2003.

- 9. Mullen Transportation employee number includes owner-operators.
- **10.** Velocity Express revenue and income for 12 months ended July 3, 2004, and June 28, 2003.
- 11. Dynamex Inc. revenue is for fiscal years July 31, 2004, and July 31, 2003.
- 12. Forward Air employee number includes full- and part-time workers.

#### Notes:

( ) Parenthesis indicate losses.

N/A means not available or not applicable.

Revenue and net income for Canadian companies are shown in U.S. dollars at the average rate of exchange during the time period listed, as calculated by Bloomberg News. For calendar 2004 it was US\$1 = C\$1.30.

**Key:** NYSE: New York Stock Exchange; Nasdaq: Nasdaq National Market; AMEX: American Stock Exchange; OTCBB: Over-The-Counter Bulletin Board; TSE: Toronto Stock Exchange.

## Hispanic Drivers, Motor Carriers Starting to Seek Out Each Other

**By Marc Levy** Associated Press

READING, Pa. — Jose Frias scrubbed a chicken processing plant for six years, never earning more than \$8.50 an hour. Tomas Rodriguez lost his factory job making door knobs and tools in December. And Alfonso Lua left his native Mexico 26 years ago to pick U.S. fruit and vegetables for \$10,000 a year.

Now, Frias and Rodriguez are learning to be longhaul truck drivers while Lua has been driving big rigs for seven years, making six times what he brought home from the orchards.

"This is easier, this is better," Lua said, standing beside his bright red rig at a terminal in York, Pa. "I don't work [outdoors] in the hot weather or the cold weather. I'm in my truck, I have air conditioning and I have heat."

Their quests for more job security and better wages led them down a road that driver-starved trucking companies are hoping more Hispanics will follow.

Beset by an aging work force and high turnover, trucking companies that traditionally culled drivers from middle America are recruiting in urban Hispanic communities, advertising in Spanish, appealing to high school students and setting up booths at job fairs.

Truck-driving schools also are responding to demand from the industry and from Hispanics hungry for better-paying jobs that do not require fluent English.

Hispanics are the country's fastest-growing ethnic group, accounting for an estimated one-seventh of the nation's 1.3 million longhaul truckers, the same proportion as in the overall U.S. population.

The industry currently faces a 20,000-driver shortfall that could balloon to 110,000 by 2014, a figure that doesn't include the approximately 219,000 truckers expected to retire during that period, according to a study commissioned by American Trucking Associations, an industry group.

To close the gap, companies want trucking to be attractive to Hispanics, who are joining the broader U.S. work force and filling one of every three job openings, according to the Bureau of Labor Statistics.

"In correlation to the growth of the [Hispanic] population, we're not reaching out as fast as we should," said Larry Johnson, president of the Nebraska Trucking Association.

So Johnson's organization has sought to establish a presence in heavily Hispanic south Omaha, where it sponsors stay-in-school

Schneider National of Green Bay, Wis., the country's largest truckload carrier, has tapped Hispanic business groups for help in placing Spanish-language advertisements and participating in job fairs.

U.S. Xpress Enterprises, Chat-

tanooga, Tenn., is advertising in Spanish for drivers and seeking Spanish-speaking recruiters, payroll clerks and dispatchers to cushion the arrival of more Hispanic drivers. The ads have prompted calls from drivers and student drivers born in Colombia, Mexico, Cuba and Puerto

"If you keep doing business like

you did yesterday, you're eventually going to get run over," said Gary Kelley, a U.S. Xpress vice president. "It's going to be difficult and expensive, but it's going to be well worth the investment.

Truckers make an average of \$14.83 an hour, according to 2003 Department of Labor statistics, nearly triple the national minimum wage of \$5.15 an hour.

Frias, 40, a native of the Dominican Republic who speaks little English, said a Hispanic friend told him he was making almost double what Frias earned on a sanitation crew at the chicken-processing plant. Rodriguez, 49, who is bilingual and grew up in Reading, said his job will be safer as a trucker, particularly if he becomes an owner-operator.

"They can't ship our trucks

overseas," Rodriguez said. Lua, 39, has driven a truck for J.P. Donmoyer Inc. for seven years, hauling limestone, ash and building materials across the eastern United States. He keeps a photograph of his two children next to the steering wheel, and earns \$60,000 or more a year driving 60 hours a week.



# That's a plus.

When you're making purchasing decisions that affect the future of your fleet, you want expert guidance to light the way. And none is brighter than the proven counsel of the ArvinMeritor field sales/service representatives and product engineers. Recognized for over 1,150 years of combined industry experience, our professionals provide unmatched consultation for innovative truck and trailer technology solutions – like DriveTrain Plus'' – that deliver superior driver comfort, control, performance and reduced maintenance.

Your fleet – and your business performance – depends on how well your drivetrain and brake components and systems work together. That's where our expertise can make the difference.

You can also count on ArvinMeritor guidance down the road. Our responsive aftermarket parts and distribution system offers a broad portfolio of leading brands, including Meritor," Meritor WABCO, Euclid® and Gabriel®

For the expertise you need to chart the best course, plus one-stop shopping for parts, service and support, call our Customer Service Center at 800-535-5560.

Complete system. Complete support.



807014 AninWerter, Inc.

DriveTrain Plus:

The Complete

System

#### **Sector Analysis**

# Truckload Carriers Lead Revenue Gains of 2004

By Daniel P. Bearth Senior Features Writer

usiness boomed across all trucking sectors in 2004 ers to 7.8% for refrigerated truckload carriers, based on a review of operating results for the TRANSPORT TOPICS 100 and a select number of other large forhire carriers.

Revenue for a group of 27 large

creased 14.7% to \$27.19 billion in 2004, and sector leader Yellow Roadway was poised to extend its lead with the acquisition of the No. 4 carrier, USF Corp., in May.

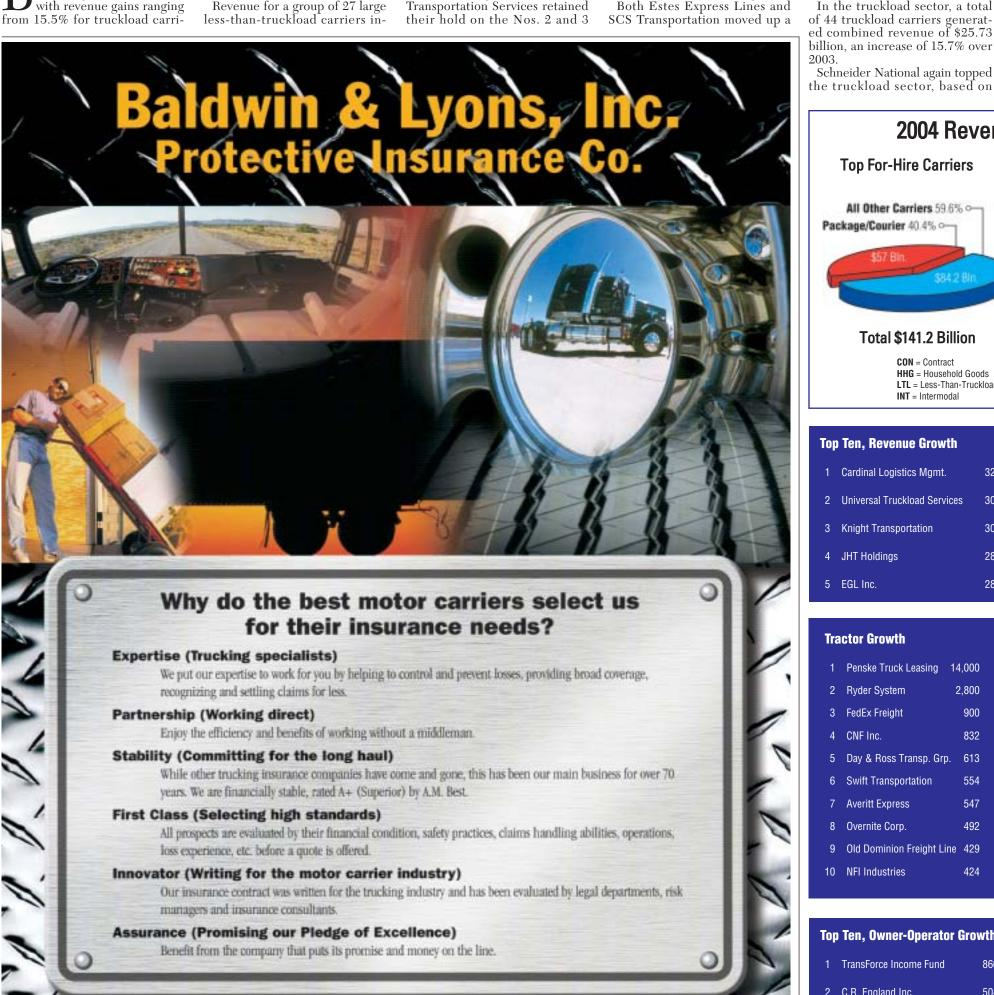
FedEx Freight and Con-Way Transportation Services retained spots in the LTL sector, while the Ño. 5 carrier, Overnite Corp., was expected to become part of UPS Inc. after approval by Overnite shareholders of UPS' \$1.2 billion buyout offer on Aug. 4.

Both Estes Express Lines and

notch in the rankings, coming in at Nos. 7 and 8, respectively. Watkins Motor Lines moved down the list to No. 9 and Old Dominion Freight Line repeated at No. 10 on the list.

In the truckload sector, a total of 44 truckload carriers generated combined revenue of \$25.73 billion, an increase of 15.7% over

Schneider National again topped



Baldwin & Lyons, Inc.
Protective Insurance Company

(800) 644-5501 www.baldwinandlyons.

#### 2004 Revenue

#### **Top For-Hire Carriers**

All Other Carriers 59.6% -

#### Total \$141.2 Billion

CON = Contract **HHG** = Household Goods LTL = Less-Than-Truckload INT = Intermodal

1	Cardinal Logistics Mgmt.	32.3%
2	Universal Truckload Services	30.4
3	Knight Transportation	30.1
4	JHT Holdings	28.3
5	EGL Inc.	28.0

_	Ttydor Gystom	2,000	
3	FedEx Freight	900	
4	CNF Inc.	832	
5	Day & Ross Transp. Grp.	613	
6	Swift Transportation	554	
7	Averitt Express	547	
8	Overnite Corp.	492	

424

#### Top Ten. Owner-Operator Growth

1	TransForce Income Fund	860
2	C.R. England Inc.	508
3	Schneider National	400
4	Bridge Terminal Transport	306
5	J.B. Hunt Transport Services	292

#### For-Hire Carriers

total revenue that includes its Schneider Logistics unit. Swift Transportation claimed the No. 2 position, moving ahead of J.B. Hunt Transport Services and Crete Carriers and CRST International moved ahead of Covenant Transport, which dropped to No. 9 from No. 7 on the sector list. Werner Enterprises and U.S. Xpress Enterprises remained at Nos. 5 and 6, respectively, in the truckload sector.

Swift, J.B. Hunt, Werner, U.S. Xpress and Covenant are owners of Transplace Inc., a logistics company with revenues that are not included in the parent com-

panies' totals.

Revenue for 10 refrigerated truckload carriers rose 7.8% to \$3.41 billion. There was little change in the market shares of refrigerated carriers, with Prime Inc. continuing to lead the field, followed by C.R. England Inc. and Frozen Food Express Industries.

A group of nine tank truck carriers saw revenue grow by 13% to \$2.51 billion from \$2.22 billion. Quality Distribution ranked

No. 1 and Trimac Transportation was No. 2, same as last year.

Household goods carriers generated \$5.33 billion in 2004, an increase of 9.6% from 2003, with all six companies in the sector sharing evenly in the gains.

Vehicle haulers saw a jump of 7.8% in revenue to \$2.51 billion from \$2.33 billion, a turnaround from a year ago when combined revenue for the seven carriers was essentially flat. Allied Hold-

ings retained its No. 1 rank, but JHT Holdings moved into the No. 2 spot ahead of Performance Transportation Services.

A group of four intermodal carriers posted a healthy 12.4% gain in revenue to \$2.56 billion. J.B. Hunt Intermodal topped the list, followed by Pacer International and drayage specialists Bridge Terminal Transport and Boadlink USA

nal Transport and Roadlink USA.
In the contract carriage and logistics sector, 14 carriers gen-

erated a combined \$14.96 billion in net revenue last year vs. \$13.55 billion in 2003, a gain of 10.4%. The sector is headed by Exel Americas, followed by UPS Supply Chain Solutions.

A group of six package and express carriers generated revenue of \$56.95 billion, a gain of 12.3% over 2003. UPS and FedEx dominated the sector, with DHL Express coming in third.

# Excluding Package/ Courier Sector VEH 3% Total \$84.2 Billion

6 Exel Americas 27.4
7 Landstar System 26.5
8 NFI Industries 26.3
9 Kenan Advantage Group 25.8

23.4


10 Old Dominion Freight Line

REF = Refrigerated TL = Truckload TANK = Tank Truck VEH = Vehicle

#### **Trailer Growth** 1 Yellow Roadway 3,366 TransForce Income Fund 2,916 UPS Inc. 2,539 G.I. Trucking 2,202 1,980 Estes Express Lines U.S. Xpress Enterprises 1,966 Cardinal Logistics Mgmt. 1,658 Old Dominion Freight Line 1,638 **Averitt Express** 10 Penske Truck Leasing 1,500

6 Watkins Associated Industries 270
7 Mercer Transportation 250
8 Cardinal Logistics Management 196
9 Anderson Trucking Service 155
10 Roadrunner-Dawes 142

Sources: Company reports



EVERY BUSINESS HAS SPECIAL ISSUES. LUCKILY, THAT'S OUR SPECIALTY. At LaSalle, we've stuck by the trucking industry through good times and bad, giving us plenty of insight into the issues affecting your business. Now, for example, skyrocketing insurance premiums are making it hard to keep your vehicles on the road. More than ever, you need financing options from our trucking specialists. Whatever it takes to keep expanding. Or at the very least, keep those trucks moving. Call Tom O' Bryant in the Surface Transportation Group: 312-904-2233.





#### **RANKING OF TOP FOR-HIRE CARRIERS BY SECTOR**

NK									
	COMPANY	2004	REVENUE (000) 2003	% CHANGE	RANK	COMPANY	2004	REVENUE (000) 2003	% CH
	ESS-THAN-TRUCKLO	AD			TE	RUCKLOAD			
	ELLOW ROADWAY CORP.	\$6,767,485	\$5,942,556	13.9	1 SCH	INEIDER NATIONAL INC.	\$3,200,000	\$2,900,000	1(
	EDEX FREIGHT	3,217,000	2,689,000	19.6		IFT TRANSPORTATION CO.	2,826,201	2,397,655	17
	CON-WAY TRANSPORTATION SERVICES	2,604,004	2,212,597	17.7	3 J.B.	HUNT TRANSPORT SERVICES	2,786,200	2,433,500	14
	JSF CORP.	2,005,330	1,898,668	5.6	4 LAN	IDSTAR SYSTEM	2,019,936	1,596,571	26
	OVERNITE CORP.	1,647,461	1,475,463	11.7	5 WEF	RNER ENTERPRISES	1,678,043	1,457,766	15
	ABF FREIGHT SYSTEM	1,590,000	1,347,078	18.0	6 U.S.	. XPRESS ENTERPRISES	1,105,656	930,509	18
	STES EXPRESS LINES	1,003,651	864,813	16.1	7 CRE	TE CARRIER CORP.	820,636	745,000	10
	SCS TRANSPORTATION	982,300	827,359	18.7	8 CRS	ST INTERNATIONAL	617,627	525,362	17
	VATKINS MOTOR LINES	967,468	865,676	11.8	9 COV	/ENANT TRANSPORT	603,622	582,457	3
	OLD DOMINION FREIGHT LINE	824,051	667,531	23.4	10 NFI	INDUSTRIES	603,307	477,600	26
	AVERITT EXPRESS	704,233	625,948	12.5	11 HEA	ARTLAND EXPRESS	457,086	405,116	1:
	SOUTHEASTERN FREIGHT LINES	642,077	559,146	14.8		GHT TRANSPORTATION	442,288	340,069	3
	RANSFORCE INCOME FUND	451,945	283,846	59.2	13 INTE	ERSTATE DISTRIBUTOR CO.	433,505	368,592	1
	YNDEN INC.	450,000	400,000	12.5	14 AND	DERSON TRUCKING SERVICE	422,718	359,931	1
	AAA COOPER TRANSPORTATION	447,136	408,000	9.6		RT TRANSIT	404,159	351,345	1
	SHEVELL GROUP	410,500	399,200	2.8		ITRACT FREIGHTERS INC.	400,400	362,100	1
	CENTRAL FREIGHT LINES	386,601	389,696	-0.8		ADON GROUP	397,923	367,105	8
	ROADRUNNER-DAWES	335,970	301,307	11.5		' & ROSS TRANSPORTATION GROUP	365,216	307,297	1
	/ITRAN CORP.	303,017	270,189	12.2		NEY CORP.	365,000	315,856	1
	ORWARD AIR CORP.	282,197	241,517	16.8		A TRUCK	363,105	298,663	2
	PITT OHIO EXPRESS	221,752	205,470	7.9		LLEN TRANSPORTATION	362,063	324,081	1
	G.I. TRUCKING	215,000	194,699	10.4		VERSAL TRUCKLOAD SERVICES	362,000	277,700	3
	A. DUIE PYLE INC.	168,062	143,000	17.5		M. TRANSPORTATION SERVICES	325,066	301,038	8
	PJAX FREIGHT SYSTEM	150,000	124,858	20.1		MCAR INDUSTRIES	305,900	308,300	
	MILAN EXPRESS	141,000	120,300	17.2		NSFORCE INCOME FUND	299,861	204,670	4
	DAYLIGHT TRANSPORT	135,000	115,000	17.4		RCER TRANSPORTATION CO.	293,660	230,498	4
	VILSON TRUCKING CORP.	134,757	123,224	9.4		ITRANS INCOME FUND	267,463	209,305	2
	otal Less-Than-Truckload	27,187,997	23,696,141	14.7		INSPORT CORP. OF AMERICA	258,408	258,859	
	JSF Corp. revenue includes LTL segment only. Company	y was purchased by Yellov	Roadway Corp. May 24.			ORITY AMERICA	252,000	232,000	
	JSF Corp. revenue includes LTL segment only. Compan ynden Inc. revenue includes Lynden Transport, plus tru hevell Group revenue includes New England Motor Frei	uckload, freight forwarding ight plus fruckload wareh	and air freight and barge	operations. nerations	30 ACE	TRANSPORTATION	237,380	197,120	2
		·9···, p····	y	F		STERN EXPRESS	220,000	212,000	
	TANK					CHALL TRUCK LINES	208,615	187,733	
	IANK					EHL TRANSPORT	206,900	184,649	
	QUALITY DISTRIBUTION	622,015	565,440	10.0		S CARRIERS	205,307	175,217	
	FRIMAC TRANSPORTATION SYSTEM	515,563	464,000	11.1		IOLD TRANSPORTATION SERVICES	199,400	175,816	•
	KENAN ADVANTAGE GROUP	459,036	364,910	25.8		THWAY MOTOR XPRESS	189,001	165,329	1
	SUPERIOR BULK LOGISTICS	204,626	199,887	2.4		ROW TRUCKING	182,600	150,438	2
	GROENDYKE TRANSPORT	157,000	138,167	13.6		VERICK TRANSPORTATION	166,026	130,832	2
	SCHNEIDER NATIONAL BULK CARRIERS	150,200	135,943	10.5		CON TRANSPORT	164,525	152,000	
	ENTERPRISE TRANSPORTATION	144,370	129,736	11.3		'D BROS. TRANSPORTATION	154,284	134,345	1
	A&R TRANSPORT INC.	136,000	117,000	16.2		LAS & MAVIS SPECIALIZED CARRIERS	150,000	130,000	1
	ACIT IIIANOI OITI INO.								
	TANKSTAR LISA INC		,			VAN SYSTEMS LLC	137,000	112,707	2
	TANKSTAR USA INC. Total Tank	123,187	108,420	13.6	43 CLA	RKE INC.	134,630	172,689	-:
	TANKSTAR USA INC. <b>Total Tank</b> Schneider National Bulk Carriers, A&R Transport and Ta	123,187 <b>2,511,997</b>	108,420 <b>2,223,503</b>	13.6 <b>13.0</b>	43 CLA 44 USF	RKE INC. GLEN MOORE	134,630 133,725	172,689 128,071	-
	Total Tank	123,187 <b>2,511,997</b>	108,420 <b>2,223,503</b>	13.6 <b>13.0</b>	43 CLA 44 USF <b>Tota</b> Schr	RKE INC. GLEN MOORE <b>al Truckload</b> neider National Inc. revenue includes Schneider Lor	134,630 133,725 <b>25,728,442</b> gistics.	172,689 128,071 <b>22,277,891</b>	-
	Total Tank	123,187 <b>2,511,997</b>	108,420 <b>2,223,503</b>	13.6 <b>13.0</b>	43 CLA 44 USF <b>Tota</b> Schr Com	RKE INC. GLEN MOORE  al Truckload  neider National Inc. revenue includes Schneider Lo, icar Industries revenue includes operations of Com	134,630 133,725 <b>25,728,442</b> gistics. mercial Carrier Corp., Coas	172,689 128,071 <b>22,277,891</b>	-
	<b>Fotal Tank</b> Schneider National Bulk Carriers, A&R Transport and Ta	123,187 <b>2,511,997</b> ankstar USA revenue are fr	108,420 <b>2,223,503</b>	13.6 <b>13.0</b>	43 CLA 44 USF <b>Tota</b> Schr Com	RKE INC. GLEN MOORE <b>al Truckload</b> neider National Inc. revenue includes Schneider Lor	134,630 133,725 <b>25,728,442</b> gistics. mercial Carrier Corp., Coas	172,689 128,071 <b>22,277,891</b>	-
	Total Tank Schneider National Bulk Carriers, A&R Transport and Ta	123,187 <b>2,511,997</b>	108,420 <b>2,223,503</b> om Bulk Transporter mag	13.6 <b>13.0</b> pazine.	43 CLA 44 USF Tota Schr Com	RKE INC. GLEN MOORE Al Truckload neider National Inc. revenue includes Schneider Lo, icar Industries revenue includes operations of Com	134,630 133,725 <b>25,728,442</b> gistics. mercial Carrier Corp., Coas	172,689 128,071 <b>22,277,891</b> stal Transport and Midwe	-: 1 st Coast Tr
	Total Tank Schneider National Bulk Carriers, A&R Transport and Ta  REFRIGERATED  PRIME INC.	123,187 <b>2,511,997</b> ankstar USA revenue are fr 587,208	108,420 <b>2,223,503</b> om Bulk Transporter mag 559,153	13.6 13.0 pazine.	43 CLA 44 USF Tota Schr Com  CCC	RKE INC. GLEN MOORE Al Truckload neider National Inc. revenue includes Schneider Lo, icar Industries revenue includes operations of Com ONTRACT/LOGISTIC L AMERICAS*	134,630 133,725 <b>25,728,442</b> gistics. mercial Carrier Corp., Coast	172,689 128,071 <b>22,277,891</b> stal Transport and Midwe	-: 1 st Coast Tr
	Total Tank Schneider National Bulk Carriers, A&R Transport and Ta REFRIGERATED PRIME INC. C.R. ENGLAND INC.	123,187 <b>2,511,997</b> ankstar USA revenue are fr 587,208 508,659	108,420 <b>2,223,503</b> om Bulk Transporter mag 559,153 499,881	13.6 13.0 azine. 5.0 1.8	43 CLA 44 USF Tota Schr Com  1 EXE 2 UPS	RKE INC. GLEN MOORE AT Truckload neider National Inc. revenue includes Schneider Lor icar Industries revenue includes operations of Com ONTRACT/LOGISTIC CL AMERICAS* SUPPLY CHAIN SOLUTIONS	134,630 133,725 <b>25,728,442</b> gistics. mercial Carrier Corp., Coast <b>S</b> 2,725,000 2,346,000	172,689 128,071 <b>22,277,891</b> stal Transport and Midwe 2,519,000 2,126,000	- 1 st Coast Tr
	Total Tank Schneider National Bulk Carriers, A&R Transport and Ta REFRIGERATED PRIME INC. C.R. ENGLAND INC. FROZEN FOOD EXPRESS INDUSTRIES	123,187 <b>2,511,997</b> ankstar USA revenue are fr 587,208 508,659 474,400	108,420 <b>2,223,503</b> om Bulk Transporter mag 559,153 499,881 422,000	13.6 13.0 sazine. 5.0 1.8 12.4	43 CLA 44 USF Tota Schr Com  1 EXE 2 UPS 3 SCH	RKE INC. GLEN MOORE AT Truckload neider National Inc. revenue includes Schneider Lor car Industries revenue includes operations of Com ONTRACT/LOGISTIC CL AMERICAS* S SUPPLY CHAIN SOLUTIONS HNEIDER NATIONAL*	134,630 133,725 <b>25,728,442</b> gistics. mercial Carrier Corp., Coas 2,725,000 2,346,000 1,462,000	172,689 128,071 <b>22,277,891</b> stal Transport and Midwe 2,519,000 2,126,000 1,309,000	st Coast Ti
	Total Tank Schneider National Bulk Carriers, A&R Transport and Ta  REFRIGERATED  PRIME INC. C.R. ENGLAND INC. PROZEN FOOD EXPRESS INDUSTRIES MARTEN TRANSPORT	123,187 <b>2,511,997</b> ankstar USA revenue are fr 587,208 508,659 474,400 380,048	108,420 <b>2,223,503</b> om Bulk Transporter mag 559,153 499,881 422,000 334,667	13.6 13.0 13.0 5.0 1.8 12.4 13.6	43 CLA 44 USF Tota Schr Com  1 EXE 2 UPS 3 SCH 4 RYE	RKE INC. GLEN MOORE AT Truckload neider National Inc. revenue includes Schneider Lor neider National Inc. revenue includes Operations of Com ONTRACT/LOGISTIC LAMERICAS* SUPPLY CHAIN SOLUTIONS HNEIDER NATIONAL* DER SUPPLY CHAIN SOLUTIONS*	134,630 133,725 <b>25,728,442</b> gistics. mercial Carrier Corp., Coast <b>5</b> 2,725,000 2,346,000 1,462,000 1,443,000	172,689 128,071 <b>22,277,891</b> stal Transport and Midwe 2,519,000 2,126,000 1,309,000 1,468,000	st Coast Ti
	Total Tank Schneider National Bulk Carriers, A&R Transport and Ta  REFRIGERATED  PRIME INC. C.R. ENGLAND INC. PROZEN FOOD EXPRESS INDUSTRIES MARTEN TRANSPORT  STEVENS TRANSPORT	123,187 <b>2,511,997</b> ankstar USA revenue are fr 587,208 508,659 474,400 380,048 371,000	108,420 <b>2,223,503</b> om Bulk Transporter mag 559,153 499,881 422,000 334,667 303,000	13.6 13.0 13.0 5.0 1.8 12.4 13.6 22.4	43 CLA 44 USF Tota Schr Com  1 EXE 2 UPS 3 SCH 4 RYE 5 BAX	RKE INC. GLEN MOORE AT Truckload neider National Inc. revenue includes Schneider Logicar Industries revenue includes operations of Com ONTRACT/LOGISTIC L AMERICAS* S SUPPLY CHAIN SOLUTIONS HNEIDER NATIONAL* DER SUPPLY CHAIN SOLUTIONS* (GLOBAL*	134,630 133,725 <b>25,728,442</b> gistics. mercial Carrier Corp., Coast <b>S</b> 2,725,000 2,346,000 1,462,000 1,443,000 1,341,000	172,689 128,071 22,277,891 stal Transport and Midwe 2,519,000 2,126,000 1,309,000 1,468,000 1,180,000	st Coast T
	Total Tank Schneider National Bulk Carriers, A&R Transport and Ta  REFRIGERATED  PRIME INC. C.R. ENGLAND INC. FROZEN FOOD EXPRESS INDUSTRIES MARTEN TRANSPORT STEVENS TRANSPORT KLLM INC.	123,187 <b>2,511,997</b> ankstar USA revenue are fr 587,208 508,659 474,400 380,048 371,000 264,727 228,978 216,100	108,420 <b>2,223,503</b> om Bulk Transporter mag 559,153 499,881 422,000 334,667 303,000 251,889 204,321 218,200	13.6 13.0 13.0 5.0 1.8 12.4 13.6 22.4 5.1 12.1 -1.0	43 CLA 44 USF Tota Schr Com  1 EXE 2 UPS 3 SCH 4 RYE 5 BAX 6 PEN	RKE INC. GLEN MOORE Al Truckload neider National Inc. revenue includes Schneider Logicar Industries revenue includes operations of Com  ONTRACT/LOGISTIC  L AMERICAS* S SUPPLY CHAIN SOLUTIONS HNEIDER NATIONAL* DER SUPPLY CHAIN SOLUTIONS* (GLOBAL* ISKE LOGISTICS*	134,630 133,725 <b>25,728,442</b> gistics. mercial Carrier Corp., Coast <b>S</b> 2,725,000 2,346,000 1,462,000 1,443,000 1,341,000 866,000	172,689 128,071 22,277,891 stal Transport and Midwe 2,519,000 2,126,000 1,309,000 1,468,000 1,180,000 748,000	1 st Coast Tr
	Total Tank Schneider National Bulk Carriers, A&R Transport and Tale REFRIGERATED  PRIME INC. C.R. ENGLAND INC. PROZEN FOOD EXPRESS INDUSTRIES MARTEN TRANSPORT STEVENS TRANSPORT KLLM INC. CENTRAL REFRIGERATED SERVICE COMCAR INDUSTRIES SHAFFER TRUCKING	123,187 <b>2,511,997</b> ankstar USA revenue are fr  587,208 508,659 474,400 380,048 371,000 264,727 228,978 216,100 209,631	108,420 <b>2,223,503</b> om Bulk Transporter mag 559,153 499,881 422,000 334,667 303,000 251,889 204,321 218,200 199,841	13.6 13.0 13.0 5.0 1.8 12.4 13.6 22.4 5.1 12.1 -1.0 4.9	43 CLA 44 USF Tota Schr Com  1 EXE 2 UPS 3 SCH 4 RYE 5 BAX 6 PEN 7 EAG	RKE INC. GLEN MOORE Al Truckload neider National Inc. revenue includes Schneider Logicar Industries revenue includes operations of Com  CONTRACT/LOGISTIC  LAMERICAS* SUPPLY CHAIN SOLUTIONS HNEIDER NATIONAL* DER SUPPLY CHAIN SOLUTIONS* (GLOBAL* ISKE LOGISTICS* GLE GLOBAL LOGISTICS	134,630 133,725 <b>25,728,442</b> gistics. mercial Carrier Corp., Coast <b>S</b> 2,725,000 2,346,000 1,462,000 1,443,000 1,341,000 866,000 865,824	172,689 128,071 22,277,891 stal Transport and Midwe 2,519,000 2,126,000 1,309,000 1,468,000 1,180,000 748,000 735,252	st Coast T
	Total Tank Schneider National Bulk Carriers, A&R Transport and Tale REFRIGERATED  PRIME INC. C.R. ENGLAND INC. FROZEN FOOD EXPRESS INDUSTRIES MARTEN TRANSPORT STEVENS TRANSPORT KLLM INC. CENTRAL REFRIGERATED SERVICE COMCAR INDUSTRIES SHAFFER TRUCKING NAVAJO SHIPPERS	123,187 <b>2,511,997</b> ankstar USA revenue are fr  587,208 508,659 474,400 380,048 371,000 264,727 228,978 216,100 209,631 168,000	108,420 <b>2,223,503</b> om Bulk Transporter mag 559,153 499,881 422,000 334,667 303,000 251,889 204,321 218,200 199,841 168,000	13.6 13.0 13.0 5.0 1.8 12.4 13.6 22.4 5.1 12.1 -1.0 4.9 0.0	43 CLA 44 USF Tota Schrr Com  1 EXE 2 UPS 3 SCH 4 RYE 5 BAX 6 PEN 7 EAG 8 J.B.	RKE INC. GLEN MOORE Al Truckload neider National Inc. revenue includes Schneider Logicar Industries revenue includes operations of Com  CONTRACT/LOGISTIC  LAMERICAS* SUPPLY CHAIN SOLUTIONS INEIDER NATIONAL* DER SUPPLY CHAIN SOLUTIONS* (GLOBAL* ISKE LOGISTICS* BLE GLOBAL LOGISTICS HUNT DEDICATED CONTRACT SERVICE	134,630 133,725 <b>25,728,442</b> gistics. mercial Carrier Corp., Coast <b>S</b> 2,725,000 2,346,000 1,462,000 1,443,000 1,341,000 866,000 865,824 760,000	172,689 128,071 22,277,891 stal Transport and Midwe 2,519,000 2,126,000 1,309,000 1,468,000 1,180,000 748,000 735,252 671,200	st Coast T
	Total Tank Schneider National Bulk Carriers, A&R Transport and Tale REFRIGERATED  PRIME INC. C.R. ENGLAND INC. PROZEN FOOD EXPRESS INDUSTRIES MARTEN TRANSPORT STEVENS TRANSPORT KLLM INC. CENTRAL REFRIGERATED SERVICE COMCAR INDUSTRIES SHAFFER TRUCKING	123,187 <b>2,511,997</b> ankstar USA revenue are fr  587,208 508,659 474,400 380,048 371,000 264,727 228,978 216,100 209,631	108,420 <b>2,223,503</b> om Bulk Transporter mag 559,153 499,881 422,000 334,667 303,000 251,889 204,321 218,200 199,841	13.6 13.0 13.0 5.0 1.8 12.4 13.6 22.4 5.1 12.1 -1.0 4.9	43 CLA 44 USF Tota Schrr Com  1 EXE 2 UPS 3 SCH 4 RYE 5 BAX 6 PEN 7 EAG 8 J.B. 9 MEN	RKE INC. GLEN MOORE Al Truckload neider National Inc. revenue includes Schneider Logicar Industries revenue includes operations of Com  CONTRACT/LOGISTIC  LAMERICAS* SUPPLY CHAIN SOLUTIONS INEIDER NATIONAL* DER SUPPLY CHAIN SOLUTIONS* (GLOBAL* ISKE LOGISTICS* BLE GLOBAL LOGISTICS HUNT DEDICATED CONTRACT SERVICE NLO WORLDWIDE LOGISTICS*	134,630 133,725 <b>25,728,442</b> gistics. mercial Carrier Corp., Coast <b>S</b> 2,725,000 2,346,000 1,462,000 1,443,000 1,341,000 866,000 865,824 S 760,000 748,000	172,689 128,071 22,277,891 stal Transport and Midwe 2,519,000 2,126,000 1,309,000 1,468,000 748,000 748,000 735,252 671,200 681,000	st Coast Ti
	Total Tank Schneider National Bulk Carriers, A&R Transport and Tale PRIME INC. C.R. ENGLAND INC. PROZEN FOOD EXPRESS INDUSTRIES MARTEN TRANSPORT STEVENS TRANSPORT KLLM INC. CENTRAL REFRIGERATED SERVICE COMCAR INDUSTRIES SHAFFER TRUCKING NAVAJO SHIPPERS Total Refrigerated Prime Inc. revenue includes dry van. flatbed and tank op	123,187 <b>2,511,997</b> ankstar USA revenue are fr  587,208 508,659 474,400 380,048 371,000 264,727 228,978 216,100 209,631 168,000 <b>3,408,751</b> perations.	108,420 2,223,503 om Bulk Transporter mag 559,153 499,881 422,000 334,667 303,000 251,889 204,321 218,200 199,841 168,000 3,160,952	13.6 13.0 13.0 5.0 1.8 12.4 13.6 22.4 5.1 12.1 -1.0 4.9 0.0	43 CLA 44 USF Tota Schrr Com  CCC  1 EXE 2 UPS 3 SCH 4 RYE 5 BAX 6 PEN 7 EAG 8 J.B. 9 MEN 10 TNT	RKE INC. GLEN MOORE Al Truckload neider National Inc. revenue includes Schneider Logicar Industries revenue includes operations of Com  CONTRACT/LOGISTIC  L AMERICAS* S SUPPLY CHAIN SOLUTIONS INEIDER NATIONAL* DER SUPPLY CHAIN SOLUTIONS* (GLOBAL* ISKE LOGISTICS* GLE GLOBAL LOGISTICS HUNT DEDICATED CONTRACT SERVICE NLO WORLDWIDE LOGISTICS* ' LOGISTICS NORTH AMERICA*	134,630 133,725 <b>25,728,442</b> gistics. mercial Carrier Corp., Coast <b>S</b> 2,725,000 2,346,000 1,443,000 1,443,000 1,341,000 866,000 865,824 S 760,000 748,000 633,000	172,689 128,071 22,277,891 stal Transport and Midwer 2,519,000 2,126,000 1,309,000 1,468,000 748,000 748,000 735,252 671,200 681,000 592,000	st Coast T
	Total Tank Schneider National Bulk Carriers, A&R Transport and Tale REFRIGERATED  PRIME INC. C.R. ENGLAND INC. FROZEN FOOD EXPRESS INDUSTRIES MARTEN TRANSPORT STEVENS TRANSPORT KLLM INC. CENTRAL REFRIGERATED SERVICE COMCAR INDUSTRIES SHAFFER TRUCKING NAVAJO SHIPPERS Total Refrigerated	123,187 2,511,997 ankstar USA revenue are fr  587,208 508,659 474,400 380,048 371,000 264,727 228,978 216,100 209,631 168,000 3,408,751 perations. Shaw Express and Midwe	108,420 2,223,503 om Bulk Transporter mag 559,153 499,881 422,000 334,667 303,000 251,889 204,321 218,200 199,841 168,000 3,160,952 st Coast Transport.	13.6 13.0 13.0 5.0 1.8 12.4 13.6 22.4 5.1 12.1 -1.0 4.9 0.0	43 CLA 44 USF Tota Schr Com  CCC  1 EXE 2 UPS 3 SCH 4 RYE 5 BAX 6 PEN 7 EAG 8 J.B. 9 MEN 10 TNT 11 TRA	RKE INC. GLEN MOORE BITruckload neider National Inc. revenue includes Schneider Logicar Industries revenue includes operations of Com  CONTRACT/LOGISTIC  L AMERICAS* SUPPLY CHAIN SOLUTIONS HNEIDER NATIONAL* DER SUPPLY CHAIN SOLUTIONS* (GLOBAL* ISKE LOGISTICS* GLE GLOBAL LOGISTICS HUNT DEDICATED CONTRACT SERVICE NLO WORLDWIDE LOGISTICS* LOGISTICS NORTH AMERICA* LNSPORT INDUSTRIES HOLDINGS*	134,630 133,725 <b>25,728,442</b> gistics. mercial Carrier Corp., Coast <b>S</b> 2,725,000 2,346,000 1,443,000 1,443,000 1,341,000 866,000 865,824 5 760,000 748,000 633,000 560,000	172,689 128,071 22,277,891 stal Transport and Midwer 2,519,000 2,126,000 1,309,000 1,468,000 748,000 748,000 735,252 671,200 681,000 592,000 476,000	st Coast T
	Total Tank Schneider National Bulk Carriers, A&R Transport and Ta  REFRIGERATED  PRIME INC. C.R. ENGLAND INC. FROZEN FOOD EXPRESS INDUSTRIES MARTEN TRANSPORT STEVENS TRANSPORT KILM INC. CENTRAL REFRIGERATED SERVICE COMCAR INDUSTRIES SHAFFER TRUCKING NAVAJO SHIPPERS Total Refrigerated Prime Inc. revenue includes dry van, flatbed and tank op	123,187 2,511,997 ankstar USA revenue are fr  587,208 508,659 474,400 380,048 371,000 264,727 228,978 216,100 209,631 168,000 3,408,751 perations. Shaw Express and Midwe	108,420 2,223,503 om Bulk Transporter mag 559,153 499,881 422,000 334,667 303,000 251,889 204,321 218,200 199,841 168,000 3,160,952 st Coast Transport.	13.6 13.0 13.0 5.0 1.8 12.4 13.6 22.4 5.1 12.1 -1.0 4.9 0.0	43 CLA 44 USF Tota Schr Com  CCC  1 EXE 2 UPS 3 SCH 4 RYE 5 BAX 6 PEN 7 EAG 8 J.B. 9 MEN 10 TNT 11 TRA 12 RUA	RKE INC. GLEN MOORE BIT Truckload neider National Inc. revenue includes Schneider Logicar Industries revenue includes operations of Com  CONTRACT/LOGISTIC  LAMERICAS* SUPPLY CHAIN SOLUTIONS HNEIDER NATIONAL* DER SUPPLY CHAIN SOLUTIONS* GLOBAL* ISKE LOGISTICS* GLE GLOBAL LOGISTICS HUNT DEDICATED CONTRACT SERVICE NLO WORLDWIDE LOGISTICS* LOGISTICS NORTH AMERICA* LNSPORT INDUSTRIES HOLDINGS* AN TRANSPORT CORP.	134,630 133,725 <b>25,728,442</b> gistics. mercial Carrier Corp., Coast <b>S</b> 2,725,000 2,346,000 1,462,000 1,443,000 1,341,000 866,000 865,824 S  760,000 748,000 633,000 560,000 538,000	172,689 128,071 22,277,891 stal Transport and Midwer 2,519,000 2,126,000 1,309,000 1,468,000 748,000 748,000 735,252 671,200 681,000 592,000 476,000 500,000	st Coast T
	REFRIGERATED  PRIME INC. C.R. ENGLAND INC. FROZEN FOOD EXPRESS INDUSTRIES MARTEN TRANSPORT STEVENS TRANSPORT KILM INC. CENTRAL REFRIGERATED SERVICE COMCAR INDUSTRIES SHAFFER TRUCKING NAVAJO SHIPPERS Total Refrigerated Prime Inc. revenue includes operations of Willis davajo Shippers revenue includes operations of Navajo	123,187 2,511,997 ankstar USA revenue are fr  587,208 508,659 474,400 380,048 371,000 264,727 228,978 216,100 209,631 168,000 3,408,751 perations. Shaw Express and Midwe	108,420 2,223,503 om Bulk Transporter mag 559,153 499,881 422,000 334,667 303,000 251,889 204,321 218,200 199,841 168,000 3,160,952 st Coast Transport.	13.6 13.0 13.0 5.0 1.8 12.4 13.6 22.4 5.1 12.1 -1.0 4.9 0.0	43 CLA 44 USF Tota Schr Com  CCC  1 EXE 2 UPS 3 SCH 4 RYE 5 BAX 6 PEN 7 EAG 8 J.B. 9 MEN 10 TNT 11 TRA 12 RUA 13 DHL	RKE INC. GLEN MOORE BITruckload neider National Inc. revenue includes Schneider Logicar Industries revenue includes operations of Com  CONTRACT/LOGISTIC  L AMERICAS* S SUPPLY CHAIN SOLUTIONS HNEIDER NATIONAL* DER SUPPLY CHAIN SOLUTIONS* (GLOBAL* ISKE LOGISTICS* GLE GLOBAL LOGISTICS HUNT DEDICATED CONTRACT SERVICE NLO WORLDWIDE LOGISTICS* I LOGISTICS NORTH AMERICA* LNSPORT INDUSTRIES HOLDINGS* AN TRANSPORT CORP. L AMERICAS*	134,630 133,725 <b>25,728,442</b> gistics. mercial Carrier Corp., Coast <b>S</b> 2,725,000 2,346,000 1,462,000 1,443,000 1,341,000 866,000 865,824 760,000 748,000 633,000 560,000 538,000 411,000	172,689 128,071 22,277,891 stal Transport and Midwer 2,519,000 2,126,000 1,309,000 1,468,000 748,000 748,000 735,252 671,200 681,000 592,000 476,000 500,000 349,000	st Coast T
	Total Tank Schneider National Bulk Carriers, A&R Transport and Ta  REFRIGERATED  PRIME INC. C.R. ENGLAND INC. FROZEN FOOD EXPRESS INDUSTRIES MARTEN TRANSPORT STEVENS TRANSPORT KILM INC. CENTRAL REFRIGERATED SERVICE COMCAR INDUSTRIES SHAFFER TRUCKING NAVAJO SHIPPERS Total Refrigerated Prime Inc. revenue includes dry van, flatbed and tank op	123,187 2,511,997 ankstar USA revenue are fr  587,208 508,659 474,400 380,048 371,000 264,727 228,978 216,100 209,631 168,000 3,408,751 perations. Shaw Express and Midwe	108,420 2,223,503 om Bulk Transporter mag 559,153 499,881 422,000 334,667 303,000 251,889 204,321 218,200 199,841 168,000 3,160,952 st Coast Transport.	13.6 13.0 13.0 5.0 1.8 12.4 13.6 22.4 5.1 12.1 -1.0 4.9 0.0	43 CLA 44 USF Tota Schr Com  CCC  1 EXE 2 UPS 3 SCH 4 RYE 5 BAX 6 PEN 7 EAG 8 J.B. 9 MEN 10 TNT 11 TRA 12 RUA 13 DHL 14 CAR	RKE INC. GLEN MOORE BI Truckload neider National Inc. revenue includes Schneider Logicar Industries revenue includes operations of Com  CONTRACT/LOGISTIC  L AMERICAS* S SUPPLY CHAIN SOLUTIONS HNEIDER NATIONAL* DER SUPPLY CHAIN SOLUTIONS* (S GLOBAL* ISKE LOGISTICS* GLE GLOBAL LOGISTICS HUNT DEDICATED CONTRACT SERVICE NLO WORLDWIDE LOGISTICS* LOGISTICS NORTH AMERICA* ANSPORT INDUSTRIES HOLDINGS* AN TRANSPORT CORP.  L AMERICAS* RDINAL LOGISTICS MANAGEMENT	134,630 133,725 <b>25,728,442</b> gistics. mercial Carrier Corp., Coast <b>S</b> 2,725,000 2,346,000 1,462,000 1,443,000 1,341,000 866,000 865,824 S  760,000 748,000 633,000 560,000 538,000 411,000 264,694	172,689 128,071 22,277,891 stal Transport and Midwer 2,519,000 2,126,000 1,309,000 1,468,000 748,000 735,252 671,200 681,000 592,000 476,000 500,000 349,000 200,033	st Coast T
	REFRIGERATED  PRIME INC. C.R. ENGLAND INC. FROZEN FOOD EXPRESS INDUSTRIES MARTEN TRANSPORT STEVENS TRANSPORT KILM INC. CENTRAL REFRIGERATED SERVICE COMCAR INDUSTRIES SHAFFER TRUCKING NAVAJO SHIPPERS Total Refrigerated Prime Inc. revenue includes operations of Willis davajo Shippers revenue includes operations of Navajo	123,187 2,511,997 ankstar USA revenue are fr  587,208 508,659 474,400 380,048 371,000 264,727 228,978 216,100 209,631 168,000 3,408,751 perations. Shaw Express and Midwe	108,420 2,223,503 om Bulk Transporter mag 559,153 499,881 422,000 334,667 303,000 251,889 204,321 218,200 199,841 168,000 3,160,952 st Coast Transport.	13.6 13.0 13.0 5.0 1.8 12.4 13.6 22.4 5.1 12.1 -1.0 4.9 0.0	43 CLA 44 USF Tota Schrr Com  1 EXE 2 UPS 3 SCH 4 RYE 5 BAX 6 PEN 7 EAG 8 J.B. 9 MEN 10 TNT 11 TRA 12 RUA 13 DHL 14 CAR Tota	RKE INC. GLEN MOORE BIT Truckload Tr	134,630 133,725 <b>25,728,442</b> gistics. mercial Carrier Corp., Coast 2,725,000 2,346,000 1,462,000 1,443,000 1,341,000 866,000 865,824 760,000 748,000 633,000 560,000 538,000 411,000 264,694 <b>14,963,518</b>	172,689 128,071 22,277,891 stal Transport and Midwer 2,519,000 2,126,000 1,309,000 1,468,000 748,000 735,252 671,200 681,000 592,000 476,000 500,000 349,000 200,033 13,554,485	st Coast T
	REFRIGERATED  PRIME INC. C.R. ENGLAND INC. FROZEN FOOD EXPRESS INDUSTRIES MARTEN TRANSPORT STEVENS TRANSPORT SCHUM INC. CENTRAL REFRIGERATED SERVICE COMCAR INDUSTRIES SHAFFER TRUCKING NAVAJO SHIPPERS FOTAL REfrigerated Prime Inc. revenue includes dry van, flatbed and tank op Comcar Industries revenue includes operations of Willis Javajo Shippers revenue includes operations of Navajo	123,187 2,511,997 ankstar USA revenue are fr  587,208 508,659 474,400 380,048 371,000 264,727 228,978 216,100 209,631 168,000 3,408,751 perations. Shaw Express and Midwe Express and Digby Truck N	108,420 2,223,503 om Bulk Transporter mag 559,153 499,881 422,000 334,667 303,000 251,889 204,321 218,200 199,841 168,000 3,160,952 st Coast Transport.	13.6 13.0 13.0 5.0 1.8 12.4 13.6 22.4 5.1 12.1 -1.0 4.9 0.0 7.8	43 CLA 44 USF Tota Schrr Com  1 EXE 2 UPS 3 SCH 4 RYE 5 BAX 6 PEN 7 EAG 8 J.B. 9 MEN 10 TNT 11 TRA 12 RUA 13 DHL 14 CAR Tota	RKE INC. GLEN MOORE BI Truckload neider National Inc. revenue includes Schneider Logicar Industries revenue includes operations of Com  CONTRACT/LOGISTIC  L AMERICAS* S SUPPLY CHAIN SOLUTIONS HNEIDER NATIONAL* DER SUPPLY CHAIN SOLUTIONS* (S GLOBAL* ISKE LOGISTICS* GLE GLOBAL LOGISTICS HUNT DEDICATED CONTRACT SERVICE NLO WORLDWIDE LOGISTICS* LOGISTICS NORTH AMERICA* ANSPORT INDUSTRIES HOLDINGS* AN TRANSPORT CORP.  L AMERICAS* RDINAL LOGISTICS MANAGEMENT	134,630 133,725 <b>25,728,442</b> gistics. mercial Carrier Corp., Coast 2,725,000 2,346,000 1,462,000 1,443,000 1,341,000 866,000 865,824 760,000 748,000 633,000 560,000 538,000 411,000 264,694 <b>14,963,518</b>	172,689 128,071 22,277,891 stal Transport and Midwer 2,519,000 2,126,000 1,309,000 1,468,000 748,000 735,252 671,200 681,000 592,000 476,000 500,000 349,000 200,033 13,554,485	st Coast Ti
	Total Tank Schneider National Bulk Carriers, A&R Transport and Tale REFRIGERATED  PRIME INC. C.R. ENGLAND INC. FROZEN FOOD EXPRESS INDUSTRIES MARTEN TRANSPORT STEVENS TRANSPORT KILLM INC. CENTRAL REFRIGERATED SERVICE COMCAR INDUSTRIES SHAFFER TRUCKING NAVAJO SHIPPERS Total Refrigerated Prime Inc. revenue includes dry van, flatbed and tank op Comcar Industries revenue includes operations of Willis Javajo Shippers revenue includes operations of Navajo  HOUSEHOLD  JNIGROUP INC.	123,187 2,511,997 ankstar USA revenue are fr  587,208 508,659 474,400 380,048 371,000 264,727 228,978 216,100 209,631 168,000 3,408,751 perations. Shaw Express and Midwe Express and Digby Truck N	108,420 2,223,503 om Bulk Transporter mag 559,153 499,881 422,000 334,667 303,000 251,889 204,321 218,200 199,841 168,000 3,160,952 st Coast Transport.	13.6 13.0 13.0 5.0 1.8 12.4 13.6 22.4 5.1 12.1 -1.0 4.9 0.0 7.8	43 CLA 44 USF Tota Schr Com  CCC  1 EXE 2 UPS 3 SCH 4 RYE 5 BAX 6 PEN 7 EAG 8 J.B. 9 MEN 10 TNT 11 TRA 12 RUA 13 DHL 14 CAR Tota Revenue for o	RKE INC. GLEN MOORE BI Truckload Tru	134,630 133,725 <b>25,728,442</b> gistics. mercial Carrier Corp., Coast 2,725,000 2,346,000 1,462,000 1,443,000 1,341,000 866,000 865,824 760,000 748,000 633,000 560,000 538,000 411,000 264,694 <b>14,963,518</b>	172,689 128,071 22,277,891 stal Transport and Midwer 2,519,000 2,126,000 1,309,000 1,468,000 748,000 735,252 671,200 681,000 592,000 476,000 500,000 349,000 200,033 13,554,485	st Coast Ti
	Total Tank Schneider National Bulk Carriers, A&R Transport and Tale REFRIGERATED  PRIME INC. C.R. ENGLAND INC. FROZEN FOOD EXPRESS INDUSTRIES MARTEN TRANSPORT STEVENS TRANSPORT KILLM INC. CENTRAL REFRIGERATED SERVICE COMCAR INDUSTRIES SHAFFER TRUCKING NAVAJO SHIPPERS Total Refrigerated Prime Inc. revenue includes dry van, flatbed and tank op Comcar Industries revenue includes operations of Willis Vavajo Shippers revenue includes operations of Navajo  HOUSEHOLD  JNIGROUP INC. SIRVA INC.	123,187 2,511,997 ankstar USA revenue are fr  587,208 508,659 474,400 380,048 371,000 264,727 228,978 216,100 209,631 168,000 3,408,751 perations. Shaw Express and Midwe Express and Digby Truck N	108,420 2,223,503 om Bulk Transporter mag 559,153 499,881 422,000 334,667 303,000 251,889 204,321 218,200 199,841 168,000 3,160,952 st Coast Transport. /an.	13.6 13.0 13.0 13.0 13.0 1.8 12.4 13.6 22.4 5.1 12.1 -1.0 4.9 0.0 7.8	43 CLA 44 USF Tota Schr Com  CCC  1 EXE 2 UPS 3 SCH 4 RYE 5 BAX 6 PEN 7 EAG 8 J.B. 9 MEN 10 TNT 11 TRA 12 RUA 13 DHL 14 CAR Tota Revenue for o	RKE INC. GLEN MOORE BIT Truckload Tr	134,630 133,725 <b>25,728,442</b> gistics. mercial Carrier Corp., Coast 2,725,000 2,346,000 1,462,000 1,443,000 1,341,000 866,000 865,824 760,000 748,000 633,000 560,000 538,000 411,000 264,694 <b>14,963,518</b>	172,689 128,071 22,277,891 stal Transport and Midwer 2,519,000 2,126,000 1,309,000 1,468,000 748,000 735,252 671,200 681,000 592,000 476,000 500,000 349,000 200,033 13,554,485	st Coast T
	REFRIGERATED  PRIME INC. C.R. ENGLAND INC. FROZEN FOOD EXPRESS INDUSTRIES MARTEN TRANSPORT STEVENS TRANSPORT KILM INC. CENTRAL REFRIGERATED SERVICE COMCAR INDUSTRIES SHAFFER TRUCKING NAVAJO SHIPPERS Total Refrigerated Prime Inc. revenue includes dry van, flatbed and tank op Comcar Industries revenue includes operations of Willis viavajo Shippers revenue includes operations of Navajo  HOUSEHOLD  JNIGROUP INC. SIRVA INC. ATLAS WORLD GROUP	123,187 2,511,997 ankstar USA revenue are fr  587,208 508,659 474,400 380,048 371,000 264,727 228,978 216,100 209,631 168,000 3,408,751 perations. Shaw Express and Midwe Express and Digby Truck N	108,420 2,223,503 om Bulk Transporter mag 559,153 499,881 422,000 334,667 303,000 251,889 204,321 218,200 199,841 168,000 3,160,952 st Coast Transport. /an.  1,808,694 1,602,900 766,000	13.6 13.0 13.0 13.0 13.0 1.8 12.4 13.6 22.4 5.1 12.1 -1.0 4.9 0.0 7.8	43 CLA 44 USF Tota Schrift Com  CCC  1 EXE 2 UPS 3 SCH 4 RYE 5 BAX 6 PEN 7 EAG 8 J.B. 9 MEN 10 TNT 11 TRA 12 RUA 13 DHL 14 CAR Tota Revenue for C	RKE INC. GLEN MOORE BITruckload neider National Inc. revenue includes Schneider Logicar Industries revenue includes operations of Component Industries in this sector is net revenue. *indicates Industries industries in this sector is net revenue. *Indicates Industries industries in this sector is net revenue. *Indicates Industries industries in this sector is net revenue. *Indicates Indicates In	134,630 133,725 <b>25,728,442</b> gistics. mercial Carrier Corp., Coast 2,725,000 2,346,000 1,462,000 1,443,000 1,341,000 866,000 865,824 S 760,000 748,000 633,000 560,000 538,000 411,000 264,694 <b>14,963,518</b> estimates are from Richar	172,689 128,071 22,277,891 stal Transport and Midwer 2,519,000 2,126,000 1,309,000 1,468,000 748,000 748,000 681,000 592,000 476,000 500,000 349,000 200,033 13,554,485 d Armstrong of Armstrong	st Coast T
	REFRIGERATED  PRIME INC. C.R. ENGLAND INC. FROZEN FOOD EXPRESS INDUSTRIES MARTEN TRANSPORT STEVENS TRANSPORT KILM INC. CENTRAL REFRIGERATED SERVICE COMCAR INDUSTRIES SHAFFER TRUCKING NAVAJO SHIPPERS Total Refrigerated Prime Inc. revenue includes dry van, flatbed and tank op Comcar Industries revenue includes operations of Willis Vavajo Shippers revenue includes operations of Navajo  HOUSEHOLD  JNIGROUP INC. SIRVA INC. ATLAS WORLD GROUP GRAEBEL COS.	123,187 2,511,997 ankstar USA revenue are fr  587,208 508,659 474,400 380,048 371,000 264,727 228,978 216,100 209,631 168,000 3,408,751 perations. Shaw Express and Midwe Express and Digby Truck N  1,994,783 1,710,401 860,000 323,723	108,420 2,223,503 om Bulk Transporter mag 559,153 499,881 422,000 334,667 303,000 251,889 204,321 218,200 199,841 168,000 3,160,952 st Coast Transport. /an.  1,808,694 1,602,900 766,000 303,443	13.6 13.0 13.0 13.0 13.0 1.8 12.4 13.6 22.4 5.1 12.1 -1.0 4.9 0.0 7.8	43 CLA 44 USF Tota Schrift Com  CCC  1 EXE 2 UPS 3 SCH 4 RYE 5 BAX 6 PEN 7 EAG 8 J.B. 9 MEN 10 TNT 11 TRA 12 RUA 13 DHL 14 CAR Tota Revenue for C	RKE INC. GLEN MOORE BITruckload neider National Inc. revenue includes Schneider Logicar Industries revenue includes operations of Composition	134,630 133,725 <b>25,728,442</b> gistics. mercial Carrier Corp., Coast 2,725,000 2,346,000 1,462,000 1,443,000 1,341,000 866,000 865,824 S 760,000 748,000 633,000 560,000 538,000 411,000 264,694 <b>14,963,518</b> estimates are from Richar	172,689 128,071 22,277,891 stal Transport and Midwer 2,519,000 2,126,000 1,309,000 1,468,000 748,000 748,000 681,000 592,000 476,000 500,000 349,000 200,033 13,554,485 d Armstrong of Armstrong	st Coast Ti
	REFRIGERATED  PRIME INC. C.R. ENGLAND INC. FROZEN FOOD EXPRESS INDUSTRIES MARTEN TRANSPORT STEVENS TRANSPORT GLIM INC. CENTRAL REFRIGERATED SERVICE COMCAR INDUSTRIES SHAFFER TRUCKING NAVAJO SHIPPERS Total Refrigerated Prime Inc. revenue includes dry van, flatbed and tank op Comcar Industries revenue includes operations of Willis Vavajo Shippers revenue includes operations of Navajo  HOUSEHOLD  JNIGROUP INC. SIRVA INC. ATLAS WORLD GROUP GRAEBEL COS. BEKINS WORLDWIDE	123,187 2,511,997 ankstar USA revenue are fr  587,208 508,659 474,400 380,048 371,000 264,727 228,978 216,100 209,631 168,000 3,408,751 perations. Shaw Express and Midwe Express and Digby Truck N  1,994,783 1,710,401 860,000 323,723 232,230	108,420 2,223,503 om Bulk Transporter mag 559,153 499,881 422,000 334,667 303,000 251,889 204,321 218,200 199,841 168,000 3,160,952 st Coast Transport. /an.  1,808,694 1,602,900 766,000 303,443 197,803	13.6 13.0 13.0 13.0 13.0 1.8 12.4 13.6 22.4 5.1 12.1 -1.0 4.9 0.0 7.8	43 CLA 44 USF Tota Schrift Com  CCC  1 EXE 2 UPS 3 SCH 4 RYE 5 BAX 6 PEN 7 EAG 8 J.B. 9 MEN 10 TNT 11 TRA 12 RUA 13 DHL 14 CAR Tota Revenue for G	RKE INC. GLEN MOORE BITruckload neider National Inc. revenue includes Schneider Logicar Industries revenue includes operations of Composition	134,630 133,725 <b>25,728,442</b> gistics. mercial Carrier Corp., Coast <b>2</b> ,725,000 2,346,000 1,462,000 1,443,000 1,341,000 866,000 865,824 S 760,000 748,000 633,000 560,000 538,000 411,000 264,694 <b>14,963,518</b> estimates are from Richar	172,689 128,071 22,277,891 stal Transport and Midwer 2,519,000 2,126,000 1,309,000 1,468,000 748,000 748,000 681,000 592,000 476,000 500,000 349,000 200,033 13,554,485 d Armstrong of Armstrong	st Coast TI
	REFRIGERATED  PRIME INC. C.R. ENGLAND INC. FROZEN FOOD EXPRESS INDUSTRIES MARTEN TRANSPORT STEVENS TRANSPORT GLIM INC. CENTRAL REFRIGERATED SERVICE COMCAR INDUSTRIES SHAFFER TRUCKING NAVAJO SHIPPERS Total Refrigerated Prime Inc. revenue includes dry van, flatbed and tank op Comcar Industries revenue includes operations of Willis Javajo Shippers revenue includes operations of Navajo  HOUSEHOLD  JNIGROUP INC. SIRVA INC. ATLAS WORLD GROUP GRAEBEL COS. BEKINS WORLDWIDE SUDDATH COS.	123,187 2,511,997 ankstar USA revenue are fr  587,208 508,659 474,400 380,048 371,000 264,727 228,978 216,100 209,631 168,000 3,408,751 perations. s Shaw Express and Midwe Express and Digby Truck V  1,994,783 1,710,401 860,000 323,723 232,230 211,473 5,332,610	108,420 2,223,503 om Bulk Transporter mag 559,153 499,881 422,000 334,667 303,000 251,889 204,321 218,200 199,841 168,000 3,160,952 st Coast Transport. /an.  1,808,694 1,602,900 766,000 303,443 197,803 185,000	13.6 13.0 13.0 13.0 13.0 1.8 12.4 13.6 22.4 5.1 12.1 -1.0 4.9 0.0 7.8	43 CLA 44 USF Tota Schrift Com  CCC  1 EXE 2 UPS 3 SCH 4 RYE 5 BAX 6 PEN 7 EAG 8 J.B. 9 MEN 10 TNT 11 TRA 12 RUA 13 DHL 14 CAR Tota Revenue for C	RKE INC. GLEN MOORE BITruckload neider National Inc. revenue includes Schneider Logicar Industries revenue includes operations of Composition	134,630 133,725 <b>25,728,442</b> gistics. mercial Carrier Corp., Coast <b>3</b> 2,725,000 2,346,000 1,462,000 1,443,000 1,341,000 866,000 865,824 S 760,000 748,000 633,000 560,000 538,000 411,000 264,694 <b>14,963,518</b> estimates are from Richar	172,689 128,071 22,277,891 stal Transport and Midwer 2,519,000 2,126,000 1,309,000 1,468,000 1,180,000 748,000 735,252 671,200 681,000 592,000 476,000 500,000 349,000 200,033 13,554,485 d Armstrong of Armstrone	st Coast TI
	REFRIGERATED  PRIME INC. C.R. ENGLAND INC. FROZEN FOOD EXPRESS INDUSTRIES MARTEN TRANSPORT STEVENS TRANSPORT SCHUMINC. CENTRAL REFRIGERATED SERVICE COMCAR INDUSTRIES SHAFFER TRUCKING NAVAJO SHIPPERS Total Refrigerated Prime Inc. revenue includes dry van, flatbed and tank op Comcar Industries revenue includes operations of Willis Vavajo Shippers revenue includes operations of Navajo  HOUSEHOLD  JNIGROUP INC. SIRVA INC. ATLAS WORLD GROUP GRAEBEL COS. BEKINS WORLDWIDE SUDDATH COS. Total Household Sirva Inc. revenue is for nine months ended Sept. 30, 20	123,187 2,511,997 ankstar USA revenue are fr  587,208 508,659 474,400 380,048 371,000 264,727 228,978 216,100 209,631 168,000 3,408,751 perations. s Shaw Express and Midwe Express and Digby Truck V  1,994,783 1,710,401 860,000 323,723 232,230 211,473 5,332,610	108,420 2,223,503 om Bulk Transporter mag 559,153 499,881 422,000 334,667 303,000 251,889 204,321 218,200 199,841 168,000 3,160,952 st Coast Transport. /an.  1,808,694 1,602,900 766,000 303,443 197,803 185,000	13.6 13.0 13.0 13.0 13.0 1.8 12.4 13.6 22.4 5.1 12.1 -1.0 4.9 0.0 7.8	43 CLA 44 USF Tota Schrift Com  1 EXE 2 UPS 3 SCH 4 RYE 5 BAX 6 PEN 7 EAG 8 J.B. 9 MEN 10 TNT 11 TRA 12 RUA 13 DHL 14 CAR Tota Revenue for c	RKE INC. GLEN MOORE BITruckload neider National Inc. revenue includes Schneider Logicar Industries revenue includes operations of Composition	134,630 133,725 <b>25,728,442</b> gistics. mercial Carrier Corp., Coast <b>2</b> ,725,000 2,346,000 1,462,000 1,443,000 1,341,000 866,000 865,824 S 760,000 748,000 633,000 560,000 538,000 411,000 264,694 <b>14,963,518</b> estimates are from Richar	172,689 128,071 22,277,891 stal Transport and Midwer 2,519,000 2,126,000 1,309,000 1,468,000 748,000 748,000 681,000 592,000 476,000 500,000 349,000 200,033 13,554,485 d Armstrong of Armstrong	st Coast Ti
	REFRIGERATED  PRIME INC. C.R. ENGLAND INC. FROZEN FOOD EXPRESS INDUSTRIES MARTEN TRANSPORT STEVENS TRANSPORT GLIM INC. COMMORA INDUSTRIES COMMORA INDUSTRIES SHAFFER TRUCKING NAVAJO SHIPPERS FOTAL Refrigerated Prime Inc. revenue includes dry van, flatbed and tank op Comcar Industries revenue includes operations of Willis Mavajo Shippers revenue includes operations of Navajo  HOUSEHOLD  JNIGROUP INC. SIRVA INC. ATLAS WORLD GROUP GRAEBEL COS. BEKINS WORLDWIDE SUDDATH COS. FOTAL VEHICLE	123,187 2,511,997 ankstar USA revenue are fr  587,208 508,659 474,400 380,048 371,000 264,727 228,978 216,100 209,631 168,000 3,408,751 perations. s Shaw Express and Midwe Express and Digby Truck V  1,994,783 1,710,401 860,000 323,723 232,230 211,473 5,332,610  004.	108,420 2,223,503 om Bulk Transporter mag 559,153 499,881 422,000 334,667 303,000 251,889 204,321 218,200 199,841 168,000 3,160,952 st Coast Transport. /an.  1,808,694 1,602,900 766,000 303,443 197,803 185,000 4,863,840	13.6 13.0 13.0 13.0 13.0 1.8 12.4 13.6 22.4 5.1 12.1 -1.0 4.9 0.0 7.8	43 CLA 44 USF Tota Schrr Com  CCC  1 EXE 2 UPS 3 SCH 4 RYE 5 BAX 6 PEN 7 EAG 8 J.B. 9 MEN 10 TNT 11 TRA 12 RUA 13 DHL 14 CAR Tota Revenue for C	RKE INC. GLEN MOORE BITruckload neider National Inc. revenue includes Schneider Logicar Industries revenue includes operations of Composition	134,630 133,725 <b>25,728,442</b> gistics. mercial Carrier Corp., Coast <b>S</b> 2,725,000 2,346,000 1,462,000 1,443,000 1,341,000 866,000 865,824 S 760,000 748,000 633,000 560,000 538,000 411,000 264,694 <b>14,963,518</b> estimates are from Richar	172,689 128,071 22,277,891 stal Transport and Midwer  2,519,000 2,126,000 1,309,000 1,468,000 1,180,000 748,000 735,252 671,200 681,000 592,000 476,000 500,000 349,000 200,033 13,554,485 d Armstrong of Armstrone  936,200 923,100 235,000 178,816	st Coast Ti
	REFRIGERATED  PRIME INC. C.R. ENGLAND INC. FROZEN FOOD EXPRESS INDUSTRIES MARTEN TRANSPORT STEVENS TRANSPORT SCHUMINC. CENTRAL REFRIGERATED SERVICE COMCAR INDUSTRIES SHAFFER TRUCKING NAVAJO SHIPPERS Total Refrigerated Prime Inc. revenue includes dry van, flatbed and tank op Comcar Industries revenue includes operations of Willis Vavajo Shippers revenue includes operations of Navajo  HOUSEHOLD  JNIGROUP INC. SIRVA INC. ATLAS WORLD GROUP GRAEBEL COS. BEKINS WORLDWIDE SUDDATH COS. Total Household Sirva Inc. revenue is for nine months ended Sept. 30, 20	123,187 2,511,997 ankstar USA revenue are fr  587,208 508,659 474,400 380,048 371,000 264,727 228,978 216,100 209,631 168,000 3,408,751 perations. s Shaw Express and Midwe Express and Digby Truck V  1,994,783 1,710,401 860,000 323,723 232,230 211,473 5,332,610  004.	108,420 2,223,503 om Bulk Transporter mag 559,153 499,881 422,000 334,667 303,000 251,889 204,321 218,200 199,841 168,000 3,160,952 st Coast Transport. /an.  1,808,694 1,602,900 766,000 303,443 197,803 185,000 4,863,840	13.6 13.0 13.0 13.0 13.0 1.8 12.4 13.6 22.4 5.1 12.1 -1.0 4.9 0.0 7.8  10.3 6.7 12.3 6.7 17.4 14.3 9.6	43 CLA 44 USF Tota Schrr Com  CCC  1 EXE 2 UPS 3 SCH 4 RYE 5 BAX 6 PEN 7 EAG 8 J.B. 9 MEN 10 TNT 11 TRA 12 RUA 13 DHL 14 CAR Tota Revenue for C	RKE INC. GLEN MOORE al Truckload neider National Inc. revenue includes Schneider Logicar Industries revenue includes operations of Com  DNTRACT/LOGISTIC  L AMERICAS* SUPPLY CHAIN SOLUTIONS INEIDER NATIONAL* DER SUPPLY CHAIN SOLUTIONS* ALE GLOBAL* SKE LOGISTICS* GLE GLOBAL LOGISTICS HUNT DEDICATED CONTRACT SERVICE NLO WORLDWIDE LOGISTICS* LOGISTICS NORTH AMERICA* ANSPORT INDUSTRIES HOLDINGS* AN TRANSPORT CORP.  L AMERICAS* RDINAL LOGISTICS MANAGEMENT AL CONTRACT/LOGISTICS COMPANIES IN THE REPORT OF THE	134,630 133,725 <b>25,728,442</b> gistics. mercial Carrier Corp., Coast <b>S</b> 2,725,000 2,346,000 1,462,000 1,443,000 1,341,000 866,000 865,824 S 760,000 748,000 633,000 560,000 538,000 411,000 264,694 <b>14,963,518</b> estimates are from Richar	172,689 128,071 22,277,891 stal Transport and Midwer  2,519,000 2,126,000 1,309,000 1,468,000 1,180,000 748,000 735,252 671,200 681,000 592,000 476,000 500,000 349,000 200,033 13,554,485 d Armstrong of Armstrone  936,200 923,100 235,000 178,816	st Coast T
	REFRIGERATED  PRIME INC. C.R. ENGLAND INC. FROZEN FOOD EXPRESS INDUSTRIES MARTEN TRANSPORT STEVENS TRANSPORT GLIM INC. COMMORA INDUSTRIES MAYAJO SHIPPERS FOATAR REFRIGERATED SERVICE COMCAR INDUSTRIES SHAFFER TRUCKING NAVAJO SHIPPERS FOATAR REfrigerated Prime Inc. revenue includes dry van, flatbed and tank op Comcar Industries revenue includes operations of Willis JAVAJO SHIPPERS FOATAR REFRIGERATED  JUNIGROUP INC. SIRVA INC. ATLAS WORLD GROUP GRAEBEL COS. BEKINS WORLDWIDE SUDDATH COS. FOATAR VEHICLE  ALLIED HOLDINGS	123,187 2,511,997 ankstar USA revenue are fr  587,208 508,659 474,400 380,048 371,000 264,727 228,978 216,100 209,631 168,000 3,408,751 perations. s Shaw Express and Midwe Express and Digby Truck V  1,994,783 1,710,401 860,000 323,723 232,230 211,473 5,332,610  004.	108,420 2,223,503 om Bulk Transporter mag 559,153 499,881 422,000 334,667 303,000 251,889 204,321 218,200 199,841 168,000 3,160,952 st Coast Transport. /an.  1,808,694 1,602,900 766,000 303,443 197,803 185,000 4,863,840	13.6 13.0 13.0 13.0 13.0 1.8 12.4 13.6 22.4 5.1 12.1 -1.0 4.9 0.0 7.8	43 CLA 44 USF Tota Schrr Com  CCC  1 EXE 2 UPS 3 SCH- 4 RYE 5 BAX 6 PEN 7 EAG 8 J.B. 9 MEN 10 TNT 11 TRA 12 RUA 13 DHL 14 CAR Tota Revenue for com  IN  1 J.B. 2 PAC 3 BRIII 4 ROA Tota Pace	RKE INC. GLEN MOORE al Truckload neider National Inc. revenue includes Schneider Logicar Industries revenue includes operations of Combination of Combinatio	134,630 133,725 25,728,442 gistics. mercial Carrier Corp., Coast  2,725,000 2,346,000 1,462,000 1,443,000 1,341,000 866,000 865,824 S 760,000 748,000 633,000 560,000 538,000 411,000 264,694 14,963,518 estimates are from Richar  1,120,000 999,200 250,000 186,510 2,555,710 Pacer Cartage operations.	172,689 128,071 22,277,891 stal Transport and Midwer  2,519,000 2,126,000 1,309,000 1,468,000 1,180,000 748,000 735,252 671,200 681,000 592,000 476,000 500,000 349,000 200,033 13,554,485 d Armstrong of Armstrong 936,200 923,100 235,000 178,816 2,273,116	st Coast Ti
	REFRIGERATED  PRIME INC. C.R. ENGLAND INC. FROZEN FOOD EXPRESS INDUSTRIES MARTEN TRANSPORT STEVENS TRANSPORT GLIM INC. COMMORA INDUSTRIES COMMORA INDUSTRIES SHAFFER TRUCKING NAVAJO SHIPPERS FOTAL Refrigerated Prime Inc. revenue includes dry van, flatbed and tank op Comcar Industries revenue includes operations of Willis Mavajo Shippers revenue includes operations of Navajo  HOUSEHOLD  JNIGROUP INC. SIRVA INC. ATLAS WORLD GROUP GRAEBEL COS. BEKINS WORLDWIDE SUDDATH COS. FOTAL HOUSEHOLD  MOTOR VEHICLE  ALLIED HOLDINGS IHT HOLDINGS IHT HOLDINGS IHT HOLDINGS	123,187 2,511,997 ankstar USA revenue are fr  587,208 508,659 474,400 380,048 371,000 264,727 228,978 216,100 209,631 168,000 3,408,751 perations. s Shaw Express and Midwe Express and Digby Truck V  1,994,783 1,710,401 860,000 323,723 232,230 211,473 5,332,610  004.	108,420 2,223,503 om Bulk Transporter mag 559,153 499,881 422,000 334,667 303,000 251,889 204,321 218,200 199,841 168,000 3,160,952 st Coast Transport. /an.  1,808,694 1,602,900 766,000 303,443 197,803 185,000 4,863,840	13.6 13.0 13.0 13.0 13.0 13.0 13.0 13.0 13.0	43 CLA 44 USF Tota Schrr Com  CCC  1 EXE 2 UPS 3 SCH- 4 RYE 5 BAX 6 PEN 7 EAG 8 J.B. 9 MEN 10 TNT 11 TRA 12 RUA 13 DHL 14 CAR Tota Revenue for com  IN  1 J.B. 2 PAC 3 BRIII 4 ROA Tota Pace	RKE INC. GLEN MOORE al Truckload neider National Inc. revenue includes Schneider Logicar Industries revenue includes operations of Composition of Compositio	134,630 133,725 <b>25,728,442</b> gistics. mercial Carrier Corp., Coast <b>S</b> 2,725,000 2,346,000 1,462,000 1,443,000 1,341,000 866,000 865,824 S 760,000 748,000 633,000 560,000 538,000 411,000 264,694 <b>14,963,518</b> estimates are from Richar	172,689 128,071 22,277,891 stal Transport and Midwer  2,519,000 2,126,000 1,309,000 1,468,000 1,180,000 748,000 735,252 671,200 681,000 592,000 476,000 500,000 349,000 200,033 13,554,485 d Armstrong of Armstrone  936,200 923,100 235,000 178,816	st Coast TI
	REFRIGERATED  PRIME INC. C.R. ENGLAND INC. FROZEN FOOD EXPRESS INDUSTRIES MARTEN TRANSPORT STEVENS TRANSPORT GLIM INC. COMMORA INDUSTRIES COMMORA INCLUDES COMMORA INCLUDES COMMORA INCLUDE COMMORA INCLUDE COMMORA INC. COMMORA INCLUDE COMMORA INCLUDIO COMMORA COMMORA INCLUDIO COMMORA COMMOR	123,187 2,511,997 ankstar USA revenue are fr  587,208 508,659 474,400 380,048 371,000 264,727 228,978 216,100 209,631 168,000 3,408,751 perations. s Shaw Express and Midwe Express and Digby Truck V  1,994,783 1,710,401 860,000 323,723 232,230 211,473 5,332,610  004.	108,420 2,223,503 om Bulk Transporter mag 559,153 499,881 422,000 334,667 303,000 251,889 204,321 218,200 199,841 168,000 3,160,952 st Coast Transport. /an.  1,808,694 1,602,900 766,000 303,443 197,803 185,000 4,863,840  865,463 313,830 350,000 230,004	13.6 13.0 13.0 13.0 13.0 13.0 13.0 13.0 13.0	43 CLA 44 USF Tota Schrr Com  CCC  1 EXE 2 UPS 3 SCH- 4 RYE 5 BAX 6 PEN 7 EAG 8 J.B. 9 MEN 10 TNT 11 TRA 12 RUA 13 DHL 14 CAR Tota Revenue for C 1 NA 1 Pace  Pace  1 UPS	RKE INC. GLEN MOORE al Truckload neider National Inc. revenue includes Schneider Logicar Industries revenue includes operations of Combination of Combinatio	134,630 133,725 25,728,442 gistics. mercial Carrier Corp., Coast  2,725,000 2,346,000 1,462,000 1,443,000 1,341,000 866,000 865,824 S 760,000 748,000 633,000 560,000 538,000 411,000 264,694 14,963,518 estimates are from Richar  1,120,000 999,200 250,000 186,510 2,555,710 Pacer Cartage operations.	172,689 128,071 22,277,891 stal Transport and Midwer  2,519,000 2,126,000 1,309,000 1,468,000 1,180,000 748,000 735,252 671,200 681,000 592,000 476,000 500,000 349,000 200,033 13,554,485 d Armstrong of Armstrong 936,200 923,100 235,000 178,816 2,273,116	st Coast Ti
	REFRIGERATED  PRIME INC. C.R. ENGLAND INC. FROZEN FOOD EXPRESS INDUSTRIES MARTEN TRANSPORT STEVENS TRANSPORT KILLM INC. COMMORAL REFRIGERATED SERVICE COMMORAL INDUSTRIES MAYAJO SHIPPERS FOTAL REFRIGERATED SERVICE COMMORAL INDUSTRIES SHAFFER TRUCKING NAVAJO SHIPPERS FOTAL Refrigerated Prime Inc. revenue includes dry van, flatbed and tank op Commoral Industries revenue includes operations of Willis MAYAJO SHIPPERS FOTAL REFRIGERATED  PRIME INC. FOTAL REFRIGERATED SERVICE  PRIME INC. REVENUE INCLUDES OPERATIONS OF WILLIAM MAYAJO SHIPPERS FOTAL REFRIGERATED SERVICE  PRIME INC. FOTAL REFRIGERATED  PRIME INC. FOTAL REFRICERATED  PRIME INC. FOT	123,187 2,511,997 ankstar USA revenue are fr  587,208 508,659 474,400 380,048 371,000 264,727 228,978 216,100 209,631 168,000 3,408,751 perations. S Shaw Express and Midwe Express and Digby Truck V  1,994,783 1,710,401 860,000 323,723 232,230 211,473 5,332,610  004.  895,213 419,310 ES 345,000 230,744	108,420 2,223,503 om Bulk Transporter mag 559,153 499,881 422,000 334,667 303,000 251,889 204,321 218,200 199,841 168,000 3,160,952 st Coast Transport. /an.  1,808,694 1,602,900 766,000 303,443 197,803 185,000 4,863,840	13.6 13.0 13.0 13.0 13.0 13.0 13.0 13.0 13.0	43 CLA 44 USF Tota Schrr Com  CCC  1 EXE 2 UPS 3 SCH- 4 RYL 5 BAX 6 PEN 7 EAG 8 J.B. 9 MEN 10 TNT 11 TRA 12 RUA 13 DHL 14 CAR Tota Revenue for C  IN  1 J.B. 2 PAC 3 BRII 4 ROA Tota Pace  Pace  1 UPS 2 FED 3 DHI	RKE INC. GLEN MOORE al Truckload neider National Inc. revenue includes Schneider Logicar Industries revenue includes operations of Combination of Combinatio	134,630 133,725 25,728,442 gistics. mercial Carrier Corp., Coast  2,725,000 2,346,000 1,462,000 1,443,000 1,341,000 866,000 865,824 S 760,000 748,000 633,000 560,000 538,000 411,000 264,694 14,963,518 estimates are from Richar  1,120,000 999,200 250,000 186,510 2,555,710 Pacer Cartage operations.	172,689 128,071 22,277,891 stal Transport and Midwer  2,519,000 2,126,000 1,309,000 1,468,000 1,180,000 748,000 735,252 671,200 681,000 592,000 476,000 500,000 349,000 200,033 13,554,485 d Armstrong of Armstrong 936,200 923,100 235,000 178,816 2,273,116	st Coast T
	REFRIGERATED  PRIME INC. C.R. ENGLAND INC. FROZEN FOOD EXPRESS INDUSTRIES MARTEN TRANSPORT STEVENS TRANSPORT KILLM INC. COMMORAL REFRIGERATED SERVICE COMCAR INDUSTRIES MAYAJO SHIPPERS FOTAL REFRIGERATED SERVICE COMCAR INDUSTRIES SHAFFER TRUCKING NAVAJO SHIPPERS FOTAL REfrigerated Prime Inc. revenue includes dry van, flatbed and tank op Comcar Industries revenue includes operations of Willis MAYAJO SHIPPERS FOTAL REFRIGERATED  FOTAL REFRIGERATED SERVICE COMCAR INDUSTRIES SHAFFER TRUCKING NAVAJO SHIPPERS FOTAL REFRIGERATED  PRIME INC. FOTAL REFRIGERATED SERVICE SHAFFER TRUCKING NAVAJO SHIPPERS FOTAL REFRIGERATED SERVICE FOTAL REFRIGERATED FOTAL REFRICER FOTAL REFRIGERATED FOTAL REFRIGERATED FOTAL REFRIGERATED FOTAL REFRIGERATED FOTAL REFRIGERATED FOTAL REFRIGERATED FOTAL REFRICER FOTAL REFRIGERATED FOTAL REFRICER FOTAL REFRIGERATED FOTAL REFRICER FOT	123,187 2,511,997 ankstar USA revenue are fr  587,208 508,659 474,400 380,048 371,000 264,727 228,978 216,100 209,631 168,000 3,408,751 perations. s Shaw Express and Midwe Express and Digby Truck V  1,994,783 1,710,401 860,000 323,723 232,230 211,473 5,332,610  004.  895,213 419,310 ES 345,000 230,744 218,728	108,420 2,223,503 om Bulk Transporter mag 559,153 499,881 422,000 334,667 303,000 251,889 204,321 218,200 199,841 168,000 3,160,952 st Coast Transport. /an.  1,808,694 1,602,900 766,000 303,443 197,803 185,000 4,863,840  865,463 313,830 350,000 230,004 205,209	13.6 13.0 13.0 13.0 13.0 13.0 13.0 13.0 13.0	43 CLA 44 USF Tota Schrr Com  CCC  1 EXE 2 UPS 3 SCH- 4 RYL 5 BAX 6 PEN 7 EAG 8 J.B. 9 MEN 10 TNT 11 TRA 12 RUA 13 DHL 14 CAR Tota Revenue for C  IN  1 J.B. 2 PAC 3 BRII 4 ROA Tota Pace  Pace  1 UPS 2 FED 3 DHI 4 VEL	RKE INC. GLEN MOORE al Truckload neider National Inc. revenue includes Schneider Logicar Industries revenue includes operations of Combination of Combinatio	134,630 133,725 25,728,442 gistics. mercial Carrier Corp., Coast  2,725,000 2,346,000 1,462,000 1,443,000 1,341,000 866,000 865,824 S 760,000 748,000 633,000 560,000 538,000 411,000 264,694 14,963,518 estimates are from Richar  1,120,000 999,200 250,000 186,510 2,555,710 Pacer Cartage operations.  26,610,000 24,165,000 5,402,260 287,918	172,689 128,071 22,277,891 stal Transport and Midwer  2,519,000 2,126,000 1,309,000 1,468,000 1,180,000 748,000 735,252 671,200 681,000 592,000 476,000 500,000 349,000 200,033 13,554,485 d Armstrong of Armstrong 936,200 923,100 235,000 178,816 2,273,116	st Coast TI
	REFRIGERATED  PRIME INC. C.R. ENGLAND INC. FROZEN FOOD EXPRESS INDUSTRIES MARTEN TRANSPORT STEVENS TRANSPORT KILLM INC. COMMORAL REFRIGERATED SERVICE COMCAR INDUSTRIES SHAFFER TRUCKING NAVAJO SHIPPERS FOOD EXPRESS INDUSTRIES COMCAR INDUSTRIES COMCAR INDUSTRIES COMCAR INDUSTRIES CHAFFER TRUCKING NAVAJO SHIPPERS FOOD TO SHIPPERS	123,187 2,511,997 ankstar USA revenue are fr  587,208 508,659 474,400 380,048 371,000 264,727 228,978 216,100 209,631 168,000 3,408,751 perations. S Shaw Express and Midwe Express and Digby Truck V  1,994,783 1,710,401 860,000 323,723 232,230 211,473 5,332,610  004.  895,213 419,310 ES 345,000 230,744 218,728 203,792	108,420 2,223,503 om Bulk Transporter mag 559,153 499,881 422,000 334,667 303,000 251,889 204,321 218,200 199,841 168,000 3,160,952 st Coast Transport. /an.  1,808,694 1,602,900 766,000 303,443 197,803 185,000 4,863,840  865,463 313,830 350,000 230,004 205,209 181,484	13.6 13.0 13.0 13.0 13.0 13.0 13.0 13.0 13.0	43 CLA 44 USF Tota Schrr Com  CCC  1 EXE 2 UPS 3 SCH- 4 RYL 5 BAX 6 PEN 7 EAG 8 J.B. 9 MEN 10 TNT 11 TRA 12 RUA 13 DHL 14 CAR Tota Revenue for C  IN  1 J.B. 2 PAC 3 BRII 4 ROA Tota Pace  Pace  1 UPS 2 FED 3 DHI 4 VEL	RKE INC. GLEN MOORE al Truckload neider National Inc. revenue includes Schneider Logicar Industries revenue includes operations of Combination of Combinatio	134,630 133,725 25,728,442 gistics. mercial Carrier Corp., Coast  2,725,000 2,346,000 1,462,000 1,443,000 1,341,000 866,000 865,824 S 760,000 748,000 633,000 560,000 538,000 411,000 264,694 14,963,518 estimates are from Richar  1,120,000 999,200 250,000 186,510 2,555,710 Pacer Cartage operations.	172,689 128,071 22,277,891 stal Transport and Midwer  2,519,000 2,126,000 1,309,000 1,468,000 1,180,000 748,000 735,252 671,200 681,000 592,000 476,000 500,000 349,000 200,033 13,554,485 d Armstrong of Armstrong  936,200 923,100 235,000 178,816 2,273,116	st Coast T

#### For-Hire Carriers

## For-Hire Alphabetical Index

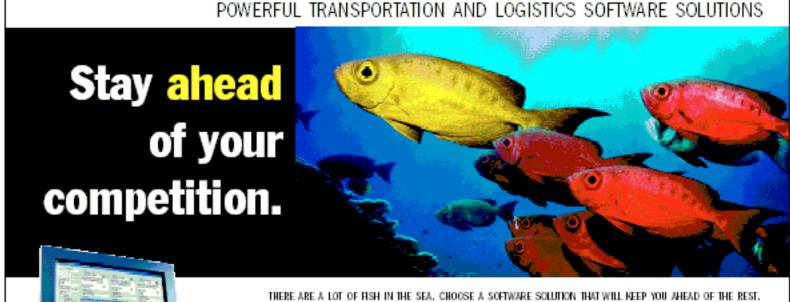
For-Hir	e Aipn
Name (Rank)	Page Number
A	
A&M Express A&M International	
A&R Transport Inc	
A. Duie Pyle Cos. (99)	
A. Duie Pyle Inc A. Duie Pyle Warehou	
& Distribution	
AAA Cooper Transpor	
(48) ABF Freight System .	
Ace Transportation	
(79)	19, 24
Active Transportation ADAM	
ADP Logistics	
Advantage Tank Lines	
Aero Bulk Carrier AirLand Forwarders .	
AirPro Holdings	
Alaska Marine Lines .	
Alaska West Express Allegiant Move	16
Management	10
Allen Freight Services	18
Allied Arthur Pierre Allied Automotive Gro	
Allied Holdings (25) .	
Allied Pickfords	10
Allied Van Lines Allied Varekamp	
American Eagle Lines	
American Trans-Freig	ht14
Anderson Trucking Se (51)	
Apex Logistics	
April	12
Arkansas Best Corp. ( Arnold Transportation	
Services (94)	
Arrow Logistics	20
Arrow Trucking Co. (9 ATC Leasing	
Atlas Terminal Co	
Atlas Van Lines Canad	da12
Atlas Van Lines Interr Atlas Van Lines	
Atlas World Group (2)	
Atlas World-Class Tra	vel12
ATS IncATS Logistics Service	
ATS Maritime Service	
ATS Specialized	
Auto Truck Transport Avail Resource	14
Management	12
Averitt Express (31) .	14, 24
Axis Group	12
В	
BAX Global (13)	
BDS Worldwide Bekins Co. (80)	
Bekins Van Lines	
Bekins Worldwide So	
Beneto Bulk Transpor Besner	
Boyd Bros. Transport	
Bridge Terminal	
Transport (78) Brookville Carriers	
Brookville Logistics .	18
Bulk Plus Logistics	
C	
C.R. England Inc. (42)	
C.W. Johnson Xpress Cage Transportation .	
cage transportation.	14

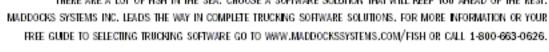
Canadian Freightways	12
Canpar	12
Capital Casualty	
Cardinal Logistics	
Management (75)	18, 24
Carrier Industries	16
Carry Transit	20
Cascade Carriers	17
Cassens Transport	
(92)	20, 24
CD&L Inc. (95)	
Celadon Canada	
Celadon East Transport Co.	
Celadon Group (55)	17, 24
Celadon Trucking Service	

Central Worldwide	
Central Freight Lines (56)	4 7 7 8 2 8 4 2 0 8 6 4
Sales10	3

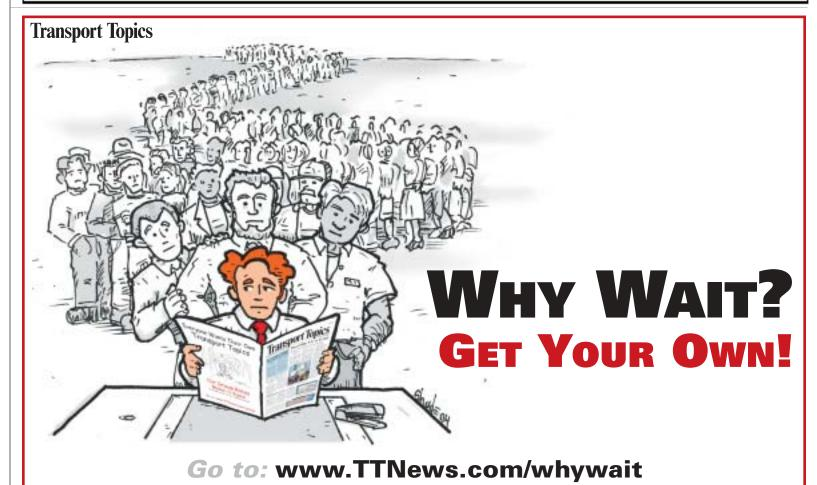
Concentrek Inc16
Contract Freighters Inc.
(54)17, 24
Contrans Income Fund (73)18, 24
Contrans Logistics18
Con-Way Air Express9
Con-Way Canada Express9
Con-Way Central Express9
Con-Way Mexico Express9
Con-Way NOW9
Con-Way Southern Express9
Con-Way Transportation
Services24
Con-Way Truckload9
Con-Way Western Express9
Cornerstone Relocation Group12

Covenant Transport
(36)14, 24
Cowan Systems LLC24
Crete Carrier Corp. (29)12, 24
CrossRoad Carriers17
CRST International (35)14, 24
CRST Logistics14
CRST Malone14
CRST Premier Transport14
CRST Van Expedited14
CTL Distribution16
D
Dallas & Mavis Specialized
Carriers14, 24
Dart Transit Co. (53)16, 24
(13)
(Continued on next page)










(Continued from previous page)	Heartland Express (46)16, 24	McDaniel Transportation	6 <b>0</b>	TransGuard Group10
	Highland Intermodal12	McGill Air		·
Data-Tronics	Highland Transport12	McNeill Express		
Day & Ross Inc17	Highway Transport12	Menlo Worldwide Logistics9, 2		
Day & Ross Transportation	Hoults Group10	Mercer Transportation	Quality Terminals14	
Group (60)17, 24	Huet International10	(69)18, 2		
Daylight Transport24	Hunt Transportation12	Meridian IQ		Transport Corp. of America (76)18, 24
Decker Transport18	Traine Transportation	Midwest Coast Transport		Transport Industries Holdings
Dedicated Contracted Logistics17	1	Milan Express		
DHL Americas (4)	InSite Logistics10	Milestone	•	
DHL Danzas Air & Ocean9	InterForce International12	Mill Creek Equipment		·
DHL Express	Intermodal Caribbean Express16	Mirald	-	·
DHL Solutions9	Interstate Distributor Co.	Mondor		
Digby Van20	(50)16, 24	Montkar		
Dynamex Inc. (71)18, 24	(30)10, 24	Motor Cargo Industries		
Dynasty Transportation19		Mullen Transportation	RoadLink USA New England20	
	J.B. Hunt Dedicated Contract	(63)17, 2		,
E	Services10, 24	(00)17, 2	Roadrunner-Dawes (66)18, 24	
E&L Transport Co17	J.B. Hunt Intermodal10, 24	N	Roadway Express9	
Eagle Global Logistics10, 24		National Association of	• •	
East Coast Transport	J.B. Hunt Transport Services		Roehl Transport (90)	
& Logistics18	(11)10, 24	Independent Truckers		
East West Motor Express20	J.B. Hunt Truckload10	National Distribution Centers	,	•
Eastern Freight Ways16	Jack Cooper Transport Co.	National Freight		
ECL Carriers18	(85)	Navajo Express		
Economy Transportation17	Jevic Transportation12	Navajo Logistics		
EGL Inc. (12)10	JHJ International Transportation	Navajo Shippers (100)20, 2		U.S. Xpress Enterprises (22)12, 2
England Logistics16	Co9	NEMF Today		U.S. Xpress1
Enterprise Transportation24	JHT Holdings (39)14, 24	NEMF World Transport	<u> </u>	
Epes Carriers (89)19, 24		New England Motor Freight		
Epes Logistics Services19	K	New Horizons Leasing2		
Epes Transport System19	KAG Logistics16	New Penn Motor Express		
Epic Express12	Kenan Advantage Group (45)16, 24	NFI Industries (37)14, 2	4 Schneider Finance9	
Estes Express Lines (23)12, 24	Kenan Transport16	NFI Interactive Logistics	4 Schneider Logistics9	Universal Am-Can Ltd1
Estes Leasing12	Kingsway Bulk Division12	NFI Real Estate	4 Schneider National (9)8, 24	Universal Contract Logistics1
Exel Americas (8)8, 24	Kingsway Transport12	Nordique	2 Schneider National Bulk	Universal Truckload Services
	Klemm Tank Lines16	North Canton Transfer	6 Carriers9, 24	Inc. (64)17, 2
Exel9	KLLM Inc18, 24	North American Van Lines		. ,
F	KLLM Transport Services	Northstar Passenger Services		· ·
Follow Transport 04	(74)18	· ·	SCS Transportation (24)12, 24	·
Falcon Transport24	Knight Transportation (49)16, 24	0	Select Daily Transport12	
Fastrax Transportation	Kungsholms10	Ocean World Lines/RF	Servicios de Transportacion	UPS Mail Innovations
FedEx Corp. (2)	3	International	•	
FedEx Custom Critical9	L	OD Domestic		
FedEx Express	Lacaille International12	OD Expedited		
FedEx Freight9, 24	Laidlaw Carriers18	OD Global		
FedEx Ground9	Land Span12	OD Technology		
FedEx Kinko's Office and	Land Transportation18	Oilfield Services		
Print Services9	Landstar Express America10	Old Dominion Freight Line	Sirva Relocation10	
FedEx Services9	Landstar Gemini10	(28)12, 2		USF Dugan
FedEx Trade Networks9	Landstar Inway10	Overnite Corp. (20)12, 2		
FFE Transportation Services16	Landstar Ligon10	Overnite Transportation		
Fillion Transport18		Overnite transportation		
Firm Transportation18	Landstar Logistics10 Landstar Ranger10	D.	Stevens Transport (59)17, 24 St-Lambert12	
FleetNet America10		DOW Intermedal		·
Forward Air Corp. (72)18, 24	Landstar System (14)10, 24	P&W Intermodal		
Freight Brokers of America17	LCT Transportation	P.A.M. Transport	8 Suddath International19	
	Carriago	DAM Transportation Comitees		
Frontier Transport Corp17	Services	P.A.M. Transportation Services	Suddath Logistics Group19	Vanliner Group1
Frozen Food Express	Leaseway Auto Carriers17	(67)18, 2	Suddath Logistics Group19 Suddath Relocation Systems19	Vanliner Group1 Vector SCM
Frontier Transport Corp17 Frozen Food Express Industries (44)16, 24	Leaseway Auto Carriers17 Lesco Transportation19	(67)18, 2 Pacer Cartage	Suddath Logistics Group19 Suddath Relocation Systems19 Suddath Transportation Services19	Vanliner Group1 Vector SCM
Frozen Food Express	Leaseway Auto Carriers	(67)	Suddath Logistics Group19 Suddath Relocation Systems19 Suddath Transportation Services19 SunBelt Furniture Xpress16	Vanliner Group
Frozen Food Express	Leaseway Auto Carriers17Lesco Transportation19Lesco Trucking Co19Levy Transport14	Pacer Cartage	Suddath Logistics Group	Vanliner Group
Frozen Food Express	Leaseway Auto Carriers17Lesco Transportation19Lesco Trucking Co.19Levy Transport14Lexicon Relocation19	Pacer Clobal Logistics Pacer International (16)	Suddath Logistics Group	Vanliner Group
Frozen Food Express Industries (44)16, 24	Leaseway Auto Carriers17Lesco Transportation19Lesco Trucking Co19Levy Transport14Lexicon Relocation19LHP Transportation Services14	Pacer Clobal Logistics Pacer International (16) Pacer Stacktrain	Suddath Logistics Group	Vanliner Group       1         Vector SCM       1         Velocity Express (70)       18, 2         Vitran Corp. (58)       17, 2         Vitran Express Canada       1         Vitran Express       1         Vitran Logistics       1
Frozen Food Express Industries (44)16, 24 <b>G</b> G & P Trucking14 G.I. Trucking (86)12, 19, 24	Leaseway Auto Carriers17Lesco Transportation19Lesco Trucking Co19Levy Transport14Lexicon Relocation19LHP Transportation Services14Lisa Motor Lines16	(67)	Suddath Logistics Group	Vanliner Group
Frozen Food Express Industries (44)	Leaseway Auto Carriers17Lesco Transportation19Lesco Trucking Co19Levy Transport14Lexicon Relocation19LHP Transportation Services14Lisa Motor Lines16Location Mirabel12	(67)	Suddath Logistics Group	Vanliner Group       1         Vector SCM       1         Velocity Express (70)       18, 2         Vitran Corp. (58)       17, 2         Vitran Express Canada       1         Vitran Express       1         Vitran Logistics       1
Frozen Food Express Industries (44)	Leaseway Auto Carriers17Lesco Transportation19Lesco Trucking Co19Levy Transport14Lexicon Relocation19LHP Transportation Services14Lisa Motor Lines16Location Mirabel12Louisiana Transportation17	(67)	Suddath Logistics Group	Vanliner Group       1         Vector SCM       1         Velocity Express (70)       18, 2         Vitran Corp. (58)       17, 2         Vitran Express Canada       1         Vitran Express       1         Vitran Logistics       1         W       Warren Transport       1
Frozen Food Express Industries (44)	Leaseway Auto Carriers17Lesco Transportation19Lesco Trucking Co19Levy Transport14Lexicon Relocation19LHP Transportation Services14Lisa Motor Lines16Location Mirabel12Louisiana Transportation17LTI Inc16	(67)	Suddath Logistics Group	Vanliner Group       1         Vector SCM       1         Velocity Express (70)       18, 2         Vitran Corp. (58)       17, 2         Vitran Express Canada       1         Vitran Express       1         Vitran Logistics       1         W       Warren Transport       1         Watkins Associated Industries (21)       1
Frozen Food Express Industries (44)	Leaseway Auto Carriers       17         Lesco Transportation       19         Lesco Trucking Co.       19         Levy Transport       14         Lexicon Relocation       19         LHP Transportation Services       14         Lisa Motor Lines       16         Location Mirabel       12         Louisiana Transportation       17         LTI Inc.       16         Lynden Air Cargo       16	(67)	Suddath Logistics Group       19         Suddath Relocation Systems       19         Suddath Transportation Services       19         SunBelt Furniture Xpress       16         Sunco Carriers       12         Super Service       17         Superflo Inc       20         Superior Bulk Logistics (91)       20         Superior Carriers       20         Swift Transportation Co. (10)       10         Y       17	Vanliner Group       1         Vector SCM       1         Velocity Express (70)       18, 2         Vitran Corp. (58)       17, 2         Vitran Express Canada       1         Vitran Express       1         Vitran Logistics       1         W       Warren Transport       1         Watkins Associated Industries (21)       1         Watkins Canada Express       1
Frozen Food Express Industries (44)	Leaseway Auto Carriers       17         Lesco Transportation       19         Lesco Trucking Co.       19         Levy Transport       14         Lexicon Relocation       19         LHP Transportation Services       14         Lisa Motor Lines       16         Location Mirabel       12         Louisiana Transportation       17         LTI Inc.       16         Lynden Air Cargo       16         Lynden Air Freight       16	(67)	Suddath Logistics Group       19         Suddath Relocation Systems       19         Suddath Transportation Services       19         SunBelt Furniture Xpress       16         Sunco Carriers       12         Super Service       17         Superflo Inc       20         Superior Bulk Logistics (91)       20, 24         Swift Transportation Co. (10)       10, 24         T       TA Logistics       18	Vanliner Group       1         Vector SCM       1         Velocity Express (70)       18, 2         Vitran Corp. (58)       17, 2         Vitran Express Canada       1         Vitran Express       1         Vitran Logistics       1         W       Warren Transport       1         Watkins Associated Industries (21)       1         Watkins Canada Express       1         Watkins Motor Lines       12, 2
Frozen Food Express Industries (44)	Leaseway Auto Carriers       17         Lesco Transportation       19         Lesco Trucking Co.       19         Levy Transport       14         Lexicon Relocation       19         LHP Transportation Services       14         Lisa Motor Lines       16         Location Mirabel       12         Louisiana Transportation       17         LTI Inc.       16         Lynden Air Cargo       16         Lynden Air Freight       16         Lynden Inc. (47)       16, 24	(67)	Suddath Logistics Group       19         Suddath Relocation Systems       19         Suddath Transportation Services       19         SunBelt Furniture Xpress       16         Sunco Carriers       12         Super Service       17         Superflo Inc       20         Superior Bulk Logistics (91)       20, 24         Superior Carriers       20         Swift Transportation Co. (10)       10, 24         T       TA Logistics       18         Tankstar USA Inc       24	Vanliner Group       1         Vector SCM       1         Velocity Express (70)       18, 2         Vitran Corp. (58)       17, 2         Vitran Express Canada       1         Vitran Express       1         Vitran Logistics       1         W       Warren Transport       1         Watkins Associated Industries (21)       1         Watkins Canada Express       1         Watkins Motor Lines       12, 2         Werner Enterprises (19)       10, 2
Frozen Food Express Industries (44)	Leaseway Auto Carriers       17         Lesco Transportation       19         Lesco Trucking Co.       19         Levy Transport       14         Lexicon Relocation       19         LHP Transportation Services       14         Lisa Motor Lines       16         Location Mirabel       12         Louisiana Transportation       17         LTI Inc.       16         Lynden Air Cargo       16         Lynden Air Freight       16         Lynden Inc. (47)       16, 24         Lynden Logistics       16	(67)	Suddath Logistics Group       19         Suddath Relocation Systems       19         Suddath Transportation Services       19         SunBelt Furniture Xpress       16         Sunco Carriers       12         Super Service       17         Superflo Inc       20         Superior Bulk Logistics (91)       20, 24         Superior Carriers       20         Swift Transportation Co. (10)       10, 24         T       TA Logistics       18         Tankstar USA Inc       24         Texas Star Express       19	Vanliner Group       1         Vector SCM       18, 2         Vitran Corp. (58)       17, 2         Vitran Express Canada       1         Vitran Express       1         Vitran Logistics       1         W       Warren Transport       1         Watkins Associated Industries (21)       1         Watkins Canada Express       1         Watkins Motor Lines       12, 2         Werner Enterprises (19)       10, 2         Western Express (84)       19, 2
Frozen Food Express Industries (44)	Leaseway Auto Carriers       17         Lesco Transportation       19         Lesco Trucking Co.       19         Levy Transport       14         Lexicon Relocation       19         LHP Transportation Services       14         Lisa Motor Lines       16         Location Mirabel       12         Louisiana Transportation       17         LTI Inc.       16         Lynden Air Cargo       16         Lynden Air Freight       16         Lynden Inc. (47)       16, 24	(67)	Suddath Logistics Group       19         4 Suddath Relocation Systems       19         0 Suddath Transportation Services       19         0 SunBelt Furniture Xpress       16         0 Sunco Carriers       12         4 Super Service       17         0 Superflo Inc       20         0 Superior Bulk Logistics (91)       20, 24         9 Superior Carriers       20         2 Swift Transportation Co. (10)       10, 24         4 T       TA Logistics       18         8 Tankstar USA Inc       24         The Bekins Co. (80)       19, 24	Vanliner Group       1         Vector SCM       1         Velocity Express (70)       18, 2         Vitran Corp. (58)       17, 2         Vitran Express Canada       1         Vitran Express       1         Vitran Logistics       1         W       Warren Transport       1         Watkins Associated Industries (21)       1         Watkins Canada Express       1         Watkins Motor Lines       12, 2         Werner Enterprises (19)       10, 2         Western Express (84)       19, 2         Willis Shaw Express       1
Frozen Food Express Industries (44)	Leaseway Auto Carriers       17         Lesco Transportation       19         Lesco Trucking Co.       19         Levy Transport       14         Lexicon Relocation       19         LHP Transportation Services       14         Lisa Motor Lines       16         Location Mirabel       12         Louisiana Transportation       17         LTI Inc.       16         Lynden Air Cargo       16         Lynden Air Freight       16         Lynden Inc. (47)       16, 24         Lynden Logistics       16	(67)	Suddath Logistics Group       19         4 Suddath Relocation Systems       19         0 Suddath Transportation Services       19         0 SunBelt Furniture Xpress       16         0 Sunco Carriers       12         4 Super Service       17         0 Superflo Inc       20         0 Superior Bulk Logistics (91)       20, 24         9 Superior Carriers       20         2 Swift Transportation Co. (10)       10, 24         4 T       TA Logistics       18         8 Tankstar USA Inc       24         The Bekins Co. (80)       19, 24	Vanliner Group       1         Vector SCM       1         Velocity Express (70)       18, 2         Vitran Corp. (58)       17, 2         Vitran Express Canada       1         Vitran Express       1         Vitran Logistics       1         W       Warren Transport       1         Watkins Associated Industries (21)       1         Watkins Canada Express       1         Watkins Motor Lines       12, 2         Werner Enterprises (19)       10, 2         Western Express (84)       19, 2         Willis Shaw Express       1
Frozen Food Express Industries (44)	Leaseway Auto Carriers       17         Lesco Transportation       19         Lesco Trucking Co.       19         Levy Transport       14         Lexicon Relocation       19         LHP Transportation Services       14         Lisa Motor Lines       16         Location Mirabel       12         Louisiana Transportation       17         LTI Inc.       16         Lynden Air Cargo       16         Lynden Air Freight       16         Lynden Inc. (47)       16, 24         Lynden Logistics       16	(67)	Suddath Logistics Group       19         Suddath Relocation Systems       19         Suddath Transportation Services       19         SunBelt Furniture Xpress       16         Sunco Carriers       12         Super Service       17         Superflo Inc       20         Superior Bulk Logistics (91)       20         Superior Carriers       20         Swift Transportation Co. (10)       10, 24         T       TA Logistics       18         Tankstar USA Inc       24         Texas Star Express       19         The Bekins Co. (80)       19, 24         The Waggoners Trucking (93)       20, 24	Vanliner Group       1         Vector SCM       1         Velocity Express (70)       18, 2         Vitran Corp. (58)       17, 2         Vitran Express Canada       1         Vitran Express       1         Vitran Logistics       1         W       Warren Transport       1         Watkins Associated Industries (21)       1         Watkins Canada Express       1         Watkins Motor Lines       12, 2         Werner Enterprises (19)       10, 2         Western Express (84)       19, 2         Willis Shaw Express       1
Frozen Food Express Industries (44)	Leaseway Auto Carriers       17         Lesco Transportation       19         Lesco Trucking Co       19         Levy Transport       14         Lexicon Relocation       19         LHP Transportation Services       14         Lisa Motor Lines       16         Location Mirabel       12         Louisiana Transportation       17         LTI Inc       16         Lynden Air Cargo       16         Lynden Air Freight       16         Lynden Inc       16, 24         Lynden Logistics       16         Lynden Transport       16	(67)	Suddath Logistics Group         19           Suddath Relocation Systems         19           Suddath Transportation Services         19           SunBelt Furniture Xpress         16           Sunco Carriers         12           Super Service         17           Superflo Inc.         20           Superior Bulk Logistics (91)         20, 24           Superior Carriers         20           Swift Transportation Co. (10)         10, 24           T         TA Logistics         18           Tankstar USA Inc.         24           Texas Star Express         19           The Bekins Co. (80)         19, 24           The Waggoners Trucking (93)         20, 24           TNT Logistics North America         24	Vanliner Group
Frozen Food Express Industries (44)	Leaseway Auto Carriers       17         Lesco Transportation       19         Lesco Trucking Co       19         Levy Transport       14         Lexicon Relocation       19         LHP Transportation Services       14         Lisa Motor Lines       16         Location Mirabel       12         Louisiana Transportation       17         LTI Inc       16         Lynden Air Cargo       16         Lynden Air Freight       16         Lynden Inc       (47)       16         Lynden Logistics       16         Lynden Transport       16         M       M         M&C International Trade       12	(67)	Suddath Logistics Group       19         4 Suddath Relocation Systems       19         0 Suddath Transportation Services       19         0 Sunco Carriers       12         4 Super Service       17         0 Superflo Inc       20         0 Superior Bulk Logistics (91)       20, 24         9 Superior Carriers       20         2 Swift Transportation Co. (10)       10, 24         4 T       TA Logistics       18         8 Tankstar USA Inc       24         Texas Star Express       19         14 The Bekins Co. (80)       19, 24         15 The Waggoners Trucking (93)       20, 24         17 The Logistics North America       14, 24	Vanliner Group
Frozen Food Express Industries (44)	Leaseway Auto Carriers       17         Lesco Transportation       19         Lesco Trucking Co.       19         Levy Transport       14         Lexicon Relocation       19         LHP Transportation Services       14         Lisa Motor Lines       16         Location Mirabel       12         Louisiana Transportation       17         LTI Inc.       16         Lynden Air Cargo       16         Lynden Air Freight       16         Lynden Inc. (47)       16, 24         Lynden Logistics       16         Lynden Transport       16         M       M&C International Trade       12         Mail Boxes Etc. (UPS Stores)       9	(67)	Suddath Logistics Group       19         4 Suddath Relocation Systems       19         0 Suddath Transportation Services       19         0 SunBelt Furniture Xpress       16         0 Sunco Carriers       12         4 Super Service       17         0 Superifo Inc       20         0 Superior Bulk Logistics (91)       20, 24         9 Superior Carriers       20         2 Swift Transportation Co. (10)       10, 24         9       4         14 TA Logistics       18         15 Tankstar USA Inc       24         16 The Bekins Co. (80)       19, 24         17 The Bekins Co. (80)       19, 24         18 The Waggoners Trucking (93)       20, 24         19 The Waggoners Trucking (93)       120, 24         10 Total Distribution       14, 24	Vanliner Group
Frozen Food Express Industries (44)	Leaseway Auto Carriers       17         Lesco Transportation       19         Lesco Trucking Co.       19         Levy Transport       14         Lexicon Relocation       19         LHP Transportation Services       14         Lisa Motor Lines       16         Location Mirabel       12         Louisiana Transportation       17         LTI Inc.       16         Lynden Air Cargo       16         Lynden Air Freight       16         Lynden Inc. (47)       16, 24         Lynden Logistics       16         Lynden Transport       16         M       M&C International Trade       12         Mail Boxes Etc. (UPS Stores)       9         Majortrans       10	(67)	Suddath Logistics Group       19         4 Suddath Relocation Systems       19         0 Suddath Transportation Services       19         0 SunBelt Furniture Xpress       16         0 Sunco Carriers       12         4 Super Service       17         0 Superifo Inc       20         0 Superior Bulk Logistics (91)       20, 24         9 Superior Carriers       20         2 Swift Transportation Co. (10)       10, 24         9       1         4 TA Logistics       18         8 Tankstar USA Inc       24         14 The Bekins Co. (80)       19, 24         15 The Waggoners Trucking (93)       20, 24         16 The Waggoners North America       (30)       14, 24         17 Total Distribution       14       14         18 Total Transportation of Mississispipi       12	Vanliner Group
Frozen Food Express Industries (44)	Leaseway Auto Carriers       17         Lesco Transportation       19         Lesco Trucking Co.       19         Levy Transport       14         Lexicon Relocation       19         LHP Transportation Services       14         Lisa Motor Lines       16         Location Mirabel       12         Louisiana Transportation       17         LTI Inc.       16         Lynden Air Cargo       16         Lynden Air Freight       16         Lynden Inc. (47)       16, 24         Lynden Logistics       16         Lynden Transport       16         M       M&C International Trade       12         Mail Boxes Etc. (UPS Stores)       9         Majortrans       10         Marten Transport (57)       17, 24	(67)	Suddath Logistics Group         19           Suddath Relocation Systems         19           Suddath Transportation Services         19           SunBelt Furniture Xpress         16           Sunco Carriers         12           Super Service         17           Superflo Inc         20           Superior Bulk Logistics (91)         20, 24           Superior Carriers         20           Swift Transportation Co. (10)         10, 24           T         TA Logistics         18           Tankstar USA Inc         24           The Bekins Co. (80)         19, 24           The Waggoners Trucking (93)         20, 24           TNT Logistics North America         (30)         14, 24           Total Distribution         14         7           Total Transportation of Mississippi         12           Total Transportation Services         10	Vanliner Group
Frozen Food Express Industries (44)	Leaseway Auto Carriers       17         Lesco Transportation       19         Lesco Trucking Co       19         Levy Transport       14         Lexicon Relocation       19         LHP Transportation Services       14         Lisa Motor Lines       16         Location Mirabel       12         Louisiana Transportation       17         LTI Inc       16         Lynden Air Cargo       16         Lynden Air Freight       16         Lynden Inc. (47)       16, 24         Lynden Logistics       16         Lynden Transport       16         M       M&C International Trade       12         Mail Boxes Etc. (UPS Stores)       9         Majortrans       10         Marten Transport (57)       17, 24         Mason and Dixon Lines       17	(67)	Suddath Logistics Group         19           Suddath Relocation Systems         19           Suddath Transportation Services         19           SunBelt Furniture Xpress         16           Sunco Carriers         12           Super Service         17           Superflo Inc         20           Superior Bulk Logistics (91)         20, 24           Superior Carriers         20           Swift Transportation Co. (10)         10, 24           T         TA Logistics         18           Tankstar USA Inc         24           Texas Star Express         19           The Waggoners Trucking (93)         20, 24           The Waggoners Trucking (93)         20, 24           Total Distribution         14, 24           Total Transportation of Mississippi         12           Total Transportation Services         10           Trans Advantage         10	Vanliner Group
Frozen Food Express Industries (44)	Leaseway Auto Carriers       17         Lesco Transportation       19         Lesco Trucking Co       19         Levy Transport       14         Lexicon Relocation       19         LHP Transportation Services       14         Lisa Motor Lines       16         Location Mirabel       12         Louisiana Transportation       17         LTI Inc       16         Lynden Air Cargo       16         Lynden Air Freight       16         Lynden Inc. (47)       16, 24         Lynden Logistics       16         Lynden Transport       16         M       M&C International Trade       12         Mail Boxes Etc. (UPS Stores)       9         Majortrans       10         Marten Transport (57)       17, 24         Mason and Dixon Lines       17         Mason Dixon Intermodal       17	(67)	Suddath Logistics Group         19           Suddath Relocation Systems         19           Suddath Transportation Services         19           SunBelt Furniture Xpress         16           Sunco Carriers         12           Super Service         17           Superflo Inc         20           Superior Bulk Logistics (91)         20, 24           Superior Carriers         20           Swift Transportation Co. (10)         10, 24           T         TA Logistics         18           Tankstar USA Inc         24           The Bekins Co. (80)         19, 24           The Waggoners Trucking (93)         20, 24           TNT Logistics North America         (30)         14, 24           Total Distribution         14         7           Total Transportation of Mississippi         12           Trans Advantage         10           Trans International         10	Vanliner Group       10         Vector SCM       18, 24         Vitran Corp. (58)       17, 24         Vitran Express Canada       1         Vitran Express       1         Vitran Logistics       1         W       Warren Transport       1         Watkins Associated Industries (21)       1         Watkins Canada Express       1         Watkins Motor Lines       12, 24         Werner Enterprises (19)       10, 24         Western Express (84)       19, 24         Willis Shaw Express       10         Wilson Trucking Corp       24         X       X         X Yellow Roadway Corp       (3)       8, 24         Yellow Transportation       9
Frozen Food Express Industries (44)	Leaseway Auto Carriers       17         Lesco Transportation       19         Lesco Trucking Co       19         Levy Transport       14         Lexicon Relocation       19         LHP Transportation Services       14         Lisa Motor Lines       16         Location Mirabel       12         Louisiana Transportation       17         LTI Inc       16         Lynden Air Cargo       16         Lynden Air Freight       16         Lynden Inc. (47)       16, 24         Lynden Logistics       16         Lynden Transport       16         M       M&C International Trade       12         Mail Boxes Etc. (UPS Stores)       9         Majortrans       10         Marten Transport (57)       17, 24         Mason and Dixon Lines       17	(67)	Suddath Logistics Group         19           Suddath Relocation Systems         19           Suddath Transportation Services         19           SunBelt Furniture Xpress         16           Sunco Carriers         12           Super Service         17           Superflo Inc         20           Superior Bulk Logistics (91)         20, 24           Superior Carriers         20           Swift Transportation Co. (10)         10, 24           Tankstar USA Inc         24           Texas Star Express         19           The Waggoners Trucking (93)         20, 24           The Waggoners Trucking (93)         20, 24           Total Distribution         14, 24           Total Transportation of Mississippi         12           Total Transportation Services         10           Trans Advantage         10           Trans International         10           Trans4Logistics         12	Vanliner Group       10         Vector SCM       18, 24         Vitran Corp. (58)       17, 24         Vitran Express Canada       1         Vitran Express       1         Vitran Logistics       1         W       Warren Transport       10         Watkins Associated Industries (21)       13         Watkins Ganada Express       13         Watkins Motor Lines       12, 24         Werner Enterprises (19)       10, 24         Western Express (84)       19, 24         Willis Shaw Express       10         Wilson Trucking Corp       24         X       X         X Yellow Roadway Corp       (3)       8, 24         Yellow Transportation       6



OD+DOMESTIC OD+EXPEDITED OD+GLOBAL

Old Dominion managed all of my transportation needs efficiently, quickly and problem free. Their FULL RANGE OF PRODUCTS AND SERVICES gave me peace of mind. I expect my carrier to treat me like I'm number one. And OD does.

Through our four operating groups,

OD•DOMESTIC, OD•EXPEDITED,


OD•GLOBAL and OD•TECHNOLOGY,

Old Dominion offers transportation

solutions you can count on. "Thanks OD!"



www.odfl.com toll free 800.432.6335



# One Success Story After Another. And Counting.

#### Numbers speak louder than words.

These companies are a diverse group, from bulk to van carriers to private fleets. But there is one constant: they all rely on TMW Systems' enterprise management software and services to help them operate more effectively. TMW Systems helps generate results that can be measured in quantifiable savings. That's why TMW's list of satisfied customers keeps growing.

Call TMW Systems today to learn more about what TMW Systems has done for these twelve companies, and find out what they can do for you.



