THE TRANSPORT TOPICS

# LOGISTICS COMPANIES LOGISTICS COMPANIES

THE DEFINITIVE ANNUAL RANKING OF THE LARGEST THIRD-PARTY LOGISTICS PROVIDERS

With supply chains in turmoil, 3PLs are proving their value to their shipper customers.

Inside: An Expanded List of the Largest 3PLs in North America



# We'll help you keep it moving.

Getting essential supplies across the United States is now more important than ever. And to do it, you may need to accelerate your cash flow. U.S. Bank Freight Payment can help.

Discover how you can get paid quickly – so you can keep moving today and all year long – at **pages.usbank.com/carriers**.



# **TOP100**

# **Expanded List of Top 100 3PLs Reflects An Ever-Changing Logistics Landscape**

7 ith supply chain disruptions, labor shortages and scarce truck capacity impeding the flow of goods in North America and across the globe, third-party logistics companies have had a seemingly endless string of transportation problems to solve for their customers.

Seth Clevenger Managing Editor, Features



But for logistics providers that are successfully navigating those challenges, it has been a time to thrive.

Many 3PLs, both large and small, expanded their businesses and grew their revenue last year as shippers increasingly relied on their services to ensure their shipments reached their destinations in a tumultuous freight environment.

And as the 3PL industry continues to grow, so, too, is this annual ranking of the largest logistics companies in North America.

This year, for the first time, TRANSPORT TOPICS is proud to present its expanded Top 100 Logistics Companies list, double the size of the Top 50 ranking it has been publishing each year dating to 2002.

This list ranks the industry's largest freight brokers, freight forwarders, warehousing and distribution providers, and dedicated contract carriers on the basis of annual gross revenue.

As for the updated rankings, freight brokerage giant C.H. Robinson retained its No. 1 position as the largest 3PL in North

Meanwhile, some of the largest ocean and air freight forwarders climbed the list as demand for their services surged. No. 2 Expeditors International of Washington, No. 4 Kuehne + Nagel Americas and No. 7 DSV are clear examples, with all three posting dramatic year-over-year increases in revenue and earnings.

The Top 100 also illustrates how mergers, acquisitions and spinoffs continued to alter the competitive landscape for 3PLs.

In August 2021, No. 6 XPO Logistics completed the spinoff of its contract logistics business, which is now a separate company named GXO Logistics that made its debut at No. 8 on this list.

That wasn't the end of XPO's reorganization, however. The company recently announced plans to further divide its business by separating its freight brokerage and less-than-truckload carriage operations into stand-alone companies, a move that XPO expects to finalize in the fourth quarter.

In another major development, the Uber Freight division of ride-hailing company Uber Technologies greatly expanded its reach and capabilities through its November 2021 acquisition of Transplace Inc., a provider of transportation management services and logistics technology. The combined company now ranks No. 10 on the Top 100 list.

No. 13 Ryder Supply Chain Solutions, a unit of truck leasing and transportation firm Ryder System Inc., also added to its third-party logistics operations through acquisition. The company purchased Whiplash, a provider of omnichannel fulfillment and logistics services, in January.

Worldwide Express and GlobalTranz merged in July 2021 to create a combined company that now ranks No. 14 on the Top 100. GlobalTranz and Worldwide Express were Nos. 27 and 28, respectively, on last year's list.

In yet another example of industry consolidation, No. 16 Hub Group expanded its brokerage business through its October 2021 acquisition of Choptank Transport, a 3PL specializing in cold-chain transportation.

As the logistics industry evolves to meet the changing needs of the freight transportation market, 3PLs continue to invest in technology to drive better business decisions, automate manual processes and ultimately streamline the flow of freight.

Increasingly, logistics providers are utilizing digital freight matching capabilities, freight visibility technology and rate and pricing transparency tools to act with greater agility in a fast-moving market.

TRANSPORT TOPICS produced this Top 100 list and the accompanying sector rankings in collaboration with industry research and consulting firm Armstrong & Associates, which provided estimates for some revenue figures in cases where data was not available from company management or public sources.

#### **ABOUT THE TOP 100 LIST**

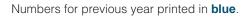
The 2022 Top 100 Logistics Companies is a special publication of Transport Topics presented in cooperation with Armstrong & Associates Inc. Seth Clevenger, Transport Topics' managing editor of features, managed the project with assistance from features coordinator Marissa Gamache. Brian Kelly designed the cover and Debra Devine created the layout.

Firms wishing to participate in the 2023 Top 100 list can contact Transport Topics at tteditor@ttnews.com.



Rank		Gross Revenue (i 2021	n millions) 2020	Gross Revenue % Change	Net Revenue ( 2021	in millions) 2020	Net Revenue % Change	Employees	Description of Services
C.H. Robinson Wor	ldwide								
C.H. ROBINSON	Eden Prairie, Minn. chrobinson.com (Nasdaq: CHRW) Bob Biesterfeld, President and CEO	\$22,355°  Top Industries Ser Other Industries S computers and e products, govern plastic products,	erved: Aeros lectronics, in ment, health	space and defens ndustrial and main n care, office equ	se, automotive nufacturing, fa	, building proc shion and app	lucts, chemica parel, forest an	d paper	A provider of freight brokerage, transportation management, warehousing and supply chain consulting. The company's multimodal freight services include truckload, less-than-truckload, intermodal, airfreight and ocean transportation. It also offers transportation management technology for shippers and carriers through its Navisphere connected logistics platform.
<b>Expeditors Internat</b>	ional of Washington								
<b>2</b> Expeditors	Seattle expeditors.com (Nasdaq: EXPD) Jeffrey Musser, President and CEO	\$16,524  Top Industries Ser oil and gas Other Industries S	·				52.6 and beverage,	19,588 health care,	A provider of ocean and airfreight forwarding, customs brokerage and supply chain consulting services.
UPS Supply Chain	Solutions								
3 ups	Alpharetta, Ga.  ups.com (UPS Inc.)  Philippe Gilbert, President	\$14,639°  Top Industries Ser goods, fashion a Other Industries S	nd apparel,	government, hea	Ith care, teleco	ommunication	S	80,000 lurable	UPS Supply Chain Solutions, a business unit of parcel giant UPS Inc., provides freight forwarding, warehousing and distribution, customs brokerage and other logistics services. The UPS division includes Chicagobased Coyote Logistics, one of North America's largest freight brokers.
Kuehne + Nagel An	nericas								
4 KUEHNE+NAGEL	Jersey City, N.J.  us.kuehne-nagel.com  (Kuehne + Nagel International AG, Feusisberg, Switzerland)  Bob Mihok, President, North America	\$12,980  Top Industries Ser manufacturing, fo Other Industries S	rest and pa	per products, he	alth care, oil a	nd gas	•	17,428 ndustrial and	The ocean and airfreight forwarding operations in the Americas region of Kuehne + Nagel, a global transportation and logistics company.
J.B. Hunt Transport	Services								
J.B. HUNT	Lowell, Ark.  jbhunt.com  (Nasdaq: JBHT)  John Roberts,  President and CEO	\$11,412°  Top Industries Ser and electronics, products, govern products, telecor Other Industries S	durable goo ment, health nmunication	ds, industrial and n care, office equ is	manufacturin ipment, oil and	g, fashion and d gas, publish	l apparel, fores ing, rubber and	st and paper	The freight brokerage, logistics and dedicated contract carriage operations of J.B. Hunt Transport Services, a major intermodal and truckload carrier. The company's J.B. Hunt 360 technology platform provides digital freight matching for shippers and carriers.











Rank		Gross Revenu 2021	e (in millions) 2020	Gross Revenue % Change	Net Revenue ( 2021	in millions) 2020	Net Revenue % Change	Employees	Description of Services
<b>XPO Logistics</b>									
6 XPOLogistics	Greenwich, Conn.  xpo.com (NYSE: XPO)  Bradley Jacobs, Chairman and CEO	computers and publishing, rub	l electronics, f ber and plasti	-26.4 ace and defensood and beverage products trial and manufa	ge, forest and p	aper products	, health care,		The third-party logistics operations of XPO Logistics, a technology-enabled freight broker and less-than-truckload carrier. In August 2021, XPO completed the spinoff of its contract logistics business, which is now GXO Logistics. In March, XPO announced plans to further divide the business by separating its freight brokerage and LTL operations into stand-alone companies. XPO expects to finalize that split in the fourth quarter of 2022.
DSV A/S									
7 <b>D</b> 5V	Clark, N.J. us.dsv.com (DSV A/S ADR, Hedehusene, Denmark) Niels Larsen, President, DSV Air & Sea	\$7,957° Top Industries & Other Industries	\$2,970 Served: Consur Served: Autor	167.9 mer packaged g notive, industria	\$1,014° oods, computer I and manufactu	\$730° s and electron uring, health ca	38.9 ics, retail are	10,410	The North American freight forwarding and logistics operations of DSV, a global transportation and logistics company offering truck, air, ocean and rail freight services, as well as warehousing.
<b>GXO Logistics</b>									
8 GXO	Greenwich, Conn. gxo.com Malcolm Wilson, CEO; Eduardo Pelleissone, President of Americas and Asia Pacific	and electronic	s, industrial an	NA ace and defens ad manufacturing umer packaged	g, health care, r	etail, telecomr	nunications	·	A contract logistics provider offering warehousing and distribution, e-commerce fulfillment, reverse logistics and supply chain management services. GXO became a standalone business in August 2021 following its spinoff from XPO Logistics.
<b>Total Quality Logist</b>	ics								
9 TQL	Cincinnati tql.com Ken Oaks, CEO	and electronics products, gove plastic product	s, durable goo rnment, healtl s, telecommu	89.9 ace and defens ds, industrial an n care, office eq nications umer packaged	d manufacturing uipment, oil and	g, fashion and I gas, publishi	apparel, fores	st and paper	A freight brokerage provider offering truckload, less-than-truckload, intermodal, drayage and air and ocean freight services. It also offers drop-trailer services, customs brokerage and other specialized logistics services, as well as load-tracking technology.
Uber Freight/Transp	lace Inc.								
10 Uber Freight TRANSPLACE	Chicago uber.com/us/en/freight Lior Ron, CEO	equipment, oil Other Industries	and gas, rubb Served: Cons	89.4  otive, chemicals, ber and plastic pumer packaged sch, Colgate, Ho	roducts goods, food an	d beverage, re	tail		Uber Freight, a business unit of ride-hailing company Uber Technologies Inc., is a digital freight broker offering freight-management software for shippers and a load-booking mobile app for carriers. In November 2021, Uber Freight acquired Transplace Inc., a provider of transportation management services and logistics technology for shippers.

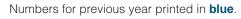
Numbers for previous year printed in **blue**.

NA = not applicable or not available



Rank		Gross Revenue 2021	(in millions) 2020	Gross Revenue % Change	Net Revenue 2021	(in millions) 2020	Net Revenue % Change	Employees	Description of Services
Transportation Insi	ght Holding Co.								
44	Atlanta	\$5,800	\$4,270	35.8	\$410°	\$280e	46.4	2,300	Transportation Insight and Nolan
NTG O Transportation Insight	transportationinsight.com (Gryphon Investors) Ken Beyer, CEO	Other Industries Key Customers:	Served: Indus Crate & Barre	g products, dura strial and manufa el, Death Wish C r-Moore Paints,	acturing, food a Coffee Co., Fan	and beverage, i atics, Halco Lig	retail ghting Technol		Transportation Group are sister companies under parent Transportation Insight Holding Co. Transportation Insight is an enterprise logistics and transportation technology provider, while Nolan Transportation Group is a freight broker offering truckload, less-thantruckload, specialized and drayage services.
<b>DHL Supply Chain</b>									
10	Westerville, Ohio	\$5,010°	\$5,800	-13.6	\$4,570°	\$5,290°	-13.6	40,000	DHL Supply Chain, a division of Germany-
	logistics.dhl (Deutsche Post DHL Group, Bonn, Germany) Scott Sureddin, CEO, North America	packaged good health care, offi Other Industries	s, computers ce equipmen <b>Served:</b> Dural	pace and defens and electronics at, oil and gas, ruble goods, fashi Running, Sieme	s, industrial and ubber and plas on and appare	d manufacturing tic products, te I, retail	g, food and be	verage,	based package delivery and logistics company Deutsche Post DHL, is a global contract logistics provider offering dry and refrigerated warehousing, e-commerce fulfillment and supply chain management.
Ryder Supply Chair	n Solutions								
40	Miami	\$4,612	\$3,774	22.2	\$3,265	\$2,800	16.6	20,000	Ryder Supply Chain Solutions, a business
13 Ryder	ryder.com (Ryder System) Robert Sanchez, Chairman and CEO	electronics, dur equipment, oil a	able goods, f and gas, rubb	pace and defens ashion and appoper per and plastic p umer packaged	arel, food and l roducts, teleco	beverage, gove mmunications	ernment, healtl	n care, office	of truck-leasing and transportation firm Ryder System Inc., provides supply chain management, warehousing and distribution, e-commerce fulfillment and dedicated contract carriage. In January 2022, Ryder acquired Whiplash, a national provider of omnichannel fulfillment and logistics services.
Worldwide Express	/GlobalTranz								
4 /	Dallas	\$4,600	\$1,650	178.8	\$837	\$360	132.5	3,660	Third-party logistics providers Worldwide
WORLDWIDE EXPRESS GLOBALTRANZ	wwex.com (Ridgemont Equity Partners) Tom Madine, CEO	manufacturing,	fashion and	cals, computers apparel, forest a ing products, co	and paper prod	ucts		ind	Express and GlobalTranz merged in July 2021. The combined company's services include parcel, truckload and less-than-truckload freight brokerage and transportation management provided through proprietary technology.
<b>Burris Logistics</b>									
46	Milford, Del.	\$4,300	\$4,100	4.9	\$390	\$435°	-10.3	2,054	Burris Logistics offers dedicated services,
BURRIS LOGISTICS	burrislogistics.com  Donnan Burris,  President and CEO			g products, indu nicals, consume				oroducts	freight brokerage through Trinity Logistics, and refrigerated and dry warehousing.





NA = not applicable or not available



Rank		Gross Revenue 2021	(in millions) 2020	Gross Revenue % Change	Net Revenue 2021	(in millions) 2020	Net Revenue % Change	Employees	Description of Services
<b>Hub Group</b>									
16 Group	Oak Brook, III. hubgroup.com (Nasdaq: HUBG) David Yeager, Chairman and CEO	Other Industries computers and and paper prod plastic products	Served: Aero electronics, lucts, governi s, telecommu	16.1 mer packaged g space and defer durable goods, i ment, health car nications , Lowe's, Kimber	nse, automotive ndustrial and m e, office equipr	e, building prod nanufacturing, nent, oil and g	ducts, chemica food and beve as, publishing	erage, forest , rubber and	The third-party logistics operations of intermodal transportation company Hub Group. Services include dedicated contract carriage, freight brokerage, transportation management and supply chain consulting. Hub Group expanded its brokerage business through its October 2021 acquisition of Choptank Transport, a 3PL specializing in cold-chain transportation.
Lineage Logistics									
17 Wineage	Novi, Mich. lineagelogistics.com (Bay Grove) Greg Lehmkuhl, President and CEO	Other Industries	Served: Dura	NA mer packaged g ble goods on Foods, Gene		NA beverage, ref	NA ail	22,000	A provider of refrigerated warehousing and distribution services with cold storage facilities across North America. The company also expanded into refrigerated rail service through its January 2021 acquisition of Cryo-Trans.
Landstar System									
18	Jacksonville, Fla. landstar.com (Nasdaq: LSTR) Jim Gattoni, President and CEO	Other Industries computers and	Served: Aero electronics, government	74.8 g products, induspace and deferdurable goods, ft, health care, of inications	nse, automotive ashion and app	e, chemicals, co parel, food and	onsumer pack beverage, for	est and	Landstar System provides freight transportation services through its network of independent freight brokerage agents and owner-operators. Other logistics services include air and ocean freight forwarding and customs brokerage.
Schneider									
19 SCHNEIDER	Green Bay, Wis. schneider.com (NYSE: SNDR) Mark Rourke, President and CEO	Other Industries manufacturing,	Served: Autor fashion and	34 mer packaged g motive, building apparel, food an s, publishing, rul	products, chen nd beverage, fo	nicals, durable rest and pape	goods, indust		The third-party logistics operations of truckload carrier Schneider. Services include transportation management, freight brokerage and supply chain consulting.
<b>Echo Global Logist</b>	ics								
20 ECHO))	Chicago echo.com (Nasdaq: ECHO) Douglas Waggoner, Chairman and CEO	\$3,745 Top Industries Se	\$2,512 erved: Consu	49.1 mer packaged g	\$540 loods, industria	\$393 I and manufac	37.4 cturing, retail	2,681	A provider of freight brokerage and transportation management services delivered through its proprietary technology platform. The company's logistics services cover truckload, less-than-truckload, intermodal and international freight.
Penske Logistics									
21 PENSKE	Reading, Pa.  penskelogistics.com  (Penske Truck Leasing Co.)  Marc Althen, President	electronics, dur Other Industries	able goods, t <b>Served:</b> Auto	42.3 g products, cher food and bevera motive, industria s's, Owens & Mir	ge, publishing, Il and manufact	retail uring, health o	care		Penske Logistics, a business unit of Penske Corp., is a provider of dedicated contract carriage, transportation management, distribution center management and supply chain consulting.

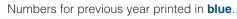
Numbers for previous year printed in **blue**.

NA = not applicable or not available



Rank		Gross Revenud 2021	e (in millions) 2020	Gross Revenue % Change	Net Revenue 2021	(in millions) 2020	Net Revenue % Change	Employees	Description of Services
<b>MODE Global</b>									
22 MODE TRANSPORTATION	Jacksonville, Fla. modetransportation.com (York Capital Management) Lance Malesh, President and CEO	Other Industries electronics, du	Served: Aero rable goods,	61.9 mer packaged g space and defer fashion and app nd gas, publishi	nse, building pro arel, forest and	oducts, chemic paper product	cals, computer s, government	s and	Mode Global is the parent company of Mode Transportation, a provider of freight brokerage and transportation management services encompassing domestic and international freight, including parcel, truckload, less-thantruckload, intermodal, air and ocean freight. In February 2021, the company acquired Avenger Logistics, a freight brokerage based in Chattanooga, Tenn.
NFI									
23	Camden, N.J.	\$3,120	\$2,631	18.6	\$2,500	\$2,214	12.9	15,400	The logistics and warehousing operations of
NFI»	nfiindustries.com Sidney Brown, CEO	Other Industries computers and	Served: Aero l electronics, ealth care, of	mer packaged g space and defer durable goods, i fice equipment,	nse, automotive ndustrial and m	e, building prod nanufacturing,	lucts, chemical forest and pap	er products,	NFI, which also is a large for-hire motor carrier. Logistics services include warehousing and distribution, intermodal, freight brokerage, transportation management and air and ocean freight forwarding.
DB Schenker (North	America)								
04	Miami	\$3,030e	\$2,335°	29.8	\$1,065e	\$840°	26.8	8,850	The North American third-party logistics
<b>24</b> DB SCHENKER	dbschenker.com/usa (Deutsche Bahn AG, Essen, Germany)  David Buss, CEO, USA Schenker			otive, computers space and defer				g, health	operations of DB Schenker, a global transportation and logistics company. Services include ocean and air freight forwarding, transportation management, warehousing and distribution, and order fulfillment.
Ceva Logistics (Nor	th America)								
OF	Houston	\$2,835°	\$1,975°	43.5	\$1,300°	\$935°	39	20,000	The North American operations of global
25 Cevistics	cevalogistics.com (Ceva Group PLC, Baar, Switzerland) Shawn Stewart, President and Managing Director, North America			uters and electro motive, consume					logistics company Ceva Logistics. Services include ocean and air freight forwarding, transportation management, customs brokerage and contract logistics.
Geodis (North Amer	rica)								
26 GEODIS	Brentwood, Tenn. geodis.com (Geodis, Paris) Mike Honious, President and CEO, Americas	Other Industries goods, industri	Served: Aero al and manuf	2.2 mer packaged g space and defer acturing, fashior equipment, oil a	nse, automotive n and apparel, f	e, building prod ood and bever	lucts, chemical		The North American third-party logistics operations of Geodis, a global transportation and logistics company. Services include ocean and air freight forwarding, transportation management, contract logistics and supply chain optimization.











Rank		Gross Revenu 2021	e (in millions) 2020	Gross Revenue % Change	Net Revenue 2021	e (in millions) 2020	Net Revenue % Change	Employees	Description of Services
Americold Logistic	S								
27	Atlanta americold.com (NYSE: COLD) George Chappelle, CEO	\$2,715 Top Industries	\$1,990 Served: Consu	36.4 mer packaged go	\$2,130 cods, food and	\$1,580° d beverage	34.8	16,275	A provider of refrigerated warehousing and distribution services with cold storage facilities across North America.
AIT Worldwide Log	istics								
28  WORLDWIDE LOGISTICS	Itasca, III. aitworldwide.com Vaughn Moore, Executive Chairman and CEO	Other Industrie durable goods telecommunic Key Customers	s Served: Aero s, fashion and ations c QVC, Respir	87.9 otive, computers space and defen apparel, food and onics, Sara Lee, Depot, Traeger (	se, chemicals d beverage, g Beckman Cou	s, consumer pa overnment, hea ulter, Daimler T	alth care, oil ar	nd gas, merica,	A third-party logistics provider offering air and ocean freight forwarding, customs brokerage, warehouse management and supply chain consulting.
Seko Logistics									
29 SEKO	Itasca, III. sekologistics.com James Gagne, President and CEO	Other Industrie packaged goo products, gove telecommunic	s Served: Aero ds, computers ernment, office ations	n and apparel, h space and defen s and electronics e equipment, oil a yon, Beckman Co	se, automotiv , durable good and gas, publi	e, building prod ds, food and be shing, rubber a	verage, forest	and paper	A third-party logistics provider offering air and ocean freight forwarding, customs brokerage, warehousing and order fulfillment, reverse logistics and white-glove delivery services.
FedEx Logistics									
30 FedEx Logistics	Memphis, Tenn. fedex.com (FedEx Corp.) Udo Lange, President and CEO	\$1,920° Top Industries	\$2,100° Served: Comp	-8.6 uters and electro	\$980° nics, health ca	\$1,075° are, retail	-8.8	21,000	FedEx Logistics, a business unit of parcel and trucking giant FedEx Corp., provides a range of logistics services, including air and ocean freight forwarding, customs brokerage, supply chain consulting, warehouse management and reverse logistics.
Knight-Swift Transp	oortation								
31 KKNIGHT SWFT	Phoenix knight-swift.com (NYSE: KNX) David Jackson, President and CEO	Other Industrie	s Served: Auto d electronics,	42.9 rial and manufact motive, building p durable goods, fa ducts	products, cher	micals, consum	er packaged g	20,000 goods, cts, health	The third-party logistics operations of truckload carrier Knight-Swift Transportation. Services include freight brokerage, transportation management, intermodal and dedicated contract carriage.
Kerry Logistics (Ar	nericas)								
32 KERRY	Burlingame, Calif. kerrylogistics.com Vic Cheung, President and CEO			NA uters and electro motive, industrial				NA ge	The ocean and airfreght forwarder of global logistics group KLN, a global logistics company that provides freight brokerage and forwarding services.

Numbers for previous year printed in **blue**.

NA = not applicable or not available



Rank		Gross Revenue 2021	e (in millions) 2020	Gross Revenue % Change	Net Revenue 2021	(in millions) 2020	Net Revenue % Change	Employees	Description of Services
Werner Logistics									
33	Omaha, Neb.	\$1,837	\$1,527	20.3	\$1,302	\$1,120	16.2	6,884	The third-party logistics operations of truckload carrier Werner Enterprises. Services include
WERNER	(Werner Enterprises)  Derek Leathers, President and CEO	Other Industries durable goods, equipment, oil	Served: Auto fashion and and gas, pub	imer packaged g motive, building apparel, food an slishing, rubber a ral, Home Depot,	products, cher d beverage, fo nd plastic prod	nicals, computer rest and paper	ers and electro products, office		air and ocean freight forwarding, freight and customs brokerage and transportation management.
ArcBest Corp.									
34	Fort Smith, Ark.	\$1,810	\$779	132.3	\$255	\$129	97.7	1,392	The third-party logistics operations of less-
ArcBest	arcb.com (Nasdaq: ARCB) Judy McReynolds, Chairman, President and CEO	Other Industries goods, comput apparel, forest	Served: Aero ers and elect and paper pr	notive, food and be pspace and defer tronics, durable g roducts, governm tic products, tele	nse, building pr goods, industri nent, health ca	oducts, chemic al and manufac re, office equip	cturing, fashior	n and	than-truckload carrier ArcBest Corp. Services include freight brokerage, ocean and air freight forwarding, transportation management and supply chain consulting.
Omni Logistics									
35	Dallas	\$1,798	NA	NA	\$517	NA	NA	4,500	A global third-party logistics provider offering air and ocean freight forwarding, customs
	omnilogistics.com  JJ Schickel, CEO	Other Industries	Served: Aero	imer packaged g space and defer fashion and appa	ise, automotiv	e, building prod	lucts, compute		brokerage, warehousing and distribution and reverse logistics.
<b>Capstone Logistics</b>									
36	Peachtree Corners, Ga.	\$1,780	\$1,040e	71.2	\$1,420	\$900e	57.8	17,000	A North American-based logistics provider
CAPSTONE	capstonelogistics.com (H.I.G. Capital) Steve Taylor, CEO	Top Industries S and beverage,		otive, consumer retail	packaged goo	ods, industrial a	nd manufactu	ring, food	offering freight brokerage, warehousing and fulfillment, transportation management and final-mile services.
Maersk Logistics (A	mericas)								
27	Florham Park, N.J.	\$1,700°	NA	NA	\$610°	NA	NA	4,000	Ocean carrier A.P. Moller-Maersk's third-party
MAERSK	maersk.com/supply-chain- logistics Soren Skou, CEO	Other Industries	Served: Auto fashion and	imer packaged g motive, building apparel, forest a	products, com	puters and elec	ctronics, indus		logistics operations in the Americas. Services include supply chain management and warehousing and distribution.
TFI International									
38	Montreal	\$1,662°	NA	NA	\$215°	NA	NA	6,000	The third-party logistics operations of
TFI International	tfiintl.com Alain Bédard, President and CEO	Other Industries	Served: Auto	le goods, fashior motive, consume g, office equipme	er packaged go			nics,	Canada-based trucking conglomerate TFI International. The company's operating units provide logistics services that include freight brokerage, transportation management and warehousing and distribution.


Numbers for previous year printed in **blue**.

NA = not applicable or not available



Rank		Gross Revenu 2021	e (in millions) 2020	Gross Revenue % Change	Net Revenue 2021	(in millions) 2020	Net Revenue % Change	Employees	Description of Services
Arrive Logistics									
20	Austin, Texas	\$1,632	\$815	100.2	\$200°	\$100°	100	1,290	A provider of freight brokerage and
ARRIVE	arrivelogistics.com  Matt Pyatt, CEO	Other Industries computers and	Served: Aero delectronics,	imer packaged g space and defer durable goods, f ind plastic produ	nse, automotive ashion and ap	e, building prod	ducts, chemica	ls,	transportation management services. In February 2022, the company acquired the cross-border shipping platform of logistics technology company Forager.
<b>Ascent Global Log</b>	istics								
40	Belleville, Mich.	\$1,600	\$974	64.3	\$213	\$140	52.1	1,000	A global third-party logistics provider offering
ASCENT	ascentlogistics.com  Tom Stenglein,  President and CFO	Other Industries government, h Key Customers:	Served: Build ealth care, re Parfums de 0	imer packaged g ding products, ch tail Coeur, Kikkomar la Company, Sys	emicals, fashional,	on and apparel Royal Oak Sa	, food and bev	erage,	freight brokerage, transportation management, ocean and air freight forwarding and customs brokerage.
Crane Worldwide L	ogistics.								
40	Houston	\$1,600	\$916°	74.7	\$449	\$267°	68.2	2,155	A global third-party logistics provider offering
CRANE	craneww.com Jim Crane, Chairman Keith Winters, CEO	manufacturing		mer packaged g	•			and	air and ocean freight forwarding, customs brokerage, freight brokerage, transportation management, warehousing and supply chain consulting.
<b>BDP International</b>									
42	Philadelphia	\$1,552°	\$1,552e	0	\$379°	\$379°	0	5,000	A global third-party logistics provider
<b>⊜</b> BDP	bdpinternational.com (Greenbriar Equity Group) Michael Andaloro, CEO			icals, health care sumer packaged					specializing in customs brokerage and offering warehousing, supply chain consulting, transportation management and fourth-party logistics.
Universal Logistics	s Holdings								
12	Warren, Mich.	\$1,502	\$1,190	26.2	\$735°	\$550°	33.6	7,999	The third-party logistics operations of truckload
Universal	universallogistics.com (Nasdaq: ULH) Tim Phillips, CEO	Other Industries gas, retail	Served: Build	pace and defens ling products, co ors, Walmart, Bo	nsumer packa	ged goods, foo			carrier and logistics provider Universal Logistics Holdings. Services include dedicated contract carriage, freight brokerage, freight forwarding, warehousing and distribution.
Pilot Freight Service	ces								
ЛЛ	Glen Mills, Pa.	\$1,350	\$874	54.5	\$385°	\$250	54	3,000	A logistics company offering freight brokerage,
PIGT FREIGHT SERVICES	pilotdelivers.com  Zach Pollock, CEO	Top Industries S Other Industries	erved: Autom Served: Cons	otive, durable go sumer packaged	oods, food and goods, goverr	beverage nment, retail			transportation management, customs brokerage, warehousing and distribution and supply chain consulting services. In February, ocean carrier A.P. Moller-Maersk announced plans to acquire Pilot Freight Services. The deal is expected to close in the second quarter of 2022.











Rank		Gross Revenue 2021	(in millions) 2020	Gross Revenue % Change	Net Revenue 2021	(in millions) 2020	Net Revenue % Change	Employees	Description of Services
Kintetsu World Expr	ess (North America)								
15	Jericho, N.Y.	\$1,327°	NA	NA	\$425°	NA	NA	1,259	The North American operations of Japan-
45 KWE	kwe.com  Nobutoshi Torii,  President and COO		Served: Autor	cals, food and be notive, consume acturing, fashion	er packaged go		s and electron	ics, durable	based freight forwarder Kintetsu World Express, a subsidiary of railway company Kintetsu Group Holdings. Services include ocean and airfreight forwarding, customs brokerage and warehousing and distribution.
<b>Syncreon Holdings</b>									
46	Auburn Hills, Mich.	\$1,275	\$1,203 <sup>e</sup>	6	\$1,116	\$1,080°	3.3	13,000	A provider of warehousing and distribution,
syncreon	syncreon.com (DP World)  Brian Enright, President and CEO	Top Industries So	erved: Automo	otive, computers	and electronic	cs, telecommur	nications		inventory management and packaging, order fulfillment, reverse logistics and transportation management. The company was acquired in December 2021 by Dubai-based port operator DP World.
Allen Lund Co.									
47	La Canada, Calif.	\$1,225	\$738	66	\$147	\$87	69	623	A freight brokerage provider offering truckload,
AC 🎾	alclogistics.com Eddie Lund, CEO	Other Industries	Served: Cons	e goods, fashion umer packaged er and plastic pro	goods, compu			nd paper	less-than-truckload, refrigerated, flatbed, expedited and international freight forwarding services.
Ruan									
48	Des Moines, Iowa	\$1,223 <sup>e</sup>	\$1,223	0	\$860°	\$860	0	5,500	The third-party logistics operations of Ruan
RUAN	ruan.com Ben McLean, CEO	Top Industries So	erved: Consur	mer packaged g	oods, industria	al and manufac	turing, retail		offer dedicated contract carriage, warehousing and supply chain consulting.
Radial									
40	King of Prussia, Pa.	\$1,200e	\$1,200	0	\$1,200°	\$1,200°	0	4,600	An e-commerce and logistics provider of
49 Radial	radial.com (bpost, Brussels, Belgium) Ilias Simpson, CEO of Logistics North America	Other Industries	Served: Autor	mer packaged g notive, building p publishing, rubb	oroducts, dura	ble goods, fash	ion and appar		Belgium-based Bpost, offering inventory management, e-commerce fulfillment and warehousing.
Odyssey Logistics 8	& Technology								
<b>F</b> 0	Danbury, Conn.	\$1,167	\$1,018°	14.6	\$396	\$365°	8.5	2,586	A third-party logistics provider offering a range
<u>Odyssey</u>	odysseylogistics.com (The Jordan Co.) Keith Hancock, CEO	Other Industries office equipmen	Served: Autor nt, oil and gas	cals, industrial a notive, building p S SF, Trecora, Mon	oroducts, comp			nment,	of services through its proprietary technology platform. Services include freight brokerage, transportation management, supply chain consulting, dedicated contract carriage and warehousing and distribution.

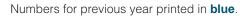
Numbers for previous year printed in **blue**.

NA = not applicable or not available



Rank		Gross Revenue ( 2021	(in millions) 2020	Gross Revenue % Change	Net Revenue 2021	(in millions) 2020	Net Revenue % Change	Employees	Description of Services
King of Freight	WE LEE TO	<b>D4</b> 400	NI A	NA	0450	NIA.	NIA	540	
51  KING OF FREIGHT	Wichita, Kan. kingoffreight.com Mike Ricklefs, CEO	\$1,162 Top Industries Se Other Industries S Key Customers: A	<b>Served:</b> Fashi	on and apparel,	\$152 e, building prod health care, te	NA lucts, forest an lecommunicat	NA d paper produ ions	512 octs	A freight brokerage provider and freight forwarder. The company offers truckload, less-than-truckload, and rail freight services, ocean and air freight forwarding and transportation management.
Redwood Logistics		l							
52 REDWOOD	Chicago redwoodlogistics.com Mark Yeager, CEO	\$1,160  Top Industries Se Other Industries S industrial and m care, office equi Key Customers: S Rust-Oleum	Served: Buildi anufacturing pment, oil ar	ng products, che , fashion and ap nd gas, retail, rul	emicals, compu parel, forest ar ober and plasti	uters and elect nd paper products	ronics, durable acts, governme	ent, health	A third-party logistics provider offering multimodal freight brokerage and transportation management. The company's services cover truckload, less-than-truckload, refrigerated, flatbed and intermodal freight.
OIA Global									
<b>53</b> Soia Global	Portland, Ore. oiaglobal.com Jeffery Barrie, CEO	\$1,156 Top Industries Se Other Industries S					7.9 etail	1,249	A global third-party logistics company offering air and ocean freight forwarding, customs brokerage, warehousing and distribution, and packaging services.
Convoy									
54 CONVOY	Seattle convoy.com Dan Lewis, CEO	\$1,130 Top Industries Se Other Industries S						1,200	A digital freight broker founded in 2015. The company uses its technology to automate freight matching, pricing and scheduling to improve freight efficiency and offers a mobile app for carriers to find and bid on loads.
U.S. Xpress Enterp	rises								
<b>55</b> <i>U.S. XPRESS</i>	Chattanooga, Tenn. usxpress.com (NYSE: USX) Eric Fuller, President and CEO	\$1,083  Top Industries Se Other Industries S retail							The freight brokerage and dedicated contract carriage operations of truckload carrier U.S. Xpress Enterprises. The company provides freight brokerage services for truckload, less-than-truckload, refrigerated and flatbed freight.
Integrity Express L	ogistics								
56	Cincinnati ielfrieght.com Matthew Ventura, CEO	\$1,027 Top Industries Se Other Industries S Key Customers: A	Served: Autor	notive, industrial	and manufact	uring, governn	87.9 ail nent, health ca	682 are	A third-party logistics provider offering freight brokerage services for dry van, refrigerated, less-than-truckload, flatbed and intermodal freight.











Rank		Gross Revenue 2021	(in millions) 2020	Gross Revenue % Change	Net Revenue 2021	(in millions) 2020	Net Revenue % Change	Employees	Description of Services
Cardinal Logistics									
CARDINAL DESIGNATED   DELIVERY   LOGISTICS	Concord, N.C. cardlog.com (H.I.G. Capital) Vin McLoughlin, Chairman Tom Hostetler, CEO	Other Industries goods, industrie products, healt	Served: Cher al and manuf n care, office	15.5 otive, building pr micals, consume facturing, fashior equipment em, Office Depot	r packaged go n and apparel,	food and beve	rage, forest and	4,160 ics, durable d paper	A dedicated contract carrier and logistics provider. Services include last mile and home delivery, transportation management, drayage and warehousing and distribution.
Nippon Express (No	rth America)								
58  © NIPPON EXPRESS	Wood Dale, III. nipponexpressusa.com (Nippon Express, Tokyo, Japan) Toshiya Abe, President and CEO	\$971 Top Industries S Other Industries	\$844 erved: Consu Served: Aero	15 mer packaged g space and defer	\$90° loods, industrianse, automotiv	\$300° al and manufac e, health care	-70 cturing, oil and	2,900 gas	The North American operations of Japan- based logistics company Nippon Express. Services include air and ocean freight forwarding, brokerage and warehousing and distribution.
<b>Bollore Logistics (A</b>	mericas)								
59 BOLLORÉ	New York bollore.com/en Yves Laforgue, CEO of Americas			NA mer packaged g space and defer			NA	1,268	A third-party logistics provider offering cross-border services, air and ocean freight forwarding, supply chain management and final-mile delivery.
ITS Logistics									
60  tts  logistics	Sparks, Nev. its4logistics.com Scott Pruneau, CEO	Other Industries electronics, dur forest and paper rubber and plas	Served: Aero rable goods, in er products, goods stic products	92.9 otive, consumer space and defer industrial and magovernment, healercedes-Benz, \	nse, building pl anufacturing, f Ith care, office	roducts, chemi ashion and app equipment, oil	parel, food and I and gas, publ	beverage, ishing,	A third-party logistics provider offering services in supply chain solutions, intermodal and drayage, dedicated contract carriage and distribution and fulfillment.
Kenco Group									
61 XKENCO	Chattanooga, Tenn. kencogroup.com Denis Reilly, President and CEO	Other Industries computers and health care, off	Served: Autor electronics, fi ice equipmen	35.1 e goods, industr motive, building fashion and app nt, oil and gas, p on Nutrition, Pos	products, cher arel, food and ublishing, rubb	nicals, consum beverage, fore per and plastic	st and paper p products	5,800 loods, roducts,	A provider of warehousing and e-commerce distribution offering services in supply chain solutions and freight brokerage.
CJ Logistics Americ	a								
62 cy Logistics	Des Plaines, III. america.cjlogistics.com Kevin Coleman, Co-CEO Sung Yup Suh, Co-CEO	\$914 Top Industries S	NA erved: Consu	NA mer packaged g	\$914 loods, durable	NA goods, retail	NA	3,900	The North American logistics provider of South Korea-based CJ Logistics. The company offers warehousing and distribution, freight brokerage and supply chain management.

Numbers for previous year printed in **blue**.

NA = not applicable or not available



Rank		Gross Revenue 2021	e (in millions) 2020	Gross Revenue % Change	Net Revenue 2021	(in millions) 2020	Net Revenue % Change	Employees	Description of Services
affix									
63 TRAFFIX	Milton, Ontario traffix.com Chuck Snow, CEO	Other Industries computers and	Served: Aero electronics,	69.1 mer packaged go space and defen durable goods, fo blastic products	se, automotiv	e, building prod	ducts, chemica	ls,	An asset-based third-party logistics provider offering services that include dedicated contract carriage, supply chain management, refrigerated distribution and warehousing, intermodal and drayage and managed transportation.
adiant Logistics									
64 RADIANT	Bellevue, Wash. radiantdelivers.com (NYSE: RLGT) Bohn Crain, CEO	Other Industries packaged good forest and pape	Served: Aero ds, computers er products, g	e goods, food an space and defen s and electronics government, heal telecommunicat	se, automotive, industrial and the care, office	e, building prod d manufacturin	g, fashion and	apparel,	A global thrid-party logistics provider of air and ocean freight forwarding, dedicated contract carriage, warehousing and last-mile delivery.
Scan Global Logisti	cs A/S								
65 SCAN GLOBAL LOGISTICS	Seattle scangl.com (SGL International A/S) Allan Melgaard, CEO			NA pace and defense ion and apparel,			NA ng, retail	2,400	The North American operations of SGL International A/S. Combined with TransGroup to create one brand and company, offering ocean and air freight forwarding, warehousing and customs brokerage. Scan Global Logistics expanded its freight forwarding with the acquisition of Werner Enterprises air and ocean freight division in January 2021.
Armstrong Transpo	rt Group								
66 ARMSTRONG TRANSPORT GROUP	Charlotte, N.C. armstrongtransport.com Brian Mann, CEO	Other Industries	Served: Aero	73.1 mer packaged go space and defen th care, retail, rub	se, building p	oducts, durabl			A third-party logistics provider of truckload, less-than-truckoad, intermodal, freight brokerage, supply chain and transportation management and heavy-haul shipments.
PLS Logistics									
66 PLS LOGISTICS SERVICES	Cranberry Township, Pa. plslogistics.com Gregory Burns, Chairman, President and CEO	Other Industries	Served: Auto	92.7 Ig products, indus motive, chemical ment, health care	s, consumer p	ackaged good	s, durable goo	ds, forest	A North American logistics company offering truckload and less-than-truckload freight brokerage, air and ocean freight forwarding, ar in-house transportation management system and intermodal services.
Saddle Creek Logis	tics Services								
68 SaddleCreek LOGISTICS SERVICES	Lakeland, Fla. sclogistics.com Mark Cabrera, CEO	Other Industries products, office	Served: Dura	mer packaged goble goods, fashior rubber and plast Sam's, E&J Gall	on and appare ic products	I, food and bev		5,800 nd paper	A third-party logistics provider offering services in warehousing, e-commerce distribution and fleet services.

Numbers for previous year printed in **blue**.

NA = not applicable or not available



Rank		Gross Revenue 2021	(in millions) 2020	Gross Revenue % Change	Net Revenue 2021	(in millions) 2020	Net Revenue % Change	Employees	Description of Services
<b>BNSF Logistics</b>									
<b>69</b>	Dallas	\$800°	\$613°	30.5	\$125°	\$114°	9.6	700	A third-party logistics provider offering freight
BNSF	bnsflogistics.com  Dan Curtis, President	Top Industries Se	erved: Consu	mer packaged g	oods, industria	al and manufac	turing		brokerage and supply chain management services. BNSF Logistics is a subsidiary of Burlington Northern Santa Fe, a Berkshire Hathaway company that also is the parent of BNSF Railway.
<b>Matson Logistics</b>									
<b>70</b>	Concord, Calif.	\$793	\$537	47.7	NA	NA	NA	525	A third-party logistics provider offering
Matson	matson.com/logistics (NYSE: MATX) Rusty Rolfe, President	Top Industries Se Other Industries Key Customers: \ Bee Seafoods	Served: Build	ing products, du	rable goods, ir	ndustrial and m	anufacturing		intermodal, freight brokerage, warehousing and distribution and international supply chain services. Matson Logistics is a subsidiary of ocean shipping company Matson Inc.
Metro Supply Chair	n Group								
74	Montreal	\$770°	NA	NA	\$770°	NA	NA	6,000	A third-party logistics provider offering
METRO SUPPLY CHAIN GROUP	metroscg.com  Martin Graham, President Chiko Nanji, CEO	Top Industries Se Other Industries manufacturing, health care, offi	Served: Aeros fashion and	space and defer apparel, food an	warehousing, order fulfillment, freight brokerage, supply chain consulting and transportation management.				
Priority1 Inc.									
72	Little Rock, Ark.	\$757	\$425	78.1	\$141	\$79	78.5	550	A non-asset-based logistics provider of freight
priority	priority1.com  Daniel Berardi, CEO	Top Industries Se Other Industries computers and health care, offi telecommunicat	Served: Aero: electronics, o ce equipmer	space and defer durable goods, f	nse, automotive ashion and ap	e, building prod parel, forest an	lucts, chemica d paper produ	ls, cts,	brokerage, supply chain consulting and transportation management.
MegaCorp Logistic	s								
72	Wilmington, N.C.	\$742	\$350	112	\$102	\$54	88.9	550	A third-party logistics provider offering
(MegaCorp	megacorplogistics.com  Ryan Legg, CEO	Top Industries Se Other Industries paper products,	Served: Dura	ble goods, indus	ruckload and less-than-truckload services.				
BlueGrace Logistic	s								
7/	Tampa, Fla.	\$720	\$462	55.8	\$115°	\$75°	53.3	563	A third-party logistics provider specializing
bluegrace	mybluegrace.com  Bobby Harris, President and CEO		<b>Top Industries Served</b> : Consumer packaged goods, food and beverage, rubber and plastic products <b>Other Industries Served</b> : Building products, government, oil and gas						in truckload and less-than-truckload freight brokerage and supply chain management. BlueGrace is part of the technology portfolio of Warburg Pincus, a global private equity firm.

Numbers for previous year printed in **blue**.

NA = not applicable or not available



Rank		Gross Revenue 2021	(in millions) 2020	Gross Revenue % Change	Net Revenue (i 2021	n millions) 2020	Net Revenue % Change	Employees	Description of Services
Spot Freight									
<b>75</b> <b>\$</b> \$ \$ ₽ 0 T	Indianapolis spotinc.com Andrew Eisener, President		Served: Auton	97 mer packaged g notive, building					A third-party logistics company offering truckload and less-than truckload services in addition to intermodal and supply chain solutions.
Day & Ross									
76 DAY& ROSS	Hartland, N.B. dayross.com Bill Doherty, President and CEO	Other Industries industrial and n	Served: Buildi nanufacturing ealth care, offi	18.9 otive, consumer ing products, ch , fashion and ap ice equipment, c	emicals, compu	ters and elect beverage, for	rest and paper	products,	The third-party logistics operations of trucking and logistics company Day & Ross. Services include dedicated contract carriage, transportation management, warehousing and distribution, supply chain consulting, freight forwarding and customs brokerage.
<b>Covenant Logistics</b>	Group								
77 Covenant	Chattanooga, Tenn. covenanttransport.com (Nasdaq: CVLG) David Parker, CEO Joey B. Hogan, President	products Other Industries	Served: Chem	36.9 mer packaged graicals, computer tent, health care	s and electronic		G.		The North American third-party logistics operation of Covenant Logistics Group. Primary services include asset-based expedited and dedicated truckload capacity, warehousing, transportation management and freight brokerage.
Pepsi Logistics									
<b>78</b>	Plano, Texas pepsilogistics.com Doug Miller, Vice President of Operations	Other Industries	Served: Buildi	50.3 mer packaged ging products, he , Target, 3M, Do	alth care, office	equipment, r	42.5 ail ubber and plas	310	The logistics division of PepsiCo Inc., Pepsi Logistics provides asset-based services, warehousing and distribution.
ATS Logistics Servi	ces dba Sureway Transp	ortation							
79 SUREWAY Transportation Company	St. Cloud, Minn. sureway.com (ATS) Rollie Anderson, CEO	\$681 Top Industries S	\$451 erved: Consur	51 mer packaged g	\$106 oods, durable go	\$71 pods, food an	49.3 ad beverage	338	The freight brokerage and third-party logistics company of parent company ATS, offering less-than-truckload, truckload and intermodal services.
R&R Express		,							
80	Pittsburgh shiprrexp.com Richard Francis, Chairman, President and CEO		Served: Cons	NA otive, building pr umer packaged teel, GAF				354	The third-party logistics operations of transportation and logistics provider R&R Express. Services include freight brokerage, transportation management and project logistics.
<b>FLS Transportation</b>	Services								
81  FLS  TRANSPORT	Atlanta, Ga.  flstransport.com  John Leach,  President and CEO			60 otive, consumer trial and manufa			68.5 everage	385	A North American-based third-party logistics provider offering dry van, temperature controlled, flat bed, less-than-truckload and intermodal cross-border freight services.

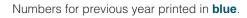
Numbers for previous year printed in **blue**.

NA = not applicable or not available



Rank		Gross Revenue 2021	(in millions) 2020	Gross Revenue % Change	Net Revenue 2021	(in millions) 2020	Net Revenue % Change	Employees	Description of Services			
Hellmann Worldwide	e Logistics (Americas)											
82	Doral, Fla.	\$585°	NA	NA	\$120°	NA	NA	2,229	The North American third-party logistics			
hellmann <sup>®</sup>	hellmann.com/en/united-states Reiner Heiken, CEO	Top Industries Se Other Industries	erved: Automo Served: Food	otive, fashion an and beverage	d apparel, hea	Ith care			operations of Hellman Worldwide Logistics, a Germany-based logistics company. Services offered include freight brokerage, air and ocean freight forwarding, customs brokerage and intermodal.			
Mullen Group												
02	Okotoks, Alberta	\$584°	NA	NA	\$115°	NA	NA	2,500	A North American group of companies under			
83  Mullen Group	mullen-group.com  Murray K Mullen, President and CEO	Top Industries Se	erved: Durable	e goods, industri	ial and manufa	cturing, retail			the Mullen Group name offering warehousing, truckload, specialized and intermodal logistics services.			
Cowan Logistics												
84	Baltimore	\$548	\$477	14.9	\$181	\$357	-49.3	1,594	An asset-based logistics provder offering			
© COWAN LOGISTICS	cowanlogistics.com  Dennis Morgan, CEO	Other Industries	Served: Build nanufacturing	mer packaged g ing products, ch g, fashion and ap ic products	emicals, comp	uters and elect	ronics, durable		truckload, freight brokerage and intermodal transportation services.			
Watco Logistics												
05	Pittsburg, Kan.	\$524	NA	NA	\$64	NA	NA	234	A supply chain focused logistics provider			
<b>85</b> <b>₩</b> watco	watco.com Dan Smith, CEO	Top Industries Se	erved: Buildin	g products, indu	strial and man	ufacturing, oil a	and gas		offering warehouse management and intermodal and drayage services.			
Axle Logistics												
06	Knoxville, Tenn.	\$520	\$176	195.5	\$67	\$23	191.3	260	A non-asset-based, third-party logistics			
<b>86</b> ▲ AXLE	axlelogistics.com Shawn McLeod, President			otive, consumer ing products, ch					company providing truckload, less-than- truckload, intermodal and warehousing services.			
TA Services												
07	Mansfield, Texas	\$516	\$402e	28.4	\$97	\$117°	-17.1	700	A North American-based third-party			
SERVICES	taservices.com Scott Schell, President and CEO	Top Industries Se Other Industries		mer packaged g ing products	oods, industria	ll and manufac	turing, food an	d beverage	logistics provider offering freight brokerage, transportation management, warehousing and fulfillment and cross-border logistics. Services include less-than-truckload, heavy haul, refrigerated and dry van equipment capabilities.			












Rank		Gross Revenue ( 2021	in millions) 2020	Gross Revenue % Change	Net Revenue 2021	(in millions) 2020	Net Revenue % Change	Employees	Description of Services
Circle Logistics	Fort Wayne, Ind.	\$513°	\$215	138.6	\$83°	\$37	124.3	540	A third-party logistics provider offering freight
Circle Logistics Personalized Logistics Transportation Endutions	circledelivers.com Eric Fortmeyer, CEO Chad Buchanan, CFO	Top Industries Se Other Industries S					nd manufactui	ring	brokerage and transportation management services.
Lazer Spot									
89	Alpharetta, Ga.	\$500	\$398	25.6	\$470°	\$398	18.1	5,200	North American logistics provider specializing
LAZER SPOT	(Greenbriar Equity Group) Adam Newsome, CEO	Top Industries Se Other Industries S							in transportation yard management.
<b>England Logistics</b>									
90	Salt Lake City	\$490°	\$490	0	\$105°	\$105	0	528	The third-party logistics operations of
England Logistics	englandlogistics.com  Jason Beardall,  President and CEO	Top Industries Se Other Industries S computers and e and paper products, plastic products,	Served: Aeros electronics, c acts, governr	space and defen durable goods, ir nent, health care	parel, forest				
<b>Venture Logistics</b>									
90	Indianapolis	\$490	NA	NA	\$343	NA	NA	1,400	Asset-based third-party logistics provider
<b>1</b> W	venturelogistics.com  Greg Eddy, President and CEO	Top Industries Se Other Industries S computers and 6	erved: Aeros	space and defen	se, building pr	oducts, consur	mer packaged		offering freight brokerage, dedicated contract carriage, supply chain consulting and warehouse and distribution services.
VENTURE		Key Customers: S WestRock	Subaru, Nissa	an, Ball Corpora	tion, Quaker, N	New-Indy Cont	ainerboard, Pe	eco Pallet,	
TransAmerica Expre	ess Logistics								
02	Sacramento, Calif.	\$480°	\$480	0	\$140°	\$140	0	50	A freight brokerage provider offering truckload,
92 TransAmerica Express	transamericaexp.com  Paul Virdi, President and CEO	Top Industries Se Other Industries S government, hea	erved: Aeros	space and defen	se, automotive			age,	less-than-truckload, temperature-controlled, intermodal rail and expedited services.
<b>Logistics Dynamics</b>	;								
93	Buffalo, N.Y.	\$477	NA	NA	\$69	NA	NA	53	A non-asset based third-party logistics
	shipidi.com  Bob Stull, CEO Brenda Stasiulis, CFO	Top Industries Se Other Industries S retail							provider that specializes in freight broker related services utilizing truckload, intermodal, and less-than-truckload transportation.











Rank		Gross Revenue 2021	(in millions) 2020	Gross Revenue % Change	Net Revenue (i 2021	n millions) 2020	Net Revenue % Change	Employees	Description of Services
<b>Marten Transport</b>									
94	Mondovi, Wis.	\$474	\$495	-4.2	\$353°	\$371°	-4.9	1,735	The third-party logistics operations of truckload
MARTEN	marten.com (Nasdaq: MRTN) Timothy Kohl, President	Top Industries S Other Industries	erved: Consur Served: Chen	mer packaged g nicals, computer	oods, food and bestronic	oeverage, reta s, fashion and	ail d apparel		carrier Marten Transport. Services include dedicated contract carriage and freight brokerage.
ProTrans									
95 PROTRANS	Indianapolis  protrans.com  Luis Eraña, CEO	\$450° Top Industries S	NA erved: Durable	NA e goods, industr	\$115° ial and manufact	NA turing, retail	NA	1,150	A global freight brokerage and logistics provider with specialization in ocean freight forwarding.
Averitt Express									
96	Cookeville, Tenn.	\$399	\$327	22	\$291	NA	NA	1,500	The third-party logistics operations of
AVERITT	averittexpress.com  Gary Sasser,  Chairman and CEO	Other Industries goods, compute and paper products plastic products	Served: Aeros ers and electi lucts, governr s, telecommu	otive, industrial a space and defer ronics, durable g ment, health car nications el, Petco, PODS	age, forest	less-than-truckload carrier Averitt Express. Services include dedicated contract carriage, freight brokerage, freight forwarding, transportation management, warehousing and distribution, order fulfillment and supply chain consulting.			
Cornerstone System	ns								
97 CORNERSTONE	Memphis, Tenn. cornerstone-systems.com Tim Clay, President and CEO	\$394 \$305 29.2 \$45° \$35° 28.6 198  Top Industries Served: Food and beverage, retail Other Industries Served: Aerospace and defense, automotive, building products, consumer packaged goods, computers and electronics, industrial and manufacturing, fashion and apparel, forest and paper products, government, rubber and plastic products							A North American logistics company providing intermodal, railcar consolidation, freight brokerage, less-than-truckload, cross-border services and intermodal and drayage operations.
Magellan Transport	Logistics								
98	Jacksonville, Fla.	\$374	\$167	124	\$59	\$26	126.9	175	A third-party logistics provider offering freight
MAGELLAN Transport Logistics	magellantransportlogistics.com Tom Piatak, CEO	Top Illudoti 100 O	erved: Food a Served: Indus	nd beverage, go strial and manufa	overnment, retail acturing				brokerage and supply chain management services.
Legacy Supply Cha	in Services								
99	Franklin, Ind.	\$365	\$290	25.9	\$279	\$222	25.7	2,800	A third-party logistics provider that offers
LEGACY	legacyscs.com  Mike Glodziak,  President and CEO	Top Industries S Key Customers: SimpliSafe	erved: Consur Sam's Club, \	mer packaged g Walmart, Loblaw	oods, industrial a 's, GE Appliance	and manufact e/Haier, LG, C	uring, food an Ontario Canna	d beverage bis Store,	freight brokerage and supply chain management services.
Steam Logistics									
100	Chattanooga, Tenn.	\$358	NA	NA	\$45	NA	NA	425	A third-party logistics company offering
SteamLogistics	steamlogistics.com  Jason Provonsha, CEO			g products, dura umer packaged	truckload and less-than-truckload freight brokerage, ocean and air freight forwarding and warehousing services.				

Numbers for previous year printed in **blue**.

NA = not applicable or not available



# Top Freight Brokerage Firms

Companies are ranked based on annual gross revenue and include a description of the type of freight handled.

#### 1 C.H. Robinson Worldwide

ss Revenue Net Revenue \$14.5 billion \$1.8 billion air/expedited, rail intermodal, LTL, dry van truckload, refrigerated, flatbed/ heavy haul, bulk/tank

#### 2 Total Quality Logistics

Gross Revenue: Net Revenue: \$1.4 billion \$7.8 billion rail intermodal, LTL, dry van truckload, refrigerated, flatbed/heavy haul. bulk/tank

#### 3 Coyote Logistics

Gross Revenue \$5.5 billion<sup>e</sup> \$710 million<sup>e</sup> rail intermodal, LTL, dry van truckload, refrigerated, flatbed/heavy haul

#### 4 Echo Global Logistics

ross Revenue: Net \$3.7 billion \$540.3 million air/expedited, rail intermodal, LTL, dry van truckload, refrigerated, flatbed/ heavy haul, bulk/tank

#### 5 MODE Global

Gross Revenue: Net Revenue: \$430.5 million \$3.4 billion air/expedited, rail intermodal, LTL, dry van truckload, parcel

#### 6 Landstar System

Gross Revenue: \$550 million<sup>e</sup> \$3.4 billion<sup>e</sup> air/expedited, rail intermodal, LTL, dry van truckload, flatbed/heavy haul, bulk/tank

#### 7 Worldwide Express/ GlobalTranz

ss Revenue: \$3.3 billion<sup>e</sup> \$623 millione air/expedited, LTL, dry van truckload, refrigerated, flatbed/heavy haul,

#### 8 Uber Freight/Transplace Inc.

Gross Revenue: Net Revenue \$2.8 billion \$300 million<sup>e</sup> air/expedited, rail intermodal, LTL, dry van truckload, refrigerated, flatbed/ heavy haul, bulk/tank, parcel

#### 9 XPO Logistics

Net Revenue: \$2.7 billion \$427 million air/expedited, rail intermodal, LTL, dry van truckload, refrigerated, flatbed/ heavy haul

#### 10 J.B. Hunt Integrated Capacity **Solutions**

Net Revenue: \$2.5 billion \$300 million<sup>e</sup> air/expedited, rail intermodal, LTL, dry van truckload, refrigerated, flatbed/ heavy haul, bulk/tank

#### 11 Hub Group

Gross Revenue: Net Revenue: \$2 billion \$0 million rail intermodal, LTL, dry van truckload, refrigerated, flatbed/heavy haul

#### 12 Nolan Transportation Group

Gross Revenue: Net Revenue: \$270 million<sup>e</sup> \$1.9 billion air/expedited, rail intermodal, LTL, dry van truckload, refrigerated, flatbed/ heavy haul

#### 13 Arrive Logistics

Gross Revenue: Net Revenue: \$1.6 billion \$200 millione rail intermodal, LTL, dry van truckload, refrigerated, flatbed/heavy haul

#### 14 ArcBest Corp.

Gross Revenue: Net Revenue: \$1.6 billion \$195 million air/expedited, rail intermodal, LTL, dry van truckload, refrigerated, flatbed/ heavy haul

#### 15 Schneider

Net Revenue: \$1.5 billion<sup>e</sup> \$215 million<sup>e</sup> air/expedited, rail intermodal, LTL, dry van truckload, refrigerated, flatbed/ heavy haul, bulk/tank

#### 16 Allen Lund Co.

Gross Revenue: Net Revenue: \$143.3 million \$1.2 billion air/expedited, rail intermodal, LTL, dry van truckload, refrigerated, flatbed/ heavy haul

#### 17 King of Freight

Net Revenue: \$1.2 billion \$152 million rail intermodal, LTL, dry van truckload, refrigerated, flatbed/heavy haul

#### 18 Redwood Logistics

Gross Revenue: Net Revenue: \$1.2 billion \$173 million LTL, dry van truckload, refrigerated, flatbed/heavy haul

#### 19 Ascent Global Logistics

Gross Revenue: Net Revenue: \$1.1 billion \$146 million air/expedited, rail intermodal, LTL, dry van truckload, refrigerated, flatbed/ heavy haul, bulk/tank

#### 20 Convov

Gross Revenue: Net Revenue: \$1.1 billione \$135 millione LTL, dry van truckload

#### 21 Integrity Express Logistics

Gross Revenue: Net Revenue \$1.0 billion \$124 million air/expedited, rail intermodal, LTL, dry van truckload, refrigerated, flatbed/ heavy haul

#### 22 Trinity Logistics

\$992.2 million \$141.5 million air/expedited, rail intermodal, LTL, dry van truckload, refrigerated, flatbed/ heavy haul, bulk/tank

#### 23 Traffix

Gross Revenue: Net Revenue: \$161.6 million \$898 million air/expedited, rail intermodal, LTL, dry van truckload, refrigerated, flatbed/ heavy haul, bulk/tank, parcel

#### 24 ITS Logistics

Gross Revenue: Net Revenue: \$874.6 million \$125.1 million air/expedited, rail intermodal, LTL, dry van truckload, refrigerated, bulk/ tank

#### 25 PLS Logistics

Net Revenue: \$850 million \$105 million air/expedited, rail intermodal, LTL, dry van truckload, refrigerated, flatbed/ heavy haul, bulk/tank

#### 25 Armstrong Transport Group

Gross Revenue: Net Revenue: \$850 million \$105 million rail intermodal, LTL, dry van truckload, refrigerated, flatbed/heavy haul

#### 27 Knight-Swift Transportation

Gross Revenue: Net Revenue: \$817 million \$115 million<sup>e</sup> rail intermodal, LTL, dry van. refrigerated, flatbed/heavy haul, ocean container

#### 28 BNSF Logistics

\$800 millione \$125 millione air/expedited, rail intermodal, LTL, dry van truckload, refrigerated, flatbed/ heavy haul

#### 29 Priority1 Inc.

Gross Revenue: Net Revenue: \$757 million \$141 million air/expedited, rail intermodal, LTL, dry van truckload, refrigerated, flatbed/ heavy haul

#### 30 MegaCorp Logistics

ss Revenue: Net Revenue \$742.1 million \$102 million air/expedited, rail intermodal, LTL, dry van truckload, refrigerated, flatbed/ heavy haul

#### 31 BlueGrace Logistics

ross Revenue: \$720 million \$115 million<sup>e</sup> air/expedited, rail intermodal, LTL, dry van truckload, refrigerated, flatbed/ heavy haul

#### 32 Spot Freight

Gross Revenue: Net Revenue: \$713 million \$65 million rail intermodal, LTL, dry van truckload, refrigerated, flatbed/heavy haul. bulk/tank, parcel

#### 33 Pepsi Logistics

Net Revenue: \$705 million \$57 million rail intermodal, LTL, dry van truckload, refrigerated, flatbed/heavy haul, bulk/tank, parcel

#### 34 Sureway Transportation

Gross Revenue: Net Revenue: \$681 million \$106 million rail intermodal, LTL, dry van truckload

#### 35 R&R Express

Gross Revenue: Net Revenue: \$649.5 million \$113.7 million dry van truckload, rail intermodal, LTL, flatbed/heavy haul, air/expedited

#### 36 Werner Logistics

Gross Revenue: Net Revenue: \$622.5 million \$87.1 million air/expedited, rail intermodal, LTL, dry van truckload, refrigerated, flatbed/ heavy haul, bulk/tank

#### 37 FLS Transportation Services

Gross Revenue: Net Revenue \$600 million \$91 million air/expedited, rail intermodal, LTL, dry van truckload, refrigerated, flatbed/ heavy haul, bulk/tank

#### 38 Axle Logistics

Gross Revenue: Net Revenue: \$519.6 million \$66.7 million rail intermodal, LTL, dry van truckload, refrigerated, flatbed/heavy haul

#### 39 Circle Logistics

Gross Revenue: Net Revenue: \$513.5 million \$83.2 million air/expedited. LTL. dry van truckload. flatbed/heavy haul

#### 40 TransAmerica Express Logistics

Gross Revenue: Net Revenue: \$480.2 millione \$140.4 millione rail intermodal, LTL, dry van truckload, refrigerated, flatbed/heavy haul





# Top Freight Brokerage Firms (continued)

#### 41 DSV A/S

Net Revenue \$478.3 million \$56.9 million air/expedited, rail intermodal, LTL, dry van truckload, flatbed/heavy haul, parcel

#### 42 Matson Logistics

Gross Revenue: Net Revenue: \$477 million<sup>e</sup> NA air/expedited, rail intermodal, LTL, dry van truckload, refrigerated, flatbed/ heavy haul, bulk/tank

#### 42 Logistics Dynamics

Gross Revenue: Net Revenue \$477 million \$69 million dry van truckload, rail intermodal, LTL

#### 44 TA Services

Gross Revenue: Net Revenue: \$474.5 million \$56.5 million LTL, dry van truckload, flatbed/heavy haul, refrigerated

#### 45 England Logistics

\$450.1 millione \$104.8 millione rail intermodal, LTL, dry van truckload, refrigerated, flatbed/heavy haul,

#### 46 Cornerstone Systems

\$394 million \$45 million<sup>e</sup> rail intermodal, LTL, dry van truckload

#### 47 Universal Logistics Holdings

Gross Revenue: Net Revenue: \$387 millione \$55 millione air/expedited, rail intermodal, LTL, dry van truckload, refrigerated, flatbed/ heavy haul, bulk/tank, parcel

#### 48 U.S. Xpress Enterprises

Gross Revenue: Net Revenue: \$381 million \$48.1 million LTL, dry van truckload, refrigerated, flatbed/heavy

#### 49 NFI

Gross Revenue: Net Revenue: \$377 million<sup>e</sup> \$46 million<sup>e</sup> rail intermodal, LTL, dry van truckload, refrigerated

#### 50 Magellan Transport Logistics

Revenue: \$374 million \$59 million air/expedited, rail intermodal, LTL, dry van truckload, flatbed/heavy haul

#### 51 Triple T Transport

ss Revenue: \$340 million \$31 million rail intermodal, LTL, dry van truckload, refrigerated, flatbed/heavy haul

#### 52 KAG Logistics

Gross Revenue: Net Revenue: \$329 million \$45 million<sup>e</sup> bulk/tank

#### 53 Roar Logistics

Gross Revenue: Net Revenue: \$327.6 million \$37.3 million air/expedited, rail intermodal, LTL, dry van truckload, refrigerated, flatbed/ heavy haul

#### 54 Covenant Transport Solutions

Gross Revenue: Net Revenue: \$321.2 million \$50 million air/expedited, rail intermodal, LTL, dry van truckload, flatbed/heavy haul, parcel

#### 55 USAT Logistics

\$310.3 million \$37.5 million rail intermodal, dry van truckload

#### 56 Watco Logistics

Pross Revenue: \$310 million<sup>e</sup> \$50 million<sup>e</sup> rail intermodal, LTL, dry van truckload, refrigerated, flatbed/heavy haul

#### 57 Sunset Transportation

ross Revenue: \$296 million \$42 million air/expedited, rail intermodal, LTL, dry van truckload, refrigerated, flatbed/ heavy haul, bulk/tank

#### 58 Transfix

Gross Revenue: Net Revenue: \$295.5 million \$19 million LTL, dry van truckload

#### 59 Johanson Transportation Service

Gross Revenue: Net Revenue: \$281 million \$40 million<sup>e</sup> air/expedited, rail intermodal, LTL, dry van truckload, refrigerated, flatbed/ heavy haul, bulk/tank

#### 60 R2 Logistics

Gross Revenue: Net Revenue: \$275 million<sup>e</sup> \$41 million<sup>e</sup> air/expedited, rail intermodal, LTL, dry van truckload, refrigerated, flatbed/ heavy haul

#### 61 Day & Ross

Net Revenue: Gross Revenue: \$250 million \$42.5 million air/expedited, rail intermodal, LTL, dry van truckload, refrigerated, flatbed/ heavy haul

#### **62 Direct Connect Logistix**

Gross Revenue: Net Rev \$249.9 million \$36.1 million rail intermodal, LTL, dry van truckload

#### 63 Beemac Logistics

Gross Revenue: Net Revenue \$248 million \$27.6 million air/expedited, rail intermodal, LTL, dry van truckload, refrigerated, flatbed/ heavy haul, bulk/tank

#### 64 Ryder Supply Chain Solutions

Gross Revenue: Net Revenue: \$246 million \$35 million<sup>e</sup> air/expedited, LTL, dry van truckload, refrigerated, flatbed/heavy haul

#### 65 FitzMark

Gross Revenue: Net Revenue: \$240 millione \$40 millione air/expedited, rail intermodal, LTL, dry van truckload, refrigerated

#### 66 RPM Freight Systems

Gross Revenue: Net Revenue: \$227.9 million \$37.3 million air/expedited, rail intermodal, LTL, dry van truckload, refrigerated, flatbed/ heavy haul, bulk/tank, auto hauling

#### **67 Logistics Plus**

Gross Revenue: Net Revenue: \$214 million \$30 million air/expedited, rail intermodal, LTL, dry van truckload, refrigerated, flatbed/ heavy haul, bulk/tank, parcel

#### 68 Capstone Logistics

oss Revenue: \$213 million \$24.3 million rail intermodal, LTL, dry van truckload, refrigerated, flatbed/heavy haul

#### 69 Dupré Logistics

ross Revenue: \$27.4 million \$200 million rail intermodal, LTL, dry van truckload, refrigerated, flatbed/heavy haul, bulk/tank

#### 70 Genpro Inc.

Net Revenue: Gross Revenue: \$199 million \$20 million rail intermodal, LTL, dry van truckload, refrigerated, flatbed/heavy haul

#### 71 Kirsch Transportation

Gross Revenue: Net Revenue: \$195.7 million \$25 million<sup>e</sup> rail intermodal, dry van truckload, refrigerated, flatbed/heavy haul

#### 72 Ease Logistics

Gross Revenue: Net Revenue: \$195.4 million \$17.2 million rail intermodal, LTL, dry van truckload, refrigerated, flatbed/heavy haul

#### 73 US Logistics

Net Revenue: \$25.2 million \$187 million air/expedited, rail intermodal, LTL, dry van truckload, refrigerated, flatbed/ heavy haul, bulk/tank

#### 73 Ashley Distribution Services

Gross Revenue: Net Revenue: \$187 million \$25 million<sup>e</sup> LTL, dry van truckload, rail intermodal

#### 75 Radiant Logistics

Gross Revenue: Net Revenue: \$180 million<sup>e</sup> \$26 million LTL, dry van truckload, refrigerated

#### 76 Steam Logistics

Gross Revenue: Net Revenue: \$176 million \$25 million<sup>e</sup> rail intermodal, LTL, dry van truckload, air/expedited

#### 77 Becker Logistics

Gross Revenue: Net Revenue: \$172.9 million \$26.2 million rail intermodal, LTL, dry van truckload, refrigerated, flatbed/heavy haul

#### 78 CRST The Transportation Solution

Gross Revenue: Net Revenue: \$166 million \$30 million<sup>e</sup> LTL, dry van truckload, refrigerated, flatbed/heavy haul

#### **79 Venture Connect**

Gross Revenue: Net Revenue: \$163 million \$20 million dry van truckload, LTL, rail intermodal, air/expedited, flatbed/heavy haul

#### 80 Longship

Gross Revenue: Net Revenue: \$161.7 million \$13.9 million dry van truckload, refrigerated, flatbed/ heavy haul

#### 81 C.L. Services

Bross Revenue: Net Revenue: \$156.2 million \$20.1 million air/expedited), rail intermodal, LTL, dry van truckload, refrigerated, flatbed/ heavy haul

#### 82 Cardinal Logistics

Gross Revenue: Net Revenue: \$154 million \$22 million air/expedited, rail intermodal, LTL, dry van truckload, refrigerated, flatbed/ heavy haul

#### 83 Corporate Traffic Logistics

Bross Revenue: Net Revenu \$151.6 million \$20 million<sup>e</sup> dry van truckload, refrigerated, flatbed/ heavy haul, LTL, rail intermodal

#### 84 SPI Logistics

Net Revenue: \$150.2 million \$25.3 million rail intermodal, LTL, dry van truckload, refrigerated, flatbed/heavy haul

#### 85 Cowan Logistics

Gross Revenue: Net Revenue: \$150 million \$17.7 million dry van truckload

#### 86 Koch Logistics

Net Revenue: \$148.2 million \$22.3 million air/expedited, rail intermodal, LTL, dry van truckload, refrigerated, flatbed/ heavy haul





# Top Freight Brokerage Firms (continued)

#### 87 Bay & Bay Transportation

\$147.6 million \$14.8 million rail intermodal, LTL, dry van truckload, refrigerated

#### 88 ST Freight

\$146.3 million \$19 million LTL, dry van truckload, refrigerated, flatbed/heavy haul

#### 89 Marten Transport

Gross Revenue: Net Revenue: \$145.3 million \$24.2 million refrigerated

#### 89 Tallgrass Freight Co.

\$145.3 million \$20 million<sup>e</sup> air/expedited, rail intermodal, LTL, dry van truckload, refrigerated

#### 91 Nationwide Logistics

Gross Revenue: \$138 million \$20.1 million air/expedited, rail intermodal, LTL, dry van truckload, refrigerated, flatbed/ heavy haul, bulk/tank, parcel

#### 92 Amstan Logistics

Gross Revenue: Net Revenue: \$137 million \$14.2 million LTL, dry van truckload, refrigerated, flatbed/heavy haul

#### 93 Buchanan Logistics

Gross Revenue: \$134.6 millione \$22.1 millione dry van truckload, flatbed/heavy haul

#### 94 Edge Logistics

Gross Revenue: Net Revenue: \$134.3 million \$13.3 million dry van truckload, refrigerated, bulk/

#### 95 ODW Logistics

Net Revenue: \$132.4 million \$21.8 million air/expedited, rail intermodal, LTL, dry van truckload, refrigerated, flatbed/ heavy haul, parcel

#### 96 RLS Logistics

\$126.5 million \$18.2 million LTL, dry van truckload, refrigerated

#### 97 Blue Marlin Logistics Group

Gross Revenue: Net Revenue: \$125 million \$15 million<sup>e</sup> dry van truckload, refrigerated

#### 98 BM2 Freight Services

\$122.8 million \$21.6 million rail intermodal, bulk/tank, dry van truckload, air/expedited, LTL

#### 99 AIT Worldwide Logistics

Gross Revenue: Net R \$122.3 million \$21.4 million air/expedited, rail intermodal, LTL, dry van truckload, refrigerated, flatbed/ heavy haul, parcel

#### 100 Fifth Wheel Freight

Gross Revenue: Net Revenue: \$118.9 million \$15.1 million LTL, dry van truckload, refrigerated, flatbed/heavy haul

## **Top Dedicated Contract Carriers**

#### 1 J.B. Hunt Dedicated Contract Services

Total Power Units: 11,689

#### 2 Penske Logistics

Total Power Units: 8.505

#### 3 Ryder Supply Chain Solutions

Total Power Units: 5.300

#### 4 Werner Logistics

Total Power Units: 5,235

#### 5 Knight-Swift Transportation

Total Power Units: 4,800

#### 6 NFI Transportation

Total Power Units: 4.600

#### 7 Schneider

Total Power Units: 4.265

#### 8 Cardinal Logistics

Total Power Units: 3.450

#### 9 U.S. Xpress Enterprises Total Power Units: 2,564

#### 10 Hub Group

Total Power Units: 2.427

#### 11 C.R. England Inc.

Total Power Units: 2.375

#### 12 Solistica

Total Power Units: 2.339

#### 13 Day & Ross

Total Power Units: 2.300

#### 14 Marten Transport

Total Power Units: 1,572

#### 15 Covenant Logistics Group

Total Power Units: 1.450

#### 16 Ashley Distribution Services

Total Power Units: 1,445

#### 17 DHL Supply Chain (North America)

Total Power Units: 1,400

#### 18 TFI International

Total Power Units: 1.382

#### 19 Averitt Express

Total Power Units: 1.381

#### 20 Universal Logistics Holdings

Total Power Units: 1.163

#### 21 Venture Transport

Total Power Units: 850

#### 22 AIM Integrated Logistics

Total Power Units: 722

#### 23 USAT Logistics

Total Power Units: 701

#### 24 Blackhawk Transport

Total Power Units: 612

#### 25 Bay & Bay Transportation

Total Power Units: 600

#### 26 Dupré Logistics

Total Power Units: 550

#### 26 Lineage Logistics

Total Power Units: 550

#### 28 CRST Dedicated

Total Power Units: 500

#### 29 A. Duie Pyle

Total Power Units: 458

#### 30 Transervice Logistics

Total Power Units: 435

#### 31 Fidelitone

Total Power Units: 350

#### 32 Legacy Supply Chain Services

Total Power Units: 275

#### 33 Redwood Logistics

Total Power Units: 260

#### 34 Kenco Logistics Services Total Power Units: 252

#### 35 Maersk Logistics (Americas)

Total Power Units: 251

#### 36 Atech Logistics

Total Power Units: 250

37 AMX

Total Power Units: 220

#### 38 Burris Logistics

Total Power Units: 200

#### 39 ITS Logistics Dedicated

Total Power Units: 177

#### 40 Saddle Creek Logistics Services

Total Power Units: 157

#### 41 AIT Worldwide Logistics

Total Power Units: 152





# Top Dry Storage Warehousing Firms

1 DHL Supply Chain (North America)

> Total Storage: 139.6 million square feet Number of warehouses: 493

2 GXO Logistics

Total Storage: 90 million square feet Number of warehouses: 316

3 Ryder Supply Chain Solutions

Total Storage: 80 million square feet Number of warehouses: 330

4 NFI

Total Storage: 60 million square feet Number of warehouses: 162

5 Geodis (North America)

Total Storage: 52.1 million square feet Number of warehouses: 303

6 CJ Logistics America

Total Storage: 51.1 million square feet Number of warehouses: 71

7 Kenco Logistics Services

Total Storage: 36.3 million square feet Number of warehouses: 103

8 Saddle Creek Logistics Services

Total Storage: 31 million square feet Number of warehouses: 80

9 FedEx Logistics

Total Storage: 30.7 million square feet Number of warehouses: 110

10 Penske Logistics

Total Storage: 27.4 million square feet Number of warehouses: 98

11 UniGroup

Total Storage: 25 million square feet Number of warehouses: 110

12 DB Schenker (North America)

Total Storage: 23.7 million square feet Number of warehouses: 91

13 Kuehne + Nagel (North America)

> Total Storage: 18.7 million square feet Number of warehouses: 87

14 Ceva Logistics (North America)

> Total Storage: 18.1 million square feet Number of warehouses: 119

15 Maersk Logistics (Americas)

Total Storage: 18 million square feet Number of warehouses: 65

16 UPS Supply Chain Solutions

Total Storage: 17.3 million square feet Number of warehouses: 144

17 DSV

Total Storage: 16.4 million square feet Number of warehouses: 65

18 Warehouse Services Inc.

Total Storage: 14 million square feet Number of warehouses: 30

**18 WSI** 

Total Storage: 14 million square feet Number of warehouses: 52

20 Radial

Total Storage: 13.4 million square feet Number of warehouses: 22

21 C.H. Robinson Worldwide

Total Storage: 12.9 million square feet Number of warehouses: 283

22 Metro Supply Chain Group

Total Storage: 12.8 million square feet Number of warehouses: 83

23 Universal Logistics Holdings

Total Storage: 12.2 million square feet Number of warehouses: 32

24 Expeditors International of Washington

Total Storage: 11.7 million square feet Number of warehouses: 133

25 APL Logistics (North America)

Total Storage: 11.2 million square feet Number of warehouses: 43

26 Neovia Logistics

Total Storage: 10.2 million square feet Number of warehouses: 49

27 Cardinal Health 3PL Supply **Chain Solutions** 

Total Storage: 10 million square feet Number of warehouses: 38

28 Syncreon Holdings

Total Storage: 9.9 million square feet Number of warehouses: 44

29 Legacy Supply Chain Services

Total Storage: 8 million square feet Number of warehouses: 27

29 Peoples Services

Total Storage: 8 million square feet Number of warehouses: 42

29 Wagner Logistics

Total Storage: 8 million square feet Number of warehouses: 23

32 Holman Logistics

Total Storage: 7.9 million square feet Number of warehouses: 20

33 FW Logistics

Total Storage: 7.8 million square feet Number of warehouses: 20

34 Hub Group

Total Storage: 7.2 million square feet Number of warehouses: 23

34 Verst Logistics

Total Storage: 7.2 million square feet Number of warehouses: 25

36 Nippon Express (North America)

> Total Storage: 6.9 million square feet Number of warehouses: 66

37 Kane Logistics

Total Storage: 6.8 million square feet Number of warehouses: 21

38 Technicolor Global Logistics

Total Storage: 6.5 million square feet Number of warehouses: 12

39 Atlanta Bonded Warehouse

Total Storage: 6.4 million square feet Number of warehouses: 15

39 ODW Logistics

Total Storage: 6.4 million square feet Number of warehouses: 26

41 WOW Logistics

Total Storage: 6 million square feet Number of warehouses: 19

41 Whiplash

Total Storage: 6 million square feet Number of warehouses: 18

43 Sunland Logistics Solutions

Total Storage: 5.4 million square feet Number of warehouses: 16

44 United Facilities

Total Storage: 5 million square feet Number of warehouses: 12

44 Barrett Distribution

Total Storage: 5 million square feet Number of warehouses: 21

44 Comprehensive Logistics

Total Storage: 5 million square feet Number of warehouses: 20

44 Logistics Plus

Total Storage: 5 million square feet Number of warehouses: 14

44 Dimerco Express Group (North America)

Total Storage: 5 million square feet Number of warehouses: 38

49 Taylored Services

Total Storage: 4.5 million square feet Number of warehouses: 12

49 TAGG Logistics

Total Storage: 4.5 million square feet Number of warehouses: 23

49 The Shippers Group

Total Storage: 4.5 million square feet Number of warehouses: 11

52 Odyssey Logistics & Technology

> Total Storage: 4.2 million square feet Number of warehouses: 56

53 SCI Group

Total Storage: 4 million square feet Number of warehouses: 32

53 Seko Logistics

Total Storage: 4 million square feet Number of warehouses: 90

53 Reo Logistics

Total Storage: 4 million square feet Number of warehouses: 5





## Top Dry Storage Warehousing Firms (continued)

53 Estes Forwarding Worldwide

Total Storage: 4 million square feet Number of warehouses: 17

57 Kintetsu World Express (North America)

> Total Storage: 3.8 million square feet Number of warehouses: 40

58 A. Duie Pyle

Total Storage: 3.5 million square feet Number of warehouses: 16

59 Yusen Logistics (North America)

> Total Storage: 3.2 million square feet Number of warehouses: 33

**60 Covenant Logistics Group** 

Total Storage: 3 million square feet Number of warehouses: 17

**60 Evans Distribution Systems** 

Total Storage: 3 million square feet Number of warehouses: 6

60 RJW Logistics

Total Storage: 3 million square feet Number of warehouses: 7

60 Kontane Logistics

Total Storage: 3 million square feet Number of warehouses: 18

64 Hitachi Transport System (North America)

> Total Storage: 2.8 million square feet Number of warehouses: 48

65 Grupo Porteo

Total Storage: 2.7 million square feet Number of warehouses: 23

66 Jillamy Packaging and Warehouse

> Total Storage: 2.5 million square feet Number of warehouses: 18

66 AIT Worldwide Logistics

Total Storage: 2.5 million square feet Number of warehouses: 61

68 Koch Logistics

Total Storage: 2.2 million square feet Number of warehouses: 4

69 Averitt Express

Total Storage: 2.1 million square feet Number of warehouses: 45

69 CRST The Transportation Solution

> Total Storage: 2.1 million square feet Number of warehouses: 60

71 ACCEL Logistica

Total Storage: 2 million square feet Number of warehouses: 23

71 OIA Global

Total Storage: 2 million square feet Number of warehouses: 13

71 TA Services

Total Storage: 2 million square feet Number of warehouses: 11

# Top Refrigerated Warehousing Firms

1 Lineage Logistics Total Storage: 2.5 billion cubic feet Number of Warehouses: 400

2 Americold Logistics Total Storage: 1.5 billion cubic feet

Number of Warehouses: 250

3 VersaCold Logistics Services Total Storage: 120 million cubic feet Number of Warehouses: 27

4 Penske Logistics

Total Storage: 83.5 million cubic feet Number of Warehouses: 98

5 Burris Logistics

Total Storage: 65 million cubic feet Number of Warehouses: 13

6 Conestoga Cold Storage Total Storage: 64 million cubic feet

Number of Warehouses: 5

7 Midwest Refrigerated Services

Total Storage: 45.9 million cubic feet Number of Warehouses: 7

8 Hanson Logistics

Total Storage: 34 million cubic feet Number of Warehouses: 8

9 Confederation Freezers

Total Storage: 29 million cubic feet Number of Warehouses: 8

10 RLS Logistics

Total Storage: 27.1 million cubic feet Number of Warehouses: 8

11 FW Logistics

Total Storage: 24 million cubic feet Number of Warehouses: 20

12 DHL Supply Chain (North America)

> Total Storage: 11 million cubic feet Number of Warehouses: 493

13 Covenant Logistics Group Total Storage: 7.5 million cubic feet

Number of Warehouses: 17

14 ODW Logistics

Total Storage: 6.5 million cubic feet Number of Warehouses: 26

15 Peoples Services

Total Storage: 1.9 million cubic feet Number of Warehouses: 42

16 Koch Logistics

Total Storage: 1.5 million cubic feet Number of Warehouses: 4



# Top Airfreight Forwarders

1 Kuehne + Nagel

Airfreight: 2.220.000 Headquarters: Switzerland

2 DHL Supply Chain & Global Forwarding

Airfreight: 2,096,000 Headquarters: Germany

3 DSV A/S

Airfreight: 1,600,000 Headquarters: Denmark

4 DB Schenker

Airfreight: 1,400,000 Headquarters: Germany

5 Expeditors International of Washington

Airfreight: 1.047.200 Headquarters: United States

6 Nippon Express

Airfreight: 971,763 Headquarters: Japan

7 UPS Supply Chain Solutions

Airfreight: 965.700 Headquarters: United States

**8 Bollore Logistics** 

Airfreight: 656,000 Headquarters: France

9 Kintetsu World Express (North America)

> Airfreight: 556,875 Headquarters: Japan

10 Hellmann Worldwide Logistics

Airfreight: 552.640 Headquarters: Germany

11 Sinotrans Ltd.

Airfreight: 532,300 Headquarters: China

12 Kerry Logistics

Airfreight: 520,415 Headquarters: Hong Kong

13 AWOT Global Logistics Group

Airfreight: 486.216 Headquarters: China

14 Ceva Logistics

Airfreight: 474.000 Headquarters: France

15 CTS International Logistics

Airfreight: 398,175 Headquarters: China

16 Dachser SE

Airfreight: 365,000 Headquarters: Germany

17 Geodis

Airfreight: 346,667 Headquarters: France

18 Crane Worldwide Logistics

Airfreight: 337,300 Headquarters: United States

19 Yusen Logistics

Airfreight: 326,000 Headquarters: Japan

20 C.H. Robinson Worldwide

Airfreight: 300,000 Headquarters: United States

21 NNR Global Logistics

Airfreight: 288.837 Headquarters: Japan

22 Pilot Freight Services

Airfreight: 280.000 Headquarters: United States

23 FedEx Logistics

Airfreight: 265,600 Headquarters: United States

24 Dimerco Express Group

Airfreight: 251.967 Headquarters: Taiwan

25 EFL

Airfreight: 205,203 Headquarters: Sri Lanka

26 Logwin AG

Airfreight: 182,000 Headquarters: Luxembourg

27 Cargo-Partner

Airfreight: 181,050 Headquarters: Austria

28 Maersk Logistics (Americas)

Airfreight: 173,648 Headquarters: Copenhagen

29 Trinity Logistics USA

Airfreight: 164,000 Headquarters: United States 30 Omni Logistics

Airfreight: 149.978 Headquarters: United States

31 Hitachi Transport System

Airfreight: 148.000 Headquarters: Japan

32 LX Pantos

Airfreight: 142.000 Headquarters: South Korea

33 Seko Logistics

Airfreight: 130.000 Headquarters: United States

34 Worldwide Logistics Group

Airfreight: 129.732 Headquarters: China

35 Toll Group

Airfreight: 117,400 Headquarters: Australia

36 Mainfreight Ltd.

Airfreight: 114,736 Headquarters: New Zealand

37 Scan Global Logistics A/S

Airfreight: 101,000 Headquarters: Denmark

38 Beijing Harmony Shipping & Forwarding Agent

> Airfreight: 100.000 Headquarters: China

39 AIT Worldwide Logistics

Airfreight: 97.628 Headquarters: United States

40 BDP International

Airfreight: 76.000 Headquarters: United States

41 CLASQUIN

Airfreight: 71.257 Headquarters: France

**42 XPO Logistics** 

Airfreight: 70.200 Headquarters: United States

43 Savino Del Bene

Airfreight: 64.800 Headquarters: Italy

44 OIA Global

Airfreight: 59.000 Headquarters: United States

45 Nissin Corp.

Airfreight: 55,000 Headquarters: Japan

46 APL Logistics

Airfreight: 54,000 Headquarters: Singapore



# Top Ocean Freight Forwarders

1 Kuehne + Nagel

TEUs 4.613.000 Headquarters: Switzerland

2 Sinotrans Ltd.

TEUs 3.750.000 Headquarters: China

3 DHL Supply Chain & **Global Forwarding** 

TEUs 3,142,000 Headquarters: Germany

4 DSV A/S

TEUs 2,900,000 Headquarters: Denmark

5 DB Schenker

TEUs 2.215.000 Headquarters: Germany

6 LX Pantos

TEUs 1,658,000 Headquarters: South Korea

7 C.H. Robinson Worldwide

TEUs 1.500.000 Headquarters: United States

8 Ceva Logistics

TEUs 1.269.000 Headquarters: France

9 Kerry Logistics

TEUs 1.229.298 Headquarters: Hong Kong

10 Expeditors International of Washington

> TEUs 1.047.725 Headquarters: United States

11 CTS International Logistics

TEUs 1.021.007 Headquarters: China

12 Hellmann Worldwide Logistics

TEUs 905.100 Headquarters: Germany

13 Geodis

TEUs 900.866 Headquarters: France

14 Fr. Meyer's Sohn

TEUs 850.000 Headquarters: Germany

15 Worldwide Logistics Group

TEUs 840.060 Headquarters: China

16 Bollore Logistics

TEUs 826,000 Headquarters: France

17 OOCL Logistics

TEUs 750,000 Headquarters: Hong Kong

18 Nippon Express

TEUs 747,624 Headquarters: Japan

19 Yusen Logistics

TEUs **723,000** Headquarters: Japan

20 Logwin AG

TEUs 715,000 Headquarters: Luxembourg 21 AllCargo Logistics

TEUs 684.000 Headquarters: India

22 Kintetsu World Express (North America)

> TEUs 640,063 Headquarters: Japan

23 UPS Supply Chain Solutions

TEUs 620,000 Headquarters: United States

24 Savino Del Bene

TEUs 602,500 Headquarters: Italy

25 Cargo Services Far East

TEUs 600.000 Headquarters: Hong Kong

26 Dachser SE

TEUs 530,000 Headquarters: Germany

27 Toll Group

TEUs 523,300 Headquarters: Australia

28 Honour Lane Shipping

TEUs 507.886 Headquarters: Hong Kong

29 Hitachi Transport System

TEUs 441.000 Headquarters: Japan

30 Asia Shipping Transportes Internacionais

> TEUs 421.965 Headquarters: Brazil

31 Long Sail International Logistics

> TEUs 360,000 Headquarters: China

32 Mainfreight Ltd.

TEUs 347,638 Headquarters: New Zealand

33 Seko Logistics

TEUs 340,000 Headquarters: United States

34 Alonso Forwarding

TEUs 306,090 Headquarters: Spain

**35 CLASQUIN** 

TEUs 272.228 Headquarters: France

36 EFL

TEUs 270,553 Headquarters: Sri Lanka

37 AWOT Global Logistics Group

TEUs 250.310 Headquarters: China

38 Scan Global Logistics A/S

TEUs 245.000 Headquarters: Denmark

39 Dimerco Express Group

TEUs 239.112 Headquarters: Taiwan

40 Nissin Corp.

TEUs 205.000 Headquarters: Japan

41 A. Hartrodt

TEUs 180.000 Headquarters: Germany

42 NNR Global Logistics

TEUs 169.687 Headquarters: Japan

43 Gebrüder Weiss

TEUs 141.000 Headquarters: Austria

44 TVS Supply Chain Solutions

TEUs 140.000 Headquarters: India

45 Maersk Logistics (Americas)

TEUs 133,452 Headquarters: Copenhagen

46 Matson

TEUs 102,454 Headquarters: United States

47 AIT Worldwide Logistics

TEUs 97,869 Headquarters: United States

48 MODE Global

TEUs **76,000** Headquarters: United States

49 ITG Transportation Services

TEUs 70,000 Headquarters: United States

